# INTERNATIONAL JOURNAL OF RESEARCH IN COMMERCE & MANAGEMENT



A Monthly Double-Blind Peer Reviewed Refereed Open Access International e-Journal - Included in the International Serial Directories Indexed & Listed at:

Ulrich's Periodicals Directory ©, ProQuest, U.S.A., The American Economic Association's electronic bibliography, EconLit, U.S.A., EBSCO Publishing, U.S.A., Index Copernicus Publishers Panel, Poland, Open J-Gage, India [link of the same is duly available at inflibinet of University Grants Commission (U.G.C.)] as well as in Cabell's Directories of Publishing Opportunities, U.S.A.

Circulated all over the world & Google has verified that scholars of more than Hundred & Thirty Two countries/territories are visiting our journal on regular basis. Ground Floor, Building No. 1041-C-1, Devi Bhawan Bazar, JAGADHRI – 135 003, Yamunanagar, Haryana, INDIA

www.ijrcm.org.in

ii

# **CONTENTS**

Sr. No.	TITLE & NAME OF THE AUTHOR (S)	Page No.			
1.	INNOVATION AS A SECRET FOR ORGANIZATIONAL SUCCESS: A LITERATURE REVIEW BASED ON INNOVATION IN ORGANIZATIONAL ENVIRONMENT	1			
	IMALI N. FERNANDO & T. C. WIJESINGHE	5			
2.	THE IMPACT OF SMALL BUSINESS MANAGEMENT ON PRODUCT QUALITY, PRODUCT FEATURES AND PRODUCT POSITIONING IN IBADAN METROPOLITAN, OYO STATE, NIGERIA DR. HALIRU BALA				
3.	OWNERSHIP MIX AND FIRM'S RISK TAKING BEHAVIOR: EVIDENCE FROM PAKISTANI CAPITAL MARKET	10			
4.	SHAHAB-UD-DIN, DR. UMARA NOREEN & GIRMA TILAHUN THE IMPACT OF STUDENTS' DIVERSITY ON GROUP WORK IN BAHIR DAR UNIVERSITY AND GONDER UNIVERSITY	15			
5.	GIRMA TILAHUN A STUDY ON MOTIVES AND AWARENESS LEVELS OF STOCK MARKET INVESTORS – A CASE STUDY WITH REFERENCE TO ANANTAPUR	22			
-	DISTRICT IN A.P. DR. P.BASAIAH & K. TEJA PRIYANKA YADAV				
6.	SERVICE QUALITY AND PATIENT'S SATISFACTION TOWARDS PRIVATE HEALTH CARE INDUSTRIES IN INDIA	31			
7.	DR. A. P SINGH & SATENDRA THAKUR IPO'S PERFORMANCE AND ITS RELATIONSHIP WITH QIB SUBSCRIPTIONS AND GRADE	35			
8.	DR. R DURAIPANDIAN & SURESH A.S ECONOMICS OF FISHERMEN IN AKOLA DISTRICT	39			
-	DR. ANILKUMAR RATHOD				
9.	CUSTOMER RELATIONSHIP MANAGEMENT IN INSURANCE SECTOR - A STUDY OF PERCEPTIONS OF CUSTOMERS AND EMPLOYEES IN VISAKHAPATNAM CITY DR. MVS.SRINIVASA RAO	41			
<b>10</b> .	AN INNOVATIVE CRITICAL APPROACH TOWARDS ETHICAL BRANDING AND CORPORATE REPUTATION IN BUSINESS WORLD DR. SURENDRA KUMAR & ARUSHI BHASIN	45			
11.	IMPACT OF AGGRESSIVE WORKING CAPITAL MANAGEMENT POLICY ON FIRMS' PROFITABILITY A. PALANI & DR. A. PEER MOHIDEEN	49			
<b>12</b> .	ORGANISATIONAL SUPPORT FOR CAREER DEVELOPMENT OF EMPLOYEES – A STUDY ON BBK LEATHERS PRIVATE LTD. A. SEEMA & DR. S. SUJATHA	54			
13.	PERCEPTION AND CONSUMER BEHAVIOUR TOWARDS PRIVATE LABELS AT RETAIL OUTLET IN CHENNAI CITY – AN EMPIRICAL VIEW V. VARATHARAJ, S. VASANTHA & DR. R.SANTHI	60			
14.	THE EFFECTIVENESS OF HUMAN RESOURCE MANAGEMENT PRACTICIES ON HOTEL PERFORMANCE	64			
15.	DR. HAITHAM M. A. NAKHLEH., NISHA V. PATEL & DR. UMESH R. DANGARWALA ROLE OF RISK AND RETURN IN INVESTMENT DECISIONS AMONG AUTOMOBILE AND BANK STOCKS AND PORTFOLIO SELECTION S.PRAVEENA & DR. K. MAHENDRAN	70			
<b>16</b> .	STAKEHOLDERS' ROLE IN SUSTAINABLE TOURISM DEVELOPMENT: A CASE STUDY OF NORTH EAST AND LADAKH VIVEK SHARMA & JEET DOGRA	76			
17.	STRESS MANAGEMENT FACTORS AND ITS INTERRELATIONSHIP WITH JOB SATISFACTION ANIL KUMAR & NEELAM RATHEE	80			
18.	LEADERSHIP DEVELOPMENT FOR EXCELLENCE: A REVIEW SHRADDHA KULKARNI	86			
19.	IMPACT OF TRAINING AND DEVELOPMENT IN PRODUCTIVITY MANAGEMENT- A STUDY VENUKUMAR G	90			
<b>20</b> .	DEMAND ESTIMATION UNDER PUSH MARKETING STRATEGY: TOOL TO MITIGATE BULLWHIP EFFECT SACHIN GUPTA	93			
<b>21</b> .	THE IMPACT OF WORKING CAPITAL MANAGEMENT ON PROFITABILITY AND LIQUIDITY REKHA RAHEJA, RAJESH BHARDWAJ & PRIYANKA	99			
<b>22</b> .	MANAGING EMPLOYEE RETENTION AND TURNOVER IN THE RETAIL SECTOR	103			
23.	RASHMI KODIKAL, DR. P PAKKEERAPPA & NIDA AHMED A STUDY ON AWARENESS OF ADVERTISING – WITH SPECIAL REFERENCE TO STUDENTS OF ARTS AND SCIENCE COLLEGES AFFILIATED TO MANONMANIAM SUNDARANAR UNIVERSITY, TIRUNELVELI	108			
24.	S. JEYARADHA, DR. K. KAMALAKANNAN & V. SANGEETHA PERFORMANCE MANAGEMENT AS EFFECTIVE TOOL FOR SUSTAINABLE COMPETITIVENESS IN THE AIRPORT AUTHORITY OF INDIA	111			
25.	DR. KAMESHWAR PANDIT & PREETI RAINA SALES: A LUCRATIVE BASKET FOR CONSUMERS AND SHOPKEEPERS	117			
-	PREETI SODHI & PRATIBHA THAPA				
<b>26</b> .	CONSUMER PERCEPTION OF BRANDED PETROL IN NAVI MUMBAI DR. ELIZABETH MATHEWS & SANGEETA TANAJI KAMBLE	123			
<b>27</b> .	STRESS MANAGEMENT- A COMPARATIVE STUDY OF SELECTED PUBLIC & PRIVATE SECTOR ORGANIZATION IN CHHATTISGARH RUCHI SINHA	126			
<b>28</b> .	QUALITY OF WORK LIFE AMONG LIBRARY PROFESSIONALS IN HARYANA STATE SOMVIR & SUDHA KAUSHIK	131			
29.	SUMVIR & SUDHA RAUSHIK STUDY ON THE ENVIRONMENTAL CONCERNS ON CONSUMERS PURCHASING PATTERNS IN KOLKATA CITY HINDOL ROY	135			
30.	INVESTORS ATTITUDE TOWARDS INVESTMENT OPTION IN NELLORE REGION V. G. MURUGAN	139			
	REQUEST FOR FEEDBACK	144			

iii

### CHIEF PATRON

PROF. K. K. AGGARWAL

Chancellor, Lingaya's University, Delhi Founder Vice-Chancellor, Guru Gobind Singh Indraprastha University, Delhi Ex. Pro Vice-Chancellor, Guru Jambheshwar University, Hisar

### <u>PATRON</u>

SH. RAM BHAJAN AGGARWAL Ex. State Minister for Home & Tourism, Government of Haryana Vice-President, Dadri Education Society, Charkhi Dadri President, Chinar Syntex Ltd. (Textile Mills), Bhiwani

## CO-ORDINATOR

DR. SAMBHAV GARG Faculty, M. M. Institute of Management, Maharishi Markandeshwar University, Mullana, Ambala, Haryana

### <u>ADVISORS</u>

DR. PRIYA RANJAN TRIVEDI Chancellor, The Global Open University, Nagaland PROF. M. S. SENAM RAJU Director A. C. D., School of Management Studies, I.G.N.O.U., New Delhi PROF. M. N. SHARMA Chairman, M.B.A., Haryana College of Technology & Management, Kaithal PROF. S. L. MAHANDRU Principal (Retd.), Maharaja Agrasen College, Jagadhri

### EDITOR

PROF. R. K. SHARMA Professor, Bharti Vidyapeeth University Institute of Management & Research, New Delhi

### <u>CO-EDITOR</u>

DR. BHAVET Faculty, M. M. Institute of Management, Maharishi Markandeshwar University, Mullana, Ambala, Haryana

## EDITORIAL ADVISORY BOARD

DR. RAJESH MODI Faculty, Yanbu Industrial College, Kingdom of Saudi Arabia PROF. SANJIV MITTAL University School of Management Studies, Guru Gobind Singh I. P. University, Delhi PROF. ROSHAN LAL Head & Convener Ph. D. Programme, M. M. Institute of Management, M. M. University, Mullana PROF. ANIL K. SAINI Chairperson (CRC), Guru Gobind Singh I. P. University, Delhi DR. SAMBHAVNA Faculty, I.I.T.M., Delhi

INTERNATIONAL JOURNAL OF RESEARCH IN COMMERCE & MANAGEMENT

A Monthly Double-Blind Peer Reviewed Refereed Open Access International e-Journal - Included in the International Serial Directories WWW.ijrcm.org.in

#### **DR. MOHENDER KUMAR GUPTA**

Associate Professor, P. J. L. N. Government College, Faridabad

#### **DR. SHIVAKUMAR DEENE**

Asst. Professor, Dept. of Commerce, School of Business Studies, Central University of Karnataka, Gulbarga

MOHITA

Faculty, Yamuna Institute of Engineering & Technology, Village Gadholi, P. O. Gadhola, Yamunanagar

### ASSOCIATE EDITORS

PROF. NAWAB ALI KHAN Department of Commerce, Aligarh Muslim University, Aligarh, U.P. PROF. ABHAY BANSAL Head, Department of Information Technology, Amity School of Engineering & Technology, Amity University, Noida PROF. V. SELVAM SSL, VIT University, Vellore DR. N. SUNDARAM Associate Professor, VIT University, Vellore DR. PARDEEP AHLAWAT Reader, Institute of Management Studies & Research, Maharshi Dayanand University, Rohtak S. TABASSUM SULTANA Associate Professor, Department of Business Management, Matrusri Institute of P.G. Studies, Hyderabad

## TECHNICAL ADVISOR

AMITA Faculty, Government M. S., Mohali MOHITA Faculty, Yamuna Institute of Engineering & Technology, Village Gadholi, P. O. Gadhola, Yamunanagar

### FINANCIAL ADVISORS

DICKIN GOYAL Advocate & Tax Adviser, Panchkula NEENA Investment Consultant, Chambaghat, Solan, Himachal Pradesh

### LEGAL ADVISORS

JITENDER S. CHAHAL Advocate, Punjab & Haryana High Court, Chandigarh U.T. CHANDER BHUSHAN SHARMA Advocate & Consultant, District Courts, Yamunanagar at Jagadhri



<u>SUPERINTENDENT</u> SURENDER KUMAR POONIA

DATED:

## CALL FOR MANUSCRIPTS

We invite unpublished novel, original, empirical and high quality research work pertaining to recent developments & practices in the area of Computer, Business, Finance, Marketing, Human Resource Management, General Management, Banking, Insurance, Corporate Governance and emerging paradigms in allied subjects like Accounting Education; Accounting Information Systems; Accounting Theory & Practice; Auditing; Behavioral Accounting; Behavioral Economics; Corporate Finance; Cost Accounting; Econometrics; Economic Development; Economic History; Financial Institutions & Markets; Financial Services; Fiscal Policy; Government & Non Profit Accounting; Industrial Organization; International Economics & Trade; International Finance; Macro Economics; Micro Economics; Monetary Policy; Portfolio & Security Analysis; Public Policy Economics; Real Estate; Regional Economics; Tax Accounting; Advertising & Promotion Management; Business Education; Management Information Systems (MIS); Business Law, Public Responsibility & Ethics; Communication; Direct Marketing; E-Commerce; Global Business; Health Care Administration; Labor Relations & Human Resource Management; Marketing Research; Marketing Theory & Applications; Non-Profit Organizations; Office Administration/Management; Operations Research/Statistics; Organizational Behavior & Theory; Organizational Development; Production/Operations; Public Administration; Purchasing/Materials Management; Retailing; Sales/Selling; Services; Small Business Entrepreneurship; Strategic Management Policy; Technology/Innovation; Tourism, Hospitality & Leisure; Transportation/Physical Distribution; Algorithms; Artificial Intelligence; Compilers & Translation; Computer Aided Design (CAD); Computer Aided Manufacturing; Computer Graphics; Computer Organization & Architecture; Database Structures & Systems; Digital Logic; Discrete Structures; Internet; Management Information Systems; Modeling & Simulation; Multimedia; Neural Systems/Neural Networks; Numerical Analysis/Scientific Computing; Object Oriented Programming; Operating Systems; Programming Languages; Robotics; Symbolic & Formal Logic and Web Design. The above mentioned tracks are only indicative, and not exhaustive.

Anybody can submit the soft copy of his/her manuscript **anytime** in M.S. Word format after preparing the same as per our submission guidelines duly available on our website under the heading guidelines for submission, at the email addresses: <u>infoijrcm@gmail.com</u> or <u>info@ijrcm.org.in</u>.

## **GUIDELINES FOR SUBMISSION OF MANUSCRIPT**

#### 1. COVERING LETTER FOR SUBMISSION:

### THE EDITOR

Subject: SUBMISSION OF MANUSCRIPT IN THE AREA OF

(e.g. Finance/Marketing/HRM/General Management/Economics/Psychology/Law/Computer/IT/Engineering/Mathematics/other, please specify)

#### DEAR SIR/MADAM

Please find my submission of manuscript entitled '\_\_\_\_\_\_' for possible publication in your journals.

I hereby affirm that the contents of this manuscript are original. Furthermore, it has neither been published elsewhere in any language fully or partly, nor is it under review for publication elsewhere.

I affirm that all the author (s) have seen and agreed to the submitted version of the manuscript and their inclusion of name (s) as co-author (s).

Also, if my/our manuscript is accepted, I/We agree to comply with the formalities as given on the website of the journal & you are free to publish our contribution in any of your journals.

#### NAME OF CORRESPONDING AUTHOR:

Designation: Affiliation with full address, contact numbers & Pin Code: Residential address with Pin Code: Mobile Number (s): Landline Number (s): E-mail Address: Alternate E-mail Address:

#### NOTES:

- a) The whole manuscript is required to be in **ONE MS WORD FILE** only (pdf. version is liable to be rejected without any consideration), which will start from the covering letter, inside the manuscript.
- b) The sender is required to mention the following in the SUBJECT COLUMN of the mail: New Manuscript for Review in the area of (Finance/Marketing/HRM/General Management/Economics/Psychology/Law/Computer/IT/ Engineering/Mathematics/other, please specify)
- c) There is no need to give any text in the body of mail, except the cases where the author wishes to give any specific message w.r.t. to the manuscript.
- d) The total size of the file containing the manuscript is required to be below 500 KB.
- e) Abstract alone will not be considered for review, and the author is required to submit the complete manuscript in the first instance.
- f) The journal gives acknowledgement w.r.t. the receipt of every email and in case of non-receipt of acknowledgment from the journal, w.r.t. the submission of manuscript, within two days of submission, the corresponding author is required to demand for the same by sending separate mail to the journal.
- 2. MANUSCRIPT TITLE: The title of the paper should be in a 12 point Calibri Font. It should be bold typed, centered and fully capitalised.
- 3. AUTHOR NAME (S) & AFFILIATIONS: The author (s) full name, designation, affiliation (s), address, mobile/landline numbers, and email/alternate email address should be in italic & 11-point Calibri Font. It must be centered underneath the title.
- 4. **ABSTRACT**: Abstract should be in fully italicized text, not exceeding 250 words. The abstract must be informative and explain the background, aims, methods, results & conclusion in a single para. Abbreviations must be mentioned in full.

### INTERNATIONAL JOURNAL OF RESEARCH IN COMMERCE & MANAGEMENT

A Monthly Double-Blind Peer Reviewed Refereed Open Access International e-Journal - Included in the International Serial Directories

#### www.ijrcm.org.in

#### VOLUME NO. 3 (2012), ISSUE NO. 3 (MARCH)

- KEYWORDS: Abstract must be followed by a list of keywords, subject to the maximum of five. These should be arranged in alphabetic order separated by commas and full stops at the end.
- 6. MANUSCRIPT: Manuscript must be in <u>BRITISH ENGLISH</u> prepared on a standard A4 size <u>PORTRAIT SETTING PAPER</u>. It must be prepared on a single space and single column with 1" margin set for top, bottom, left and right. It should be typed in 8 point Calibri Font with page numbers at the bottom and centre of every page. It should be free from grammatical, spelling and punctuation errors and must be thoroughly edited.
- 7. HEADINGS: All the headings should be in a 10 point Calibri Font. These must be bold-faced, aligned left and fully capitalised. Leave a blank line before each heading.
- 8. **SUB-HEADINGS**: All the sub-headings should be in a 8 point Calibri Font. These must be bold-faced, aligned left and fully capitalised.
- 9. MAIN TEXT: The main text should follow the following sequence:

INTRODUCTION **REVIEW OF LITERATURE NEED/IMPORTANCE OF THE STUDY** STATEMENT OF THE PROBLEM **HYPOTHESES RESEARCH METHODOLOG RESULTS & DISCUSSION** CONCLUSIONS SCOPE FOR FURTHER RESEARCH REFERENCES APPENDIX/ANNEXURE It should be in a 8 point Calibri Font, single spaced and justified. The manuscript should preferably not exceed 5000 WORDS. FIGURES & TABLES: These should be simple, centered, separately numbered & self explained, and titles must be above the table/figure. Sources of data should be mentioned below the table/figure. It should be ensured that the tables/figures are referred to from the main text. EQUATIONS: These should be consecutively numbered in parentheses, horizontally centered with equation number placed at the right. ENCES: The list of all references should be alphabetically arranged. The author (s) should mention only the actually utilised references in the preparation of manuscript and they are supposed to follow Harvard Style of Referencing. The author (s) are supposed to follow the references as per the following: All works cited in the text (including sources for tables and figures) should be listed alphabetically. Use (ed.) for one editor, and (ed.s) for multiple editors

- When listing two or more works by one author, use --- (20xx), such as after Kohl (1997), use --- (2001), etc, in chronologically ascending order.
- Indicate (opening and closing) page numbers for articles in journals and for chapters in books.
- The title of books and journals should be in italics. Double quotation marks are used for titles of journal articles, book chapters, dissertations, reports, working papers, unpublished material, etc.
- For titles in a language other than English, provide an English translation in parentheses.
- The location of endnotes within the text should be indicated by superscript numbers.

#### PLEASE USE THE FOLLOWING FOR STYLE AND PUNCTUATION IN REFERENCES:

#### BOOKS

10.

11.

12

- Bowersox, Donald J., Closs, David J., (1996), "Logistical Management." Tata McGraw, Hill, New Delhi.
- Hunker, H.L. and A.J. Wright (1963), "Factors of Industrial Location in Ohio" Ohio State University, Nigeria.

#### CONTRIBUTIONS TO BOOKS

 Sharma T., Kwatra, G. (2008) Effectiveness of Social Advertising: A Study of Selected Campaigns, Corporate Social Responsibility, Edited by David Crowther & Nicholas Capaldi, Ashgate Research Companion to Corporate Social Responsibility, Chapter 15, pp 287-303.

#### JOURNAL AND OTHER ARTICLES

 Schemenner, R.W., Huber, J.C. and Cook, R.L. (1987), "Geographic Differences and the Location of New Manufacturing Facilities," Journal of Urban Economics, Vol. 21, No. 1, pp. 83-104.

#### CONFERENCE PAPERS

 Garg, Sambhav (2011): "Business Ethics" Paper presented at the Annual International Conference for the All India Management Association, New Delhi, India, 19–22 June.

#### UNPUBLISHED DISSERTATIONS AND THESES

Kumar S. (2011): "Customer Value: A Comparative Study of Rural and Urban Customers," Thesis, Kurukshetra University, Kurukshetra.

#### ONLINE RESOURCES

Always indicate the date that the source was accessed, as online resources are frequently updated or removed.

#### WEBSITE

Garg, Bhavet (2011): Towards a New Natural Gas Policy, Political Weekly, Viewed on January 01, 2012 http://epw.in/user/viewabstract.jsp

A Monthly Double-Blind Peer Reviewed Refereed Open Access International e-Journal - Included in the International Serial Directories

#### www.ijrcm.org.in

#### IPO'S PERFORMANCE AND ITS RELATIONSHIP WITH QIB SUBSCRIPTIONS AND GRADE

#### DR. R DURAIPANDIAN **PROFESSOR & HEAD** DEPARTMENT OF MBA PES SCHOOL OF ENGINEERING BANGALORE

### SURESH A.S ASST. PROFESSOR DEPARTMENT OF MBA PES SCHOOL OF ENGINEERING BANGALORE

#### ABSTRACT

An initial public offering (IPO), referred to simply as an "offering" or "flotation", is when a company (called the issuer) issues common stock or shares to the public for the first time. They are often issued by smaller, younger companies seeking capital to expand, but can also be done by large privately-owned companies looking to become publicly traded. An IPO can be a risky investment. For the individual investor it is tough to predict what the stock or shares will do on its initial day of trading and in the near future since there is often little historical data with which to analyze the company. Also, most IPOs are of companies going through a transitory growth period, and they are therefore subject to additional uncertainty regarding their future value. QIB or Qualified Institutional Buyers have the time and resources to carefully evaluate the offer and then decide whether or not to subscribe to an issue. Retail Investors, on the other hand, try to make decisions on hearsay. This study aims to find if there is any correlation between the QIB subscription and the returns from these IPO.

#### **KEYWORDS**

IPO, QIB subscription, Retail investors.

#### INTRODUCTION

ssuing equity shares for the first time is a very complex process. The company coming up with an IPO incurs heavy expenditure. Many companies offer the shares at below the market value to ensure good subscriptions and thus make the issue a success. Recently, the retail investor's interest in IPOs has increased manifold, especially after the Coal India Ltd IPO. Investors who were allotted shares got up to 40% returns on the first day itself. In case of Gravita India IPO, successful applicants doubled their money in a single day. So, there is a perception among the investors that investing in IPO is a very safe and lucrative option.

QIB or Qualified Institutional Buyers have the time and resources to carefully evaluate the offer and then decide whether or not to subscribe to an issue. Retail Investors, on the other hand, try to make decisions on hearsay. This study aims to find if there is any correlation between the QIB subscription and the returns from these IPO. Since, QIB carries out only fundamental analysis, the listing gains have not been considered, since listing gains depends on other factors as well, like size of the issue, market sentiment etc. This study explores the actual performance of IPOs in the long run. It explains the various aspects of an IPO. It tries to evaluate the factors that affect the performance of an IPO. The study aims to help the retail investors to make sound investment decisions without utilizing much of their time.

Though IPOs generate huge excitement in the market and many investors put their money in it, very few IPOs give positive returns. Most of the investors don't know how an IPO works. There are very few tools to evaluate an IPO.

It is mandatory for all IPO to be graded by a recognized Credit Rating Agency. The Credit Rating Agency assigns a grade based on the company fundamentals, ranging from 1(lowest) to 5(highest). The study finds that there is a moderate positive correlation between the IPO grade and its returns.

SI. No	NAME OF THE ISSUE	Last Traded Price	Issue Price	Gain in Rs.	Gain in %
1	C. Mahendra Exports Limited	212.05	110	102.05	92.77
2	Moil Limited	401.5	375	26.5	7.07
3	Power Grid Corporation Of India Limited	99	90	9	10.00
4	Gravita India Limited	275.5	125	150.5	120.40
5	Coal India Limited	325.1	245	80.1	32.69
6	Career Point Info Systems Limited	334.15	310	24.15	7.79
7	Gujarat Pipavav Port Limited	61	46	15	32.61
8	Prakash Steel Age Limited	123.85	110	13.85	12.59
9	Engineers India Limited	293	290	3	1.03
10	Standard Chartered Plc	116.65	104	12.65	12.16
11	Mandhana Industries Limited	259.2	130	129.2	99.38
12	Talwalkars Better Value Fitness Limited	195.3	128	67.3	52.58
13	Persistent Systems Limited	407	310	97	31.29
14	United Bank Of India	101.35	66	35.35	53.56
15	Arss Infrastructure Projects Limited	602.2	450	152.2	33.82
16	Thangamayil Jewellery Limited	164	75	89	118.67
17	Jubilant Food Works Limited	535.3	145	390.3	269.17
	Total Returns				987.58

There is a perception among investors that they can multiply their wealth by investing in IPOs. But when the performance of the issues that came out in 2010 was studied, it was found that only 17 of 56 IPOs gave positive gains. The rest 39 IPOs were in the red. Thus the above table shows that not all the IPOs yield positive returns.

INTERNATIONAL JOURNAL OF RESEARCH IN COMMERCE & MANAGEMENT 35 A Monthly Double-Blind Peer Reviewed Refereed Open Access International e-Journal - Included in the International Serial Directories www.ijrcm.org.in

36

	TABLE 2: THE LIST OF IPOS THAT GAVE NEGATIVE RETURNS AS ON 4TH MARCH 2011							
SI. No	NAME OF THE ISSUE	Last Traded Price	Issue Price	Gain in Rs.	Gain in %			
1	Punjab & Sind Bank	104.75	120	-15.25	-12.71			
2	Ravi Kumar Distilleries Limited	31.75	64	-32.25	-50.39			
3	R.P.P. Infra Projects Limited	66.75	75	-8.25	-11.00			
4	Gyscoal Alloys Limited	16.8	71	-54.2	-76.34			
5	Prestige Estates Projects Limited	117	183	-66	-36.07			
6	Bs Transcomm Limited	90.2	248	-157.8	-63.63			
7	Commercial Engineers & Body Builders Co Limited	31.5	127	-95.5	-75.20			
8	Bedmutha Industries Ltd	100.7	102	-1.3	-1.27			
9	Ashoka Buildcon Limited	245	324	-79	-24.38			
10	Tecpro Systems Limited	283.4	355	-71.6	-20.17			
11	Cantabil Retail India Limited	40.5	135	-94.5	-70.00			
12	Electrosteel Steels Limited	8.55	11	-2.45	-22.27			
13	Orient Green Power Company Limited	23.55	47	-23.45	-49.89			
14	Ramky Infrastructure Limited	291.05	450	-158.95	-35.32			
15	Microsec Financial Services Limited	39.2	118	-78.8	-66.78			
16	Eros International Media Limited	139.3	175	-35.7	-20.40			
17	Indosolar Limited	18.8	29	-10.2	-35.17			
18	Bajaj Corp Limited	475	660	-185	-28.03			
19	Sks Microfinance Limited	619.1	985	-365.9	-37.15			
20	Hindustan Media Ventures Limited	162	166	-4	-2.41			
21	Technofab Engineering Limited	154.1	240	-85.9	-35.79			
22	Aster Silicates Limited	25.7	118	-92.3	-78.22			
23	Parabolic Drugs Limited	41.55	75	-33.45	-44.60			
24	Jaypee Infratech Limited	59.65	102	-42.35	-41.52			
25	Sjvn Limited	20.3	26	-5.7	-21.92			
26	Tarapur Transformers Limited	24	75	-51	-68.00			
27	Nitesh Estates Limited	23.65	54	-30.35	-56.20			
28	Goenka Diamond & Jewels Limited	60.7	135	-74.3	-55.04			
29	Intrasoft Technologies Limited	67.85	145	-77.15	-53.21			
30	Shree Ganesh Jewellery House Limited	151	260	-109	-41.92			
31	II&Fs Transportation Networks Limited	198.25	258	-59.75	-23.16			
32	Pradip Overseas Limited	73.05	110	-36.95	-33.59			
33	Nmdc Limited	268.05	300	-31.95	-10.65			
34	Man Infraconstruction Limited	148	252	-104	-41.27			
35	Texmo Pipes & Products Ltd	34.5	90	-55.5	-61.67			
36	Hathway Cable & Datacom Limited	110.1	240	-129.9	-54.13			
37	Emmbi Polyarns Limited	13.85	45	-31.15	-69.22			
38	D B Realty Limited	117.35	468	-350.65	-74.93			
	Total Returns				- 1,603.62			

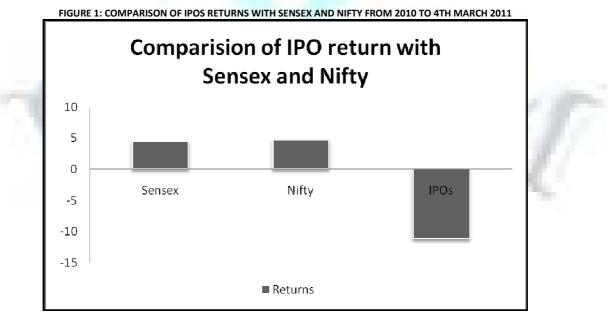
From the above two tables, it can be calculated that,

Average return from all the IPOs in 2010 = Total return / number of IPOs

<u>987.58+ (-1.603.62)</u> = - 11.20%

55

This implies that if a person had invested in all the IPOs in 2010, the value would have come down by 11.20%. Now let us compare these returns with that of Sensex and Nifty from 2010 to 4th March 2011



From the above chart, it can be observed that Sensex and Nifty gave better returns than IPO. But if one had chosen IPOs wisely, he would have got good returns.

INTERNATIONAL JOURNAL OF RESEARCH IN COMMERCE & MANAGEMENT A Monthly Double-Blind Peer Reviewed Refereed Open Access International e-Journal - Included in the International Serial Directories www.ijrcm.org.in

#### VOLUME NO. 3 (2012), ISSUE NO. 3 (MARCH)

This brings us to the next part. How do we select a good IPO? The answer is to evaluate the IPO carefully as explained earlier. But does a retail investor have the time and resource is questionable. But, we should keep in mind that there is another category of investor who has all the tools to evaluate an IPO. That category is the QIB. If QIBs are satisfied with the prospects of the issue, it will reflect in the number of times the QIB category is getting oversubscribed. The subscription details can be checked on the website of NSE.

Sector	Name of the issue	Issue price	Closing price	QIB Subscription	Gain in Rs	Gain in %
Metals	Resurgere Mines	270	86	1.34	-184	-68.15
Financial	REC	105	240	39.3	135	128.57
Capital goods	VA Tech Wabag Itd	1310	1304	36.13	-6	-0.46
FMCG	Jubilant Food works	145	535	59.38	390	268.97
Energy	GVK Power	310	275	33.59	-35	-11.29
Retail	Cantabil Retail	135	40	1.71	-95	-70.37
Technology	Career Point Info systems	310	338	45	28	9.03
Realty	DLF	525	222	1.5	-303	-57.71
Auto	Porwal Auto	75	9	0.21	-66	-88.00
Pharmaceuticals	Claris Life sciences	228	183	1.4	-45	-19.74

#### TABLE 3: CORRELATION BETWEEN QIB SUBSCRIPTION AND RETURN

From the above table, it can be calculated that,

Correlation between QIB subscription and return = 0.82326796

Now, that's a high degree positive correlation. It shows that QIBs are very good at evaluating IPOs and they are making very good profits out of it.

There is another set of institutions that evaluates the fundamentals of the company before the company can go ahead of the issue. It is the credit rating agencies.

#### WHAT IS 'IPO GRADING'?

IPO grading is the grade assigned by a Credit Rating Agency registered with SEBI, to the initial public offering (IPO) of equity shares or any other security which may be converted into or exchanged with equity shares at a later date. The grade represents a relative assessment of the fundamentals of that issue in relation to the other listed equity securities in India. Such grading is generally assigned on a five-point point scale with a higher score indicating stronger fundamentals and vice versa as below.

IPO grade 1: Poor fundamentals

IPO grade 2: Below-average fundamentals

IPO grade **3**: Average fundamentals

IPO grade 4: Above-average fundamentals

IPO grade 5: Strong fundamentals

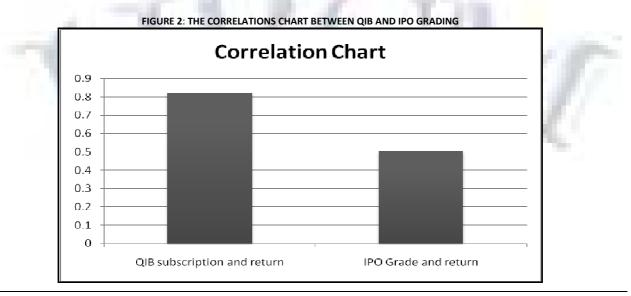
If the CRAs are accurate in giving out grades, then it follows naturally that the correlation between IPO grade and its returns must be 1. But this is not the case. It is because the economic environment keeps changing and this affects the returns from securities. Let's calculate what the actual correlation is. The data required is presented in the table below:

#### TABLE 4: CORRELATION BETWEEN IPO GRADE AND RETURN

Sector	Name of the issue	IPO Grade	Issue price	Closing price	Gain in Rs	Gain in %
Metals	Resurgere Mines	1	270	86	-184	-68.15
Financial	REC	3	105	240	135	128.57
Capital goods	VA Tech Wabag Itd	4	1310	1304	-6	-0.46
FMCG	Jubilant Food works	3	145	535	390	268.97
Energy	GVK Power	3	310	275	-35	-11.29
Retail	Cantabil Retail	2	135	40	-95	-70.37
Technology	Career Point Info systems	3	310	338	28	9.03
Realty	DLF	2	525	222	-303	-57.71
Auto	Porwal Auto	1	75	9	-66	-88.00
Pharmaceuticals	Claris Life sciences	3	228	183	-45	-19.74

From the above table, it can be calculated that,

Correlation between IPO Grade and return = 0.503499779.



INTERNATIONAL JOURNAL OF RESEARCH IN COMMERCE & MANAGEMENT

A Monthly Double-Blind Peer Reviewed Refereed Open Access International e-Journal - Included in the International Serial Directories

#### VOLUME NO. 3 (2012), ISSUE NO. 3 (MARCH)

It can be said that CRAs are right in giving a disclaimer that the IPO grade is not a recommendation to invest or not to invest in IPO. From the two correlations, it can be derived that the returns from an IPO vary more closely with QIB subscriptions.

#### CONCLUSION

The performance of an IPO depends on many factors. The most important of these include operational efficiency, future growth prospects of the company and efficient use of funds. Coming out with an IPO is a complex process and it involves a number of parties who work in a coordinated manner to make it a success. It's a general practice to under price an IPO so that it garners enough subscriptions. This makes an investor to think that it's an attractive investment option.

The study analyzed the returns from IPOs that came out in 2010. It showed that a majority of IPOs gave negative returns. Investors who had put their money in these IPOs would be regretting their decision to do so. This study intended to find out simple and yet effective ways to evaluate IPOs. After a thorough analysis of the IPO process, it was found that there are two major indicators that may help an investor to choose the right IPOs. The first indicator is the QIB subscription (Qualified Institutional Buyers). This data is available to all on NSE website and it is updated every day when the offer is open. Investors should choose only those IPO which are getting heavily subscribed by QIB. The second indicator is the IPO grade. This is available in the IPO prospectus. Investors must avoid those IPOs which have received a low grade.

The study compared the returns from IPOs in 2010 with that of Sensex and Nifty. It found that, despite being a risky bet, IPOs gave lesser returns compared to Sensex and Nifty.

#### SUGGESTIONS AND RECOMMENDATIONS

- 1. Caution should be exercised while investing in an IPO. Choosing IPOs based on rumors and hearsay must be avoided.
- 2. Since the economy is in a recovery stage, there is no dearth of IPOs in the market. Therefore, an investor has to be choosy while investing in IPOs.
- 3. Investing in a selected few IPOs gives better returns compared to investing in all IPOs. All IPOs which come out in the market are not worth your money. It is better to avoid an IPO if one is not sure about its potential.
- 4. An investor should keep an eye on QIB subscriptions and choose only those IPOs which are getting heavily subscribed. This will minimize the chances of making a loss to a great extent.
- 5. An Investor must altogether avoid those IPOs which have been assigned a low grade. By choosing highly graded IPOs, an investor can minimize the chances of making losses.

#### REFERENCES

Beatty, P.R., and Ritter, J.R. (1986). Investment banking, reputation, and the underpricing of initial public offerings. Journal of Financial Economics, 15, 213-232. Chemmanur, T.J. (1993). The pricing of initial public offerings: A dynamic model with information production. Journal of Finance, 48, 285-304.

Chemmanur, T.J. (1999). A theory of the going public decision. Review of Financial Studies, 12, 249-279.

Chemmanur, T.J., and Paeglis, I. (2005). Management quality, certification, and initial public offerings. Journal of Financial Economics, 76, 331-368.

Daniel, K., Hirshleifer, D., and Subrahmanyam, A. (1998). Investor psychology and stock market under- and over- reactions. Journal of Finance, 53, 1839-1886. Gopalan, R., Nanda, V., and Seru, A. (2005). Reputation and Spillovers: Evidence from Indian business groups. Working paper, accessed at http://ssrn.com/abstract=677122

Howton. S. (2006). The effect of governance characteristics on the state of the firm after an initial public offering. The Finance Review, 41, 419-433. Jain, B., and Kini, O. (1999). The life cycle of initial public offerings. Journal of Business Finance and Accounting, 26, 1281-1307.

James, C., and Weir, P. (1990). Borrowing relationships, intermediation, and the costs of issuing public securities. Journal of Financial Economics, 28, 149-171.

Khanna, T., and Palepu, K. (2000). Is group membership profitable in emerging markets? An analysis of diversified Indian business groups. Journal of Finance, 55, 867-891.

Pham, P.K., Kalev., P. S., and Stein, A. (2003). Underpricing, stock allocation, ownership structure and post-liquidity of newly listed firms. Journal of Banking and Finance, 27, 919-947.

Rajan, R., and Servaes, H. (1997). Analyst following of initial public offerings. Journal of Finance, 52, 507-529.

Rao, K.S. (2002). Stock market. Alternative Economic Survey, 2001-2001.

Ritter, J.R. (1987). The cost of going public. Journal of Financial Economics, 19, 269-281.

Shin, H., and Stulz, R. (1998). Are internal capital markets efficient? Quarterly Journal of Economics, 113, 531-552.

Shah. A., and Thomas.S. (2001). Policy issues in the Indian securities market. Working Paper No. 106, Stanford University.

Zingales, L. (1995). Insider ownership and the decision to go public. Review of Economic Studies, 62, 425-448.

www.nseindia.com

www.sebi.com

www.moneycontrol.com www.rupya.com

# REQUEST FOR FEEDBACK

#### **Dear Readers**

At the very outset, International Journal of Research in Commerce and Management (IJRCM) acknowledges & appreciates your efforts in showing interest in our present issue under your kind perusal.

I would like to request you to supply your critical comments and suggestions about the material published in this issue as well as on the journal as a whole, on our E-mails i.e. **infoijrcm@gmail.com** or **info@ijrcm.org.in** for further improvements in the interest of research.

If you have any queries please feel free to contact us on our E-mail infoijrcm@gmail.com.

I am sure that your feedback and deliberations would make future issues better – a result of our joint effort.

Looking forward an appropriate consideration.

With sincere regards

Thanking you profoundly

Academically yours

Sd/-

**Co-ordinator** 


### **ABOUT THE JOURNAL**

In this age of Commerce, Economics, Computer, I.T. & Management and cut throat competition, a group of intellectuals felt the need to have some platform, where young and budding managers and academicians could express their views and discuss the problems among their peers. This journal was conceived with this noble intention in view. This journal has been introduced to give an opportunity for expressing refined and innovative ideas in this field. It is our humble endeavour to provide a springboard to the upcoming specialists and give a chance to know about the latest in the sphere of research and knowledge. We have taken a small step and we hope that with the active cooperation of like-minded scholars, we shall be able to serve the society with our humble efforts.

Our Other Fournals







I

INTERNATIONAL JOURNAL OF RESEARCH IN COMMERCE & MANAGEMENT

A Monthly Double-Blind Peer Reviewed Refereed Open Access International e-Journal - Included in the International Serial Directories WWW.ijrcm.org.in