INTERNATIONAL JOURNAL OF RESEARCH IN COMMERCE, IT & MANAGEMENT



A Monthly Double-Blind Peer Reviewed Refereed Open Access International e-Journal - Included in the International Serial Directories Indexed & Listed at:

Ulrich's Periodicals Directory ©, ProQuest, U.S.A., EBSCO Publishing, U.S.A., Index Copernicus Publishers Panel, Poland, Open J-Gage, India (link of the same is duly available at Inflibnet of University Grants Commission (U.G.C.))

as well as in Cabell's Directories of Publishing Opportunities, U.S.A.

Circulated all over the world & Google has verified that scholars of more than Hundred & Twenty One countries/territories are visiting our journal on regular basis. Ground Floor, Building No. 1041-C-1, Devi Bhawan Bazar, JAGADHRI – 135 003, Yamunanagar, Haryana, INDIA

CONTENTS

Sr. No.	TITLE & NAME OF THE AUTHOR (S)	Page No.
1.	THE INTERMEDIATE COMMUNITY: A BEHAVIORAL/BARGAINING APPROACH FOR CONFLICT RESOLUTION AT THE LOCAL LEVEL/BAYESIAN ANALYSIS	1
	DR. LEONIDAS A. PAPAKONSTANTINIDIS	
2 .	IMPACT OF NEW REFORM ON PRODUCTIVITY OF ETHIOPIAN COTTON TEXTILE INDUSTRY DR. BREHANU BORJI AYALEW	7
3 .	SIGNIFICANCE OF TOTAL QUALITY MANAGEMENT IN ORGANIZATIONAL PERFORMANCE: AN EMPIRICAL ANALYSIS FROM SMES SECTOR	13
	FAROOQ ANWAR, IRFAN SALEEM & AYESHA ZAHID	
4.	INDEPENDENCE AND IMPARTIALITY OF AUDITORS FROME THR VIEWPOINTS OF INDEPENDENT AUDITORS AND INVESTMENT COMPANIES MOHAMADREZA ABDOLI	17
5.	COMPARATIVE ANALYSIS OF SELECTED HOUSING FINANCE COMPANIES IN INDIA	20
6 .	DR. D. GURUSWAMY MUNICIPAL SERVICE QUALITY IN SOUTHERN THAILAND: AN EMPIRICAL INVESTIGATION OF CUSTOMER PERCEPTIONS	30
7 .	SAFIEK MOKHLIS THE IMPERATIVES OF LEADERSHIP QUESTION IN MEDIA MANAGEMENT	36
0	BELLO SEMIU & KASALI TAOFEEK	44
8.	PERCEIVED PURCHASE RISK IN THE TECHNOLOGICAL GOODS PURCHASE CONTEXT: AN INSTRUMENT DEVELOPMENT AND VALIDATION IMAM SALEHUDIN	41
9 .	STUDY ON TRADITIONAL VERSUS CONTINUOUS ACCREDIATION PROCESS & EXPLORING LEADERSHIP DISPARITY HARINI METHUKU & HATIM R HUSSIEN	49
10 .	VOLATILITY OF AGGREGATE MARKET INDICES	56
11.	STUDENT FEED BACK: A TOOL TO ENHANCE QUALITY IN ENGINEERING EDUCATION	63
12 .	JOB SCHEDULING OF NURSE STAFFING: A DYNAMIC PROGRAMMING APPROACH KAVITHA KOPPULA & DR. LEWLYN L. RAJ RODRIGUES	66
13 .	INFLUENCE OF PERSONAL FACTORS ON ORGANISATIONAL CLIMATE IN IT COMPANIES R. DARWIN JOSEPH & DR. N. PANCHANATHAN	70
14.	ANALYSIS OF CUSTOMER SATISFACTION OF THE HOTEL INDUSTRY IN INDIA USING KANO MODEL & QFD PARUL GUPTA & R. K. SRIVASTAVA	74
15.	BEHAVIOUR OF STOCK MARKET VOLATILITY IN DEVELOPING COUNTRIES	82
16 .	DR. S. S. CHAHAL & SUMAN FINANCIAL DERIVATIVES IN INDIA: DEVELOPMENT PATTERN AND TRADING IMPACT ON THE VOLATILITY OF NSE	89
17.	E.V.P.A.S.PALLAVI & DR. P. S. RAVINDRA CHANGING FACE OF CAR MARKET: A REVIEW OF MARKET GROWTH AND CHANGING SALES TRENDS IN INDIAN PASSENGER CAR MARKET	94
18.	DEEPTHI SANKAR & DR. ZAKKARIYA K.A. PERFORMANCE APPRAISAL: ALIGNING PERSONAL ASPIRATIONS TO ORGANIZATIONAL GOALS (A SPECIAL REFERENCE TO DAIRY SECTOR IN RAJASTHAN) DR. SHWETA TIWARI (MISHRA)	99
19.	INDIA'S BANKING SECTOR REFORMS FROM THE PERSPECTIVE OF BANKING SYSTEM RAJESH GARG & ASHOK KUMAR	103
20 .	INFORMATION TECHNOLOGY AND COMMUNICATION IN BUSINESS C. ARUL VENKADESH	108
21 .	IMPACT OF ORGANIZED RETAIL ON UNORGANIZED SECTOR: A STUDY IN JAMMU REGION URVASHI GUPTA	112
22 .	ISLAMIC BANKING IN INDIA: RELIGIOUS AND SOCIO-ECONOMIC PERSPECTIVES AFFECTING MUSLIM INVESTORS OF AHMEDABAD DISTRICT IN GUJARAT URVI AMIN	116
23.	ICT DEVELOPMENT IN INDIA: A CASE STUDY OF INFOSYS LTD. MUNISH KUMAR TIWARI	122
24.	DATA WAREHOUSING AND TESTING VENKATESH RAMASAMY & ABINAYA MURUGANANDHAN	130
25.	POLITICAL IMPACT OF MICRO FINANCE ON RURAL POOR IN ANDHRA PRADESH DR. NANU LUNAVATH	135
	REQUEST FOR FEEDBACK	151

CHIEF PATRON

PROF. K. K. AGGARWAL Chancellor, Lingaya's University, Delhi Founder Vice-Chancellor, Guru Gobind Singh Indraprastha University, Delhi Ex. Pro Vice-Chancellor, Guru Jambheshwar University, Hisar

<u>PATRON</u>

SH. RAM BHAJAN AGGARWAL Ex. State Minister for Home & Tourism, Government of Haryana Vice-President, Dadri Education Society, Charkhi Dadri President, Chinar Syntex Ltd. (Textile Mills), Bhiwani

CO-ORDINATOR

AMITA Faculty, Government M. S., Mohali

<u>ADVISORS</u>

DR. PRIYA RANJAN TRIVEDI Chancellor, The Global Open University, Nagaland PROF. M. S. SENAM RAJU Director A. C. D., School of Management Studies, I.G.N.O.U., New Delhi PROF. M. N. SHARMA Chairman, M.B.A., Haryana College of Technology & Management, Kaithal PROF. S. L. MAHANDRU Principal (Retd.), Maharaja Agrasen College, Jagadhri

EDITOR

PROF. R. K. SHARMA Professor, Bharti Vidyapeeth University Institute of Management & Research, New Delhi

CO-EDITOR

DR. BHAVET Faculty, M. M. Institute of Management, Maharishi Markandeshwar University, Mullana, Ambala, Haryana

EDITORIAL ADVISORY BOARD

DR. RAJESH MODI Faculty, Yanbu Industrial College, Kingdom of Saudi Arabia PROF. SANJIV MITTAL University School of Management Studies, Guru Gobind Singh I. P. University, Delh PROF. ANIL K. SAINI Chairperson (CRC), Guru Gobind Singh I. P. University, Delhi DR. SAMBHAVNA Faculty, I.I.T.M., Delhi DR. MOHENDER KUMAR GUPTA

Associate Professor, P. J. L. N. Government College, Faridabad

INTERNATIONAL JOURNAL OF RESEARCH IN COMMERCE, IT & MANAGEMENT iii

A Monthly Double-Blind Peer Reviewed Refereed Open Access International e-Journal - Included in the International Serial Directories WWW.ijrcm.org.in **DR. SHIVAKUMAR DEENE**

Asst. Professor, Government F. G. College Chitguppa, Bidar, Karnataka

MOHITA

Faculty, Yamuna Institute of Engineering & Technology, Village Gadholi, P. O. Gadhola, Yamunanagar

ASSOCIATE EDITORS

PROF. NAWAB ALI KHAN Department of Commerce, Aligarh Muslim University, Aligarh, U.P. **PROF. ABHAY BANSAL** Head, Department of Information Technology, Amity School of Engineering & Technology, Amity University, Noida **PROF. A. SURYANARAYANA** Department of Business Management, Osmania University, Hyderabad **DR. ASHOK KUMAR** Head, Department of Electronics, D. A. V. College (Lahore), Ambala City **DR. SAMBHAV GARG** Faculty, M. M. Institute of Management, Maharishi Markandeshwar University, Mullana, Ambala, Haryana **DR. V. SELVAM** Divisional Leader – Commerce SSL, VIT University, Vellore **DR. PARDEEP AHLAWAT** Reader, Institute of Management Studies & Research, Maharshi Dayanand University, Rohtak **S. TABASSUM SULTANA** Asst. Professor, Department of Business Management, Matrusri Institute of P.G. Studies, Hyderabad SURJEET SINGH Asst. Professor, Department of Computer Science, G. M. N. (P.G.) College, Ambala Cantt.

TECHNICAL ADVISOR

AMITA Faculty, Government H. S., Mohali **MOHITA** Faculty, Yamuna Institute of Engineering & Technology, Village Gadholi, P. O. Gadhola, Yamunanagar

FINANCIAL ADVISORS

DICKIN GOYAL Advocate & Tax Adviser, Panchkula **NEENA**

Investment Consultant, Chambaghat, Solan, Himachal Pradesh

LEGAL ADVISORS

JITENDER S. CHAHAL Advocate, Punjab & Haryana High Court, Chandigarh U.T. **CHANDER BHUSHAN SHARMA** Advocate & Consultant, District Courts, Yamunanagar at Jagadhri

SUPERINTENDENT

SURENDER KUMAR POONIA

INTERNATIONAL JOURNAL OF RESEARCH IN COMMERCE, IT & MANAGEMENT

A Monthly Double-Blind Peer Reviewed Refereed Open Access International e-Journal - Included in the International Serial Directories www.ijrcm.org.in

DATED:

CALL FOR MANUSCRIPTS

We invite unpublished novel, original, empirical and high quality research work pertaining to recent developments & practices in the area of Computer, Business, Finance, Marketing, Human Resource Management, General Management, Banking, Insurance, Corporate Governance and emerging paradigms in allied subjects like Accounting Education; Accounting Information Systems; Accounting Theory & Practice; Auditing; Behavioral Accounting; Behavioral Economics; Corporate Finance; Cost Accounting; Econometrics; Economic Development; Economic History; Financial Institutions & Markets; Financial Services; Fiscal Policy; Government & Non Profit Accounting; Industrial Organization; International Economics & Trade; International Finance; Macro Economics; Micro Economics; Monetary Policy; Portfolio & Security Analysis; Public Policy Economics; Real Estate; Regional Economics; Tax Accounting; Advertising & Promotion Management; Business Education; Business Information Systems (MIS); Business Law, Public Responsibility & Ethics; Communication; Direct Marketing; E-Commerce; Global Business; Health Care Administration; Labor Relations & Human Resource Management; Marketing Research; Marketing Theory & Applications; Non-Profit Organizations; Office Administration/Management; Operations Research/Statistics; Organizational Behavior & Theory; Organizational Development; Production/Operations; Public Administration; Purchasing/Materials Management; Retailing; Sales/Selling; Services; Small Business Entrepreneurship; Strategic Management Policy; Technology/Innovation; Tourism, Hospitality & Leisure; Transportation/Physical Distribution; Algorithms; Artificial Intelligence; Compilers & Translation; Computer Aided Design (CAD); Computer Aided Manufacturing; Computer Graphics; Computer Organization & Architecture; Database Structures & Systems; Digital Logic; Discrete Structures; Internet; Management Information Systems; Modeling & Simulation; Multimedia; Neural Systems/Neural Networks; Numerical Analysis/Scientific Computing; Object Oriented Programming; Operating Systems; Programming Languages; Robotics; Symbolic & Formal Logic and Web Design. The above mentioned tracks are only indicative, and not exhaustive.

Anybody can submit the soft copy of his/her manuscript **anytime** in M.S. Word format after preparing the same as per our submission guidelines duly available on our website under the heading guidelines for submission, at the email addresses: <u>infoijrcm@gmail.com</u> or <u>info@ijrcm.org.in</u>.

GUIDELINES FOR SUBMISSION OF MANUSCRIPT

1. COVERING LETTER FOR SUBMISSION:

THE EDITOR

Subject: SUBMISSION OF MANUSCRIPT IN THE AREA OF

(e.g. Finance/Marketing/HRM/General Management/Economics/Psychology/Law/Computer/IT/Engineering/Mathematics/other, please specify)

DEAR SIR/MADAM

Please find my submission of manuscript entitled '______' for possible publication in your journals.

I hereby affirm that the contents of this manuscript are original. Furthermore, it has neither been published elsewhere in any language fully or partly, nor is it under review for publication elsewhere.

I affirm that all the author (s) have seen and agreed to the submitted version of the manuscript and their inclusion of name (s) as co-author (s).

Also, if my/our manuscript is accepted, I/We agree to comply with the formalities as given on the website of the journal & you are free to publish our contribution in any of your journals.

NAME OF CORRESPONDING AUTHOR:

Designation: Affiliation with full address, contact numbers & Pin Code: Residential address with Pin Code: Mobile Number (s): Landline Number (s): E-mail Address: Alternate E-mail Address:

NOTES:

- a) The whole manuscript is required to be in **ONE MS WORD FILE** only (pdf. version is liable to be rejected without any consideration), which will start from the covering letter, inside the manuscript.
- b) The sender is required to mention the following in the SUBJECT COLUMN of the mail: New Manuscript for Review in the area of (Finance/Marketing/HRM/General Management/Economics/Psychology/Law/Computer/IT/ Engineering/Mathematics/other, please specify)
- c) There is no need to give any text in the body of mail, except the cases where the author wishes to give any specific message w.r.t. to the manuscript.
- d) The total size of the file containing the manuscript is required to be below 500 KB.
- e) Abstract alone will not be considered for review, and the author is required to submit the complete manuscript in the first instance.
- f) The journal gives acknowledgement w.r.t. the receipt of every email and in case of non-receipt of acknowledgment from the journal, w.r.t. the submission of manuscript, within two days of submission, the corresponding author is required to demand for the same by sending separate mail to the journal.
- 2. MANUSCRIPT TITLE: The title of the paper should be in a 12 point Calibri Font. It should be bold typed, centered and fully capitalised.
- 3. AUTHOR NAME (S) & AFFILIATIONS: The author (s) full name, designation, affiliation (s), address, mobile/landline numbers, and email/alternate email address should be in italic & 11-point Calibri Font. It must be centered underneath the title.
- 4. **ABSTRACT**: Abstract should be in fully italicized text, not exceeding 250 words. The abstract must be informative and explain the background, aims, methods, results & conclusion in a single para. Abbreviations must be mentioned in full.

INTERNATIONAL JOURNAL OF RESEARCH IN COMMERCE, IT & MANAGEMENT

A Monthly Double-Blind Peer Reviewed Refereed Open Access International e-Journal - Included in the International Serial Directories

VOLUME NO. 2 (2012), ISSUE NO. 1 (JANUARY)

- KEYWORDS: Abstract must be followed by a list of keywords, subject to the maximum of five. These should be arranged in alphabetic order separated by commas and full stops at the end.
- 6. MANUSCRIPT: Manuscript must be in <u>BRITISH ENGLISH</u> prepared on a standard A4 size <u>PORTRAIT SETTING PAPER</u>. It must be prepared on a single space and single column with 1" margin set for top, bottom, left and right. It should be typed in 8 point Calibri Font with page numbers at the bottom and centre of every page. It should be free from grammatical, spelling and punctuation errors and must be thoroughly edited.
- 7. HEADINGS: All the headings should be in a 10 point Calibri Font. These must be bold-faced, aligned left and fully capitalised. Leave a blank line before each heading.
- 8. SUB-HEADINGS: All the sub-headings should be in a 8 point Calibri Font. These must be bold-faced, aligned left and fully capitalised.
- 9. **MAIN TEXT:** The main text should follow the following sequence:

INTRODUCTION **REVIEW OF LITERATURE** NEED/IMPORTANCE OF THE STUDY STATEMENT OF THE PROBLEM **HYPOTHESES RESEARCH METHODOLOG RESULTS & DISCUSSION** CONCLUSIONS SCOPE FOR FURTHER RESEARCH REFERENCES APPENDIX/ANNEXURE It should be in a 8 point Calibri Font, single spaced and justified. The manuscript should preferably not exceed 5000 WORDS. FIGURES & TABLES: These should be simple, centered, separately numbered & self explained, and titles must be above the table/figure. Sources of data should be mentioned below the table/figure. It should be ensured that the tables/figures are referred to from the main text. EQUATIONS: These should be consecutively numbered in parentheses, horizontally centered with equation number placed at the right. ENCES: The list of all references should be alphabetically arranged. The author (s) should mention only the actually utilised references in the preparation of manuscript and they are supposed to follow Harvard Style of Referencing. The author (s) are supposed to follow the references as per the following: All works cited in the text (including sources for tables and figures) should be listed alphabetically. Use (ed.) for one editor, and (ed.s) for multiple editors.

- When listing two or more works by one author, use --- (20xx), such as after Kohl (1997), use --- (2001), etc, in chronologically ascending order.
- Indicate (opening and closing) page numbers for articles in journals and for chapters in books.
- The title of books and journals should be in italics. Double quotation marks are used for titles of journal articles, book chapters, dissertations, reports, working papers, unpublished material, etc.
- For titles in a language other than English, provide an English translation in parentheses.
- The location of endnotes within the text should be indicated by superscript numbers.

PLEASE USE THE FOLLOWING FOR STYLE AND PUNCTUATION IN REFERENCES:

BOOKS

10.

11.

12

- Bowersox, Donald J., Closs, David J., (1996), "Logistical Management." Tata McGraw, Hill, New Delhi.
- Hunker, H.L. and A.J. Wright (1963), "Factors of Industrial Location in Ohio" Ohio State University, Nigeria.

CONTRIBUTIONS TO BOOKS

 Sharma T., Kwatra, G. (2008) Effectiveness of Social Advertising: A Study of Selected Campaigns, Corporate Social Responsibility, Edited by David Crowther & Nicholas Capaldi, Ashgate Research Companion to Corporate Social Responsibility, Chapter 15, pp 287-303.

JOURNAL AND OTHER ARTICLES

 Schemenner, R.W., Huber, J.C. and Cook, R.L. (1987), "Geographic Differences and the Location of New Manufacturing Facilities," Journal of Urban Economics, Vol. 21, No. 1, pp. 83-104.

CONFERENCE PAPERS

 Garg, Sambhav (2011): "Business Ethics" Paper presented at the Annual International Conference for the All India Management Association, New Delhi, India, 19–22 June.

UNPUBLISHED DISSERTATIONS AND THESES

Kumar S. (2011): "Customer Value: A Comparative Study of Rural and Urban Customers," Thesis, Kurukshetra University, Kurukshetra.

ONLINE RESOURCES

Always indicate the date that the source was accessed, as online resources are frequently updated or removed.

WEBSITE

Garg, Bhavet (2011): Towards a New Natural Gas Policy, Political Weekly, Viewed on January 01, 2012 http://epw.in/user/viewabstract.jsp

A Monthly Double-Blind Peer Reviewed Refereed Open Access International e-Journal - Included in the International Serial Directories

ICT DEVELOPMENT IN INDIA: A CASE STUDY OF INFOSYS LTD.

MUNISH KUMAR TIWARI ASST. PROFESSOR ANAND ENGINEERING COLLEGE AGRA

ABSTRACT

The Indian IT sector plays an important role in global market. Now a day's competition has increased with china, Latin America, Eastern Europe and Egypt. Major global firms like Accenture, HP services, IBM global services have established delivery centres in India. This IT sectors have certain limitations also such as constraint of manpower supply, dominancy by small number of large firms etc. and for our country to have sustainability and full capitalization growth of IT sector, certain areas must be improved like Human capital quality, infrastructure, communication and so on.

KEYWORDS

Computer, ICT, IT revolution, NASSCOM, R&D.

INTRODUCTION

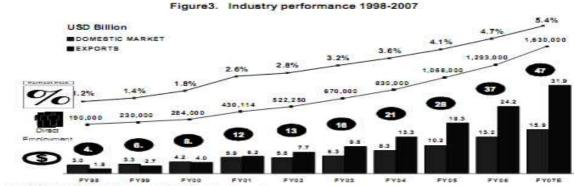
the Indian economy is growing at the rate of 7.5 to 8% per annum in the recent years and it is expected to grow by 8% in 2012. From many decades, the growth of information & communication technology has placed our country on the global stage. The IT sector has grown by 12% in 2008-09 to reach \$71.7 billion (including hardware). From this software & services accounted for \$59.6 billion. In 2008-09the revenue of IT sector was 5.8% of GDP and it was 1.2% in 1997-98. This compares with the 8% contribution of ICT sector to business in OECD countries. In spite of slow down in the global economy, IT sector has recovered by reorienting into new products and emerging country markets.

RESEARCH METHODOLOGY

The research design will be descriptive in nature. The method of data collection will be mainly based on secondary data. However, an effort will be made to collect primary data by taking information from competent persons off and on.

COMPETITIVENESS OF THE INDIAN ECONOMY

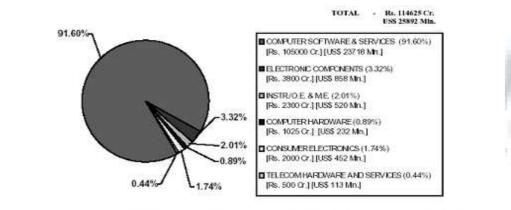
THE GROWTH PATH



Source: NASSCOM (2007c), IT Industry Fact Sheet, August.

EXPORTS OF HARDWARE AND CONSUMER ELECTRONICS





Source: Statistical Year Book 2005-06, Electronics and Computer Software Export Promotion Council, Government of India.

INTERNATIONAL JOURNAL OF RESEARCH IN COMMERCE, IT & MANAGEMENT A Monthly Double-Blind Peer Reviewed Refereed Open Access International e-Journal - Included in the International Serial Directories www.ijrcm.org.in

VOLUME NO. 2 (2012), ISSUE NO. 1 (JANUARY)

Table 2. Electronics and computer software production and exports: 2000-01 to 2005-06 (USD million)

	10						
SECTOR	2000-01	2001-02	2002-03.	2003-04		2004-05	2005-0
CONSUMER							
ELECTRONICS							
PRODUCTION	2597.83	2862.47	2851.24	3304.35		3741.65	4178.90
EXPORT	134.78	148.75	154.98	179.35		258.12	451.77
COMM. &							
BROADCASTING EQUIP.							
PRODUCTION	978.28	943.40	991.74	1163.04		1024.50	1219.79
EXPORT	126.09	31.45	103.31	35.87		77.95	112.94
INSTRUMENTATION & STRATEGIC EC.							
PRODUCTION	1250.00	1320.75	1883.22	1923.91		2394.21	2823.58
EXPORT	121.74	199.16	289.28	329.35		334.06	619.54
ELECTRONIC							
COMPONENTS							
PRODUCTION	1195.65	1194.97	1363.64	1652.17		1959.91	2055.57
EXPORT	397.39	461.22	495.87	818.30		848.33	858.37
COMPUTER							
HARDWARE	0.222.0102	1277227	11020000	100000000000000000000000000000000000000		0.000	-
PRODUCTION	739.13	744.23	878.10	1478.28		1959.91	2371.B1
EXPORT	280.87	377.38	113.64	313.04		267.26	231,53
TOTAL (A)	05060703	CARLON EL	20204-0020	C SHAREARS	15280 March	11122000000000	
PRODUCTION	8780.87	6865.83	7747.93	9521.74	43800.00	11080.18	12649.65
EXPORT	1040.87	1215.93	1157.02	1873.91	7700.00	1781.74	2174.18
EXPORT Vs PRODUCTION	15,40	17.71	14,93	16.08	17.19		
B. COMPUTER SOFTWARE							
PRODUCTION	8021.74	9931.88	12376.03	16141.30	74250.00	21587.97	29695.05
EXPORT	5978.28	7851.99	9807.44	12808.70	58000.00	17216.04	23718.09
EXPORT Vs PRODUCTION	74.53	77.05	77.83	79.75	79.87		
TOTAL (A+B)	and but how of	Construction of the New York	the second second	100000-0000-000		a factory of a state of the factor	CARLING OFFICE
PRODUCTION	14782.81	16797.48	20123.97	25883.04		32668.15	42344.70
EXPORT	7019.13	8867.92	10784.48	14282.61		18997.77	25892.28
EXPORT Vs PRODUCTION	47.48	52.79	53.49	58.15	61,15		
Average Exchange Rate 1USD =	48.00	47.70	48.40	44.90	44.27		

Source: Statistical Year Book 2005-08, Electronics and Computer Software Export Promotion Council, Government of India.

EXPORTS

Table 6. Top export items (software/services and hardware related) and destinations: 2004-05 to 2005-08

Rank	Items	Export 2005-06 - m USD.	Export 2004-05 - m USD	Growth (in %) in 2005-06 compared to 2004-05	Major destinations during 2005-08 with approximate share (%) of total export value
્ર	Computer Software / Services	18941.5 0	12026.73	40.87	US (60.05), UK (18.83), Netherlands (2.33), Japan (2.24), Singapore (1.45), UAE (1.73), Germany (1.45), Canada (2.04), Others (9.66)
2	ITES/BPO	6778.60	5189.31	30.59	US (70.00), UK (5.00), Germany (5.00), Japan (5.00) Singapore (5.00), Australia (5.00), Canada (5.00)
3	Un-Interrupted Power (UPS)	284.51	128.49	121:43	US (98.31), Netherlands (1.47), UAE (0.04), Sri Lanka (0.02), Nepal (0.02), Kenya (0.01), Uganda (0.01), Lebanon (0.01), Others (0.07)
4	Color TVs	190.00	93.25	103.78	Italy (45.85), UAE (27.54), Turkmenistan (8.10), Kazakhatan (3.74), Sri Lanka (3.55), Belgium (2.76), Bangladesh (1.98), Russia (1.47), Nepal (0.92), Others (6.30)
5	C.D Recordable	186.53	155.92	20.91	Germany (29.63), Us (27.17), Netherlands (21.36), Luxembourg (7.01), UAE (3.60), Argentina (1.93), Lithuania (1.67), Uruguay (1.08), Russia (0.74), Brazi (0.82), South Africa (0.81), Saudi Arabia (0.50), Ecuador (0.49), Australia (0.40), Japan (0.32), Chile (0.27)
6	Memory Card	153.13	83.01	84.46	US (85.00), UK (5.76), Singapore (3.55), UAE (2.05), Hong Kong (1.12), Sri Lanka (1.09), Belgium (0.52), Switzerland (0.22), France (0.20), South Africa (0.16), Australia (0.13), Germany (0.07), Canada (0.04), China (0.04),
7	Picture Tubes	135.68	108.78	24.71	Brazil (0.03), Chinese Talpei (0.02) USA (13.99), Singapore (13.11), China (12.38), Japan (12.38), France (12.34), Turkey (8.43), Russia (7.68), Bangladesh (7.26), Spain (7.20), Egypt (1.55), UK (1.11), Germany (0.93), Netherlands (0.45), Italy (0.34), Romania (0.22), Croatia (0.15), Thailand (0.15), Belarus

INTERNATIONAL JOURNAL OF RESEARCH IN COMMERCE, IT & MANAGEMENT 123 A Monthly Double-Blind Peer Reviewed Refereed Open Access International e-Journal - Included in the International Serial Directories

TRADE DEVELOPMENTS: COMPARISON WITH OTHER COUNTRIES

Table 7. Emerging economies' trade in ICT goods, 1997-2007

	1997	1999	2001	2003	2005	2007
BRAZIL						
Exports						
Communication equipment	214	402	1 337	1 349	2844	2 332
Computer equipment	257	330	290	227	373	229
Electronic components	174	218	416	352	358	245
Audio & video equipment	400	334	375	240	176	178
Other ICT goods	131	194	222	164	287	397
Total ICT exports	1 176	1 479	2 640	2 332	4 038	3 380
Imports						
Communication equipment	2027	1588	2193	599	1150	3187
Computer equipment	1516	1424	1639	1188	1854	2457
Electronic components	2748	2876	3273	3077	5446	5404
Audio & video equipment	987	376	348	333	803	1146
Other ICT goods	1217	993	1247	976	1380	2122
Total ICT Imports	8495	7257	8701	6173	10634	14315
RUSSIAN FEDERATION						
Exports						
Communication equipment	98	131	105	166	271	476
Computer equipment	53	74	31	50	66	115
Electronic components	153	260	191	189	266	385
Audio & video equipment	267	30	39	28	28	38
Other ICT goods	346	260	643	463	526	666
Total ICT exports	917	755	1009	896	1157	1680
Imports						
Communication equipment	1492	690	1090	1376	3804	7035
Computer equipment	373	230	478	716	1609	3971
Electronic components	238	124	250	552	934	1359
Audio & video equipment	321	73	317	421	1352	4051
Other ICT goods	907	664	827	95.8	1166	2887
Total ICT imports	3332	1782	2963	4024	8865	19303
INDIA						
Exports						
Communication equipment	63	49	84	101	161	355
Computer equipment	249	118	346	390	409	347
Electronic components	112	133	202	327	424	692
Audio & video equipment	77	59	122	262	161	140
Other ICT goods	44	85	127	182	268	344
Total ICT exports	545	444	880	1262	1424	1877
Imports						
Communication equipment	280	3.52	753	2674	5402	8320
Computer equipment	637	1012	1237	1899	3469	4075
Electronic components	598	671	867	1286	1641	2291
Audio & video equipment	103	140	176	313	694	1436
Other ICT goods	378	441	530	695	1309	1968
Total ICT Imports	1997	2617	3564	6368	12516	18091

Table 7. (cont'd) Emerging economies' trade in ICT goods, 1997-2007

(USD millions, current prices)

CHINA						
Exports						
Communication equipment	2685	3738	8759	14558	36303	82035
Computer equipment	7513	11697	21076	59245	104651	144514
Electronic components	4922	7766	11371	22879	46890	60841
Audio & video equipment	7168	8453	12616	24289	43265	59570
Other ICT goods	906	1009	1483	2332	4057	8608
Total ICT exports	23194	32663	55305	123303	235167	355568
Imports						
Communication equipment	2453	4904	7416	7812	6544	19618
Computer equipment	3864	6968	11607	22890	33705	38066
Electronic components	9664	18386	31333	67442	124455	173473
Audio & video equipment	1989	2345	2796	5438	8557	12148
Other ICT goods	1618	2169	4117	6949	9766	11891
Total ICT Imports	19588	34771	57269	110530	183025	255195
SOUTH AFRICA						
Exports						
Communication equipment	119	182	219	185	193	274
Computer equipment	133	182	125	106	137	193
Electronic components	33	33	64	96	167	191
Audio & video equipment	32	42	55	79	99	212
Other ICT goods	77	86	81	148	201	271
Total ICT exports	394	525	545	615	798	1142
Imports						
Communication equipment	1211	1322	1165	1216	2342	2785
Computer equipment	1075	1104	991	1424	2303	2221
Electronic components	440	392	387	374	555	790
Audio & video equipment	358	336	328	441	798	939
Other ICT goods	433	370	383	483	742	972
Total ICT Imports	3516	3524	3255	3939	6741	7707

Source: OECD, 2008, based on data from the joint OECD-UNSD ITCS database.

REVENUE FROM THE IT SECTOR

USD billion	2004	2005	2006	2007
7 Services	10.4	13.5	17.8	23.8
Exports	7.3	10.0	13.3	18
Domestic	3.1	3.5	4.5	5.6
TeS-8PO	3.4	5.2	7.2	9.5
Exports	3.1	4.6	6.3	8.4
Domestic	0.3	0.6	0.9	1.1
ngineering services and R&D, software roducts	2.9	3.9	5.3	6.5
Exports	2.5	3.1	4.0	4.9
Domestic	0.4	0.8	1.3	1.6
otal software and services revenues	18.7	22.8	30.3	39.6
f which, exports:	12.9	17.7	23.6	31.4
ardware	5.0	5.9	7.0	8.2
otal (7 Industry (Including Hardware)	21.6	28.4	37.4	47.8

Note: Totals may not match due to rounding off, E is estimate; Hardware does not include export component.

"NASSCOM estimates have been reclassified to provide greater granularity. Historical values for a few segments have changed due to availability of updated information Source: NASSCOM (2006a and b), Indian IT Industry Fact Sheet

INTERNATIONAL JOURNAL OF RESEARCH IN COMMERCE, IT & MANAGEMENT 124

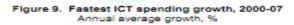
A Monthly Double-Blind Peer Reviewed Refereed Open Access International e-Journal - Included in the International Serial Directories

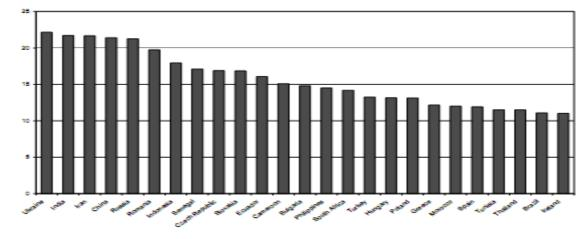
Table 10. Employment-Software and Services Sector

Sector	2004	2005	2006	2007
Export sector IT Services	215 000	297 000	396 000	562 000
ITeS-BPO	216 000	316 000	415 000	545 000
Engineering services and R&D and software products	81 000	93 000	115 000	144 000
Domestic market (including user organisations)	318 000	352 000	365 000	378 000
TOTAL*	830 000	1 058 000	1 293 000	1 830 000

ros: NASSCOM (2007a), Indian IT industry Fact sheet, February.

ICT SPENDING





Note: Includes the 25 fastest growing markets

Source: OECD, 2008, from data published by WITSA, based on research by Global Insight, Inc.

Table 12. Emerging economy ICT spending by segment, 2000-07 Million US Dollars in current prices

	2000	2003	2004	2005	2006	2007	(percentage point)
IT HARDWARE							
China	12 507	27 027	39 057	47 927	57 813	68 303	4.48
Hong Kong, China	1961	1 921	1 960	2 028	2 015	2 001	0.02
Chinese Taipel	2767	3 805	4 148	4 391	4 550	4 871	0.78
India	2257	5013	7 204	10 284	13 630	17 910	6.94
Russia	1818	2 88 1	3 900	4 852	5 574	6 078	2.35
Brazii	6263	9 905	12 407	15 948	17 316	17 464	1.79
South Africa	1661	2 503	3 4 6 7	4 024	4 412	4 648	1.8
SOFTWARE							
China	1085	3 344	5 295	7 940	11 378	16 328	14.05
Hong Kong, China	278	373	432	492	558	649	1.33
Chinese Taipei	519	860	1 048	1 228	1 408	1 690	2.26
India	358	948	1 350	1 908	2 519	3 3 3 6	8.32
Russia	343	570	742	923	1 056	1 182	2.45
Brazil	1602	2 4 6 9	2 877	3 568	3 828	3 803	1.37
South Africa	627	1 328	1 985	2 369	2 781	3 159	4.04
IT SERVICES							
China	651	3 591	6 203	10 008	15 539	24 061	27.3
Hong Kong, China	540	747	903	1 071	1 266	1 532	1.84
Chinese Taipei	788	1 228	1 478	1 731	1 973	2 358	1.99
India	1120	2 859	3 876	5 243	6 607	8 358	8.46
Russia	891	1 537	2 0 9 9	2 747	3 299	3 861	3 38
Brazil	4937	7 353	9 040	11 911	13 530	14 238	1.88
South Africa	1293	2 4 4 0	3 632	4 408	5 208	5 951	3.6
COMMUNICATIONS							
China	29917	41 437	47 102	51 759	57 588	63 668	1.13
Hong Kong, China	9098	9 595	11 682	12 240	12 807	13 851	0.52
Chinese Taipel	14200	12 570	13 247	14 387	14 949	16 305	0.15
India	12841	16 873	23 734	29 023	32 549	35 978	1.8
Russia	6064	11 568	14 798	18 808	21 695	24 017	2.98
Brazil	20 609	21 491	24 006	30 642	33 998	34 240	0.86
South Africa	6896	6 947	11 709	12 825	13 073	12 792	0.85
TOTAL ICT	1220244			2012/02/02			
China	44359	75 400	97 658	117 832	142 313	172 380	2 89
Hong Kong, China	11878	12 637	14 977	15 829	18 848	18 033	0.52
Chinese Taipei	18274	18 262	19 920	21 718	22 879	25 223	0.38
India	16575	25 692	36 164	48 438	55 304	65 580	2.96
Russia	9114	16 554	21 539	27 327	31 624	35 158	2.85
Brazil	33410	41 217	48 330	82 065	88 870	69 734	1.09
South Africa	10477	15 217	20 7 63	23 825	25 471	28 549	1.53

Source: OECD, 2006, from data published by WITSA, based on research by Global Insight, Inc.

INTERNATIONAL JOURNAL OF RESEARCH IN COMMERCE, IT & MANAGEMENT 125

A Monthly Double-Blind Peer Reviewed Refereed Open Access International e-Journal - Included in the International Serial Directories

DRIVING FACTORS HUMAN CAPITAL

Table 13. Indian IT labour supply: IT software and services

2003-04	2004-05	2005-06	2006-07	2007-08
139 000	170 000	222 000	270 000	290 000
177 000	195 000	219 000	231 000	248 000
316 000	365 000	441 000	501 000	536 000
84 000	102 000	133 000	182 000	180 000
95 000	99 000	113 000	116 000	123 000
179 000	201 000	246 000	280 000	303 000
	139 000 177 000 316 000 84 000 95 000	139 000 170 000 177 000 195 000 316 000 365 000 84 000 102 000 95 000 99 000	139 000 170 000 222 000 177 000 195 000 219 000 316 000 365 000 441 000 84 000 102 000 133 000 95 000 99 000 113 000	139 000 170 000 222 000 270 000 177 000 195 000 219 000 231 000 316 000 365 000 441 000 501 000 84 000 102 000 133 000 182 000 95 000 99 000 113 000 116 000

Note: ** IT professionals include Computer Science, Electronic and Telecom professionals. Figures do not include employees in the hardware sector.

Source: NASSCOM (2005c), Knowledge Professionals Fact Sheet

POLICY CHANGES

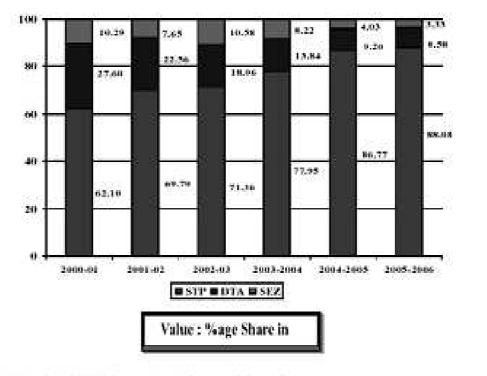
HUMAN CAPITAL

NCERT introduced national curriculum framework school education in the year 2000. The objective of this curriculum was use of computers in the curriculum, enhancing learning objectives by using ICT in curriculum, curriculum designing with inter disciplinary and cross disciplinary areas.

EXPORT PROMOTION

For promotion of exports, Indian government initiated several schemes like free trade zones to have access to domestic market. In free trade zone, it provides competitive infrastructure facilities, zero duty of imports of capital goods, raw materials, other inputs, tax holiday for exports. Export oriented units with in export processing zones, electronic hardware technology parks and software technology parks are included in free trade zones. SPECIAL ECONOMIC ZONES (SEZs)

Distribution of exports from DTA, SEZ and STP of electronics and computer software/services: Figure 11. 2000-01 to 2005-06



Source: Statistical Year Book 2005-05, Electronics and Computer Software Export.

THE SPECIAL ROLE OF NASSCOM

- Special Economic Zones for education 1.
- 2. **Technical Education**
- 3. Industry-University Partnerships
- Certification Program for Frontline Management 4.
- National Assessment of Competence (NAC) 5.
- National Skills Registry (NSR) 6.

INTERNATIONAL JOURNAL OF RESEARCH IN COMMERCE, IT & MANAGEMENT 126

A Monthly Double-Blind Peer Reviewed Refereed Open Access International e-Journal - Included in the International Serial Directories

A CASE OF INFOSYS LIMITED FINANCIAL DATA

n Millions of USD (except for per share items)	12 months ending	12 months ending	12 months ending	12 months ending
· · · /	2011-03-31	2010-03-31	2009-03-31	2008-03-31
Revenue	6,041.00	4,804.00	4,663.00	4,176.00
Other Revenue, Total	-	-	-	
Fotal Revenue	6,041.00	4,804.00	4,663.00	4,176.00
Cost of Revenue, Total	3,497.00	2,749.00	2,699.00	2,453.00
Gross Profit	2,544.00	2,055.00	1,964.00	1,723.00
Selling/General/Admin. Expenses, Total	765.00	595.00	590.00	564.00
Research & Development	-	-	-	
Depreciation/Amortization	-	-	-	
nterest Expense(Income) - Net Operating	-	-	-	
Jnusual Expense (Income)	-	-	-	
Other Operating Expenses, Total	-	-	-	
Fotal Operating Expense	4,262.00	3,344.00	3,289.00	3,017.0
Operating Income	1,779.00	1,460.00	1,374.00	1,159.0
nterest Income(Expense), Net Non-Operating	-	-	-	
Gain (Loss) on Sale of Assets	-	-	-	
Dther, Net	3.00	5.00	8.00	2.0
	2.046.00	1.669.00	1.475.00	1,334.0
ncome Before Tax	2,046.00	1,005.00	1,110100	,
ncome Before Tax ncome After Tax	1,499.00	1,313.00	1,281.00	1,163.0
				-
ncome After Tax	1,499.00 12 months ending	1,313.00 12 months ending	1,281.00 12 months ending	1,163.0 12 months endir 2008-03-3
ncome After Tax n Millions of USD (except for per share items)	1,499.00 12 months ending 2011-03-31	1,313.00 12 months ending 2010-03-31	1,281.00 12 months ending 2009-03-31	1,163.0 12 months endir 2008-03-3 1,163.0
ncome After Tax n Millions of USD (except for per share items) Net Income/Starting Line	1,499.00 12 months ending 2011-03-31 1,499.00	1,313.00 12 months ending 2010-03-31 1,313.00	1,281.00 12 months ending 2009-03-31 1,281.00	1,163.0 12 months endir 2008-03-3 1,163.0
ncome After Tax n Millions of USD (except for per share items) Net Income/Starting Line Depreciation/Depletion	1,499.00 12 months ending 2011-03-31 1,499.00	1,313.00 12 months ending 2010-03-31 1,313.00	1,281.00 12 months ending 2009-03-31 1,281.00	1,163.0 12 months endir 2008-03-3 1,163.0
ncome After Tax n Millions of USD (except for per share items) Net Income/Starting Line Depreciation/Depletion Amortization	1,499.00 12 months ending 2011-03-31 1,499.00	1,313.00 12 months ending 2010-03-31 1,313.00	1,281.00 12 months ending 2009-03-31 1,281.00	1,163.0 12 months endir 2008-03 1,163.0 149.0
ncome After Tax n Millions of USD (except for per share items) Vet Income/Starting Line Depreciation/Depletion Amortization Deferred Taxes	1,499.00 12 months ending 2011.03.31 1,499.00 189.00	1,313.00 12 months ending 2010.03.31 1,313.00 199.00	1,281.00 12 months ending 2009.03.31 1,281.00 165.00	1,163.0 12 months endir 2008.03 - 1,163.0 149.0 172.0
ncome After Tax n Millions of USD (except for per share items) Net Income/Starting Line Depreciation/Depletion Amortization Deferred Taxes Non-Cash Items	1,499.00 12 months ending 2011.03.31 1,499.00 189.00 - - - 526.00	1,313.00 12 months ending 2010.03.31 1,313.00 199.00 - - - - 321.00	1,281.00 12 months ending 2009.03.31 1,281.00 165.00 - - - 192.00	1,163.0 12 months endir 2008-03. 1,163.0 149.0 172.0 -327.0
ncome After Tax n Millions of USD (except for per share items) Net Income/Starting Line Depreciation/Depletion Amortization Deferred Taxes Non-Cash Items Changes in Working Capital	1,499.00 12 months ending 2011.03.31 1,499.00 189.00 - - - - - - - - - - - - -	1,313.00 12 months ending 2010.03.31 1,313.00 199.00 - 321.00 -371.00	1,281.00 12 months ending 2009.03.31 1,281.00 165.00 - 192.00 -227.00	1,163.0 12 months endir 2008-03.3 1,163.0 149.0 172.0 -327.0 1,157.0
ncome After Tax n Millions of USD (except for per share items) Vet Income/Starting Line Depreciation/Depletion Amortization Deferred Taxes Non-Cash Items Changes in Working Capital Cash from Operating Activities	1,499.00 12 months ending 2011.03.31 1,499.00 189.00 - - - - - - - - - - - - -	1,313.00 12 months ending 2010.03.31 1,313.00 199.00 - - - - - - - - - - - - -	1,281.00 12 months ending 2009.03.31 1,281.00 165.00 - 192.00 -227.00 1,411.00	1,163.0 12 months endir 2008.03.3 1,163.0 149.0 172.0 -327.0 1,157.0 -373.0
ncome After Tax n Millions of USD (except for per share items) Net Income/Starting Line Depreciation/Depletion Amortization Deferred Taxes Non-Cash Items Changes in Working Capital Cash from Operating Activities Capital Expenditures	1,499.00 12 months ending 2011.03.31 1,499.00 189.00 - 526.00 -916.00 1,298.00 -285.00	1,313.00 12 months ending 2010.03.31 1,313.00 199.00 - - - - - - - - - - - - -	1,281.00 12 months ending 2009.03.31 1,281.00 165.00 - 192.00 -227.00 1,411.00 -287.00	1,163.0 12 months endir 2008-03.3 1,163.0 149.0 172.0 172.0 -327.0 1,157.0 -373.0 -47.0
ncome After Tax n Millions of USD (except for per share items) Net Income/Starting Line Depreciation/Depletion Amortization Deferred Taxes Non-Cash Items Changes in Working Capital Cash from Operating Activities Capital Expenditures Dther Investing Cash Flow Items, Total	1,499.00 12 months ending 2011.03.31 1,499.00 189.00 189.00 526.00 526.00 641.00 1,288.00 1,288.00 1,285.00 490.00	1,313.00 12 months ending 2010.03.31 1,313.00 1,99.00 321.00 321.00 3321.00 1,462.00 1,462.00 -138.00 -787.00 4,925.00	1,281.00 12 months ending 2009.03.31 1,281.00 165.00 165.00 192.00 192.00 192.00 192.00 1,411.00 1-287.00 1,411.00 1-287.00 1,292	1,163.0 12 months endir 2008.03 - 1,163.0 149.0 172.0 -377.0 -373.0 -477.0 -420.0
ncome After Tax n Millions of USD (except for per share items) Net Income/Starting Line Depreciation/Depletion Amortization Deferred Taxes Non-Cash Items Changes in Working Capital Cash from Operating Activities Capital Expenditures Dther Investing Cash Flow Items, Total Cash from Investing Activities Financing Cash Flow Items Fotal Cash Dividends Paid	1,499.00 12 months ending 2011.03.31 1,499.00 189.00 189.00 526.00 6316.00 1,298.00 1,298.00 1,298.00 1,298.00 490.00 6,285.00 6,365.00 6,	1,313.00 12 months ending 2010.03.31 1,313.00 199.00 310 321.00 3321.00 3321.00 1,462.00 1,462.00 1,462.00 3,717.00 3,925.00 3,925.00 3,330.00	1,281.00 12 months ending 2009.03.31 1,281.00 165.00 - 192.00 - 192.00 - 227.00 1,411.00 -227.00 -287.00 -287.00 -287.00 -287.00 -287.00 -287.00 -287.00 -287.00 -559.00	1,163.0 12 months endir 2008-03 - 1,163.0 149.0 172.0 -327.0 -373.0 -373.0 -47.0 -420.0 -209.0
ncome After Tax n Millions of USD (except for per share items) Net Income/Starting Line Depreciation/Depletion Amortization Deferred Taxes Non-Cash Items Changes in Working Capital Cash from Operating Activities Cash from Operating Activities Dther Investing Cash Flow Items, Total Cash From Investing Activities Financing Cash Flow Items Fiotal Cash Dividends Paid ssuance (Retirement) of Stock, Net	1,499.00 12 months ending 2011-03.31 1,499.00 189.00 189.00 526.00 526.00 6.916.00 1.298.00 6.285.00 775.00 490.00 6.3816.00 6	1,313.00 12 months ending 2010.03.31 1,313.00 199.00 321.00 321.00 3321.00 1,462.00 1,462.00 -138.00 -787.00 4,925.00	1,281.00 12 months ending 2009.03.31 1,281.00 165.00 165.00 192.00 192.00 192.00 192.00 1,411.00 1-287.00 1,411.00 1-287.00 1,292	1,163.0 12 months endir 2008.03 - 1,163.0 149.0 172.0 -327.0 -373.0 -47.0 -420.0 -209.0
ncome After Tax n Millions of USD (except for per share items) Net Income/Starting Line Depreciation/Depletion Amortization Deferred Taxes Non-Cash Items Changes in Working Capital Cash from Operating Activities Cash from Operating Activities Dther Investing Cash Flow Items, Total Cash From Investing Activities Financing Cash Flow Items Fiotal Cash Dividends Paid ssuance (Retirement) of Stock, Net ssuance (Retirement) of Debt, Net	1,499.00 12 months ending 2011-03.31 1,499.00 189.00 189.00 526.00 526.00 6.916.00 1,298.00 775.00 490.00 6.00 6.00 6.00 6.00 6.00 6.00 6.00	1,313.00 12 months ending 2010-03.31 1,313.00 199.00	1,281.00 12 months ending 2009-03-31 1,281.00 165.00 - 1,281.00 - 1,281.00 - 1,287.00 -227.00 1,411.00 -287.00 -287.00 -292.00 -550.00 -559.00 -44.00 -559.00 -44.00 -559.00 -44.00 -559.00 -44.00 -559.00	1,163.0 12 months endir 2008-03.4 1,163.0 149.0 172.0 -327.0 -327.0 -373.0 -47.0 -420.0 -209.0 15.0
ncome After Tax n Millions of USD (except for per share items) Net Income/Starting Line Depreciation/Depletion Amortization Deferred Taxes Non-Cash Items Changes in Working Capital Cash from Operating Activities Capital Expenditures Other Investing Cash Flow Items, Total Cash From Investing Activities Financing Cash Flow Items Fotal Cash Dividends Paid ssuance (Retirement) of Stock, Net Cash from Financing Activities	1,499.00 12 months ending 2011.03.31 1,499.00 189.00 189.00	1,313.00 12 months ending 2010.03.31 1,313.00 199.00	1,281.00 12 months ending 2009.03.31 1,281.00 1,281.00	1,163.0 12 months endir 2008-03.4 1,163.0 149.0 172.0 -327.0 -327.0 -373.0 -47.0 -209.0 15.0 -194.0
ncome After Tax n Millions of USD (except for per share items) Net Income/Starting Line Depreciation/Depletion Amortization Deferred Taxes Non-Cash Items Changes in Working Capital Cash from Operating Activities Capital Expenditures Other Investing Cash Flow Items, Total Cash from Investing Activities Financing Cash Flow Items Fotal Cash Dividends Paid ssuance (Retirement) of Stock, Net ssuance (Retirement) of Debt, Net Cash from Financing Activities Foreign Exchange Effects	1,499.00 12 months ending 2011.03.31 1,499.00 189.00 189.00 526.00 6.916.00 1.298.00 6.285.00	1,313.00 12 months ending 2010.03.31 1,313.00 199.00	1,281.00 12 months ending 2009.03.31 1,281.00 1,281.00	1,163.0 12 months endir 2008-03.4 1,163.0 149.0 172.0 -327.0 -327.0 -373.0 -477.0 -420.0 -209.0 15.0 -194.0 121.0
ncome After Tax n Millions of USD (except for per share items) Net Income/Starting Line Depreciation/Depletion Amortization Deferred Taxes Non-Cash Items Changes in Working Capital Cash from Operating Activities Capital Expenditures Dther Investing Cash Flow Items, Total Cash from Investing Activities Financing Cash Flow Items Fotal Cash Dividends Paid ssuance (Retirement) of Stock, Net ssuance (Retirement) of Debt, Net Cash from Financing Activities Foreign Exchange Effects Net Change in Cash	1,499.00 12 months ending 2011.03.31 1,499.00 189.00 189.00	1,313.00 12 months ending 2010.03.31 1,313.00 199.00	1,281.00 12 months ending 2009.03.31 1,281.00 165.00	1,163.0 12 months endir 2008-03.4 1,163.0 149.0 172.0 -327.0 -327.0 -373.0 -477.0 -420.0 -209.0 15.0 -194.0 121.0
ncome After Tax n Millions of USD (except for per share items) Net Income/Starting Line Depreciation/Depletion Amortization Deferred Taxes Non-Cash Items Changes in Working Capital Cash from Operating Activities Capital Expenditures Other Investing Cash Flow Items, Total Cash from Investing Activities Financing Cash Flow Items Fotal Cash Dividends Paid ssuance (Retirement) of Stock, Net ssuance (Retirement) of Debt, Net Cash from Financing Activities Foreign Exchange Effects	1,499.00 12 months ending 2011.03.31 1,499.00 189.00 189.00 526.00 6.916.00 1.298.00 6.285.00	1,313.00 12 months ending 2010.03.31 1,313.00 199.00	1,281.00 12 months ending 2009.03.31 1,281.00 1,281.00	1,163.0 12 months endin

INTRODUCTION

Infosys technology provides software maintenance, re-engineering of software applications in the market segments. Company markets two packages DMAP for distribution industry and one for retail banking. Infosys has joint venture in USA with KSA (kurt salmon associates). Company has software development centre for General Electric USA. Yantra Corporation is subsidiary of Infosys technology. The company had entered into an agreement with Analog Devices Inc. USA and under this ADI is selling GAMANA vector tutorial software package (GVT), GAMANA motion control development system boards (GMCDS), GAMANA chip sets. Company has expanded its activities by setting up software Technology Park on 100% EOU. In the year 1996 Infosys recorded six new installations of BANCS 2000 in Africa & Asia. A new SBU-5 was opened to concentrate internet & internet consultancy.

1. For continuously two years, company got silver shield from Institute of chartered accountants of India for the best presented accounts for the year 1995-96.

- 2. Asia money magazine has voted Infosys the best in strategy & Management from the list of companies in Asia in 1996-97.
- 3. BANCS 2000 received CSI-WIPRO award for best packaged application in Dec 1997.
- 4. Ministry of commerce, govt. of India gave certificate of merit for meritorious performance in exports in 1995-96.
- 5. Electronics and computer software Export promotion council gave special award for innovation of new product in computer software in 1996-97.
- 6. The world economic forum had selected Infosys technology as most growing entrepreneurial company.
- 7. According to Bangalore stock exchange, Infosys is best regional company for all round quality management and it gives top priority to shareholders interest.
- 8. Economic Times Award was given to Infosys technology in year 1996-97.
- 9. NR Narayana Murthy was presented Electronics man of the year award by ELCINA.
- 10. Hewitt associates & Business today adjudged best Indian employer.
- 11. According to Finance Asia, Infosys is best managed company.
- 12. Asia money magazine has voted Infosys as best managed company for year 1996.
- 13. NR Narayana Murthy & Nandan Nilekani was named as Asia's businessmen of the year 2003 by Fortune.
- 14. NR Narayana Murthy got prestigious Ernst & Young world entrepreneur of the year award in 2003.
- 15. Infosys got ICAI award for 2003 year and Nandan Nilekani was ranked 35th world business leaders.
- 16. Indian merchant chambers (IMC) gave NR Narayana Murthy Diamond Jubliee Award for "Eminent businessmen of the year" in 2004.
- 17. American society for training and development (ASTD) rated Infosys world best in employee training and development.
- 18. NR Narayanan Murthy is among Time magazine's 10 global leaders in shaping the future of communications. He is listed 9th among the 10 global tech Influentials.

A Monthly Double-Blind Peer Reviewed Refereed Open Access International e-Journal - Included in the International Serial Directories

- 19. N R Narayana Murthy was awarded sir M Visvesvaraya memorial award Sir M Visvesvaraya Memorial Award, by federation of Karnataka chambers of commerce and industry.
- 20. Goldman Sash has rated Infosys as outperformers and Best Company.
- 21. Infosys got Corporate University Xchange Excellence Award in 2002.

AGREEMENTS WITH COMPANIES

Infosys signed with Copeland Company, a US based to set up client services workstation (CSW) for providing retirement planning products & services to nonprofit organizations. Infosys had agreement with USA based cyber shop which is a leading online retailer and has more than 40,000 products from 400 manufacturers. Development centre at Philippines, China, Europe and USA are planned by Infosys. In 1999 Alpha data company Got support from Infosys for banking software in UAE. Infosys is the first company to be registered on NASDAQ. Infosys announced strategic alliance with cyber source corporation USA for providing e-commerce transaction processing services for tax calculation, risk management which includes fraud screening, fulfillment management and distribution control. An export unit was established in Chandigarh(Mohali) in the year 2000. During these years new port applications from operating system/2 to Windows NT was developed. Infosys is providing ERP software solutions for Japan's Toshiba business corporation. J&K banking is getting internet banking services from Infosys Technology.

Infosys introduced Websetu, a product for enabling internet based electronic commerce by using traditional online transaction processing(OLTP) application engine. Infosys has agreement with Quintessent Communications Inc, for developing software applications that automate data exchange between telecom carriers. The company is having agreement with German e-commerce firm Preis24.com to develop B2B e-commerce. The company has launched BankAway which offers mobile banking service to all customer segments. The company tied up with Franklin Templeton Investment (FTI) for interactive information structure. Infosys has agreement with California based Onscan Inc. The company also entered in an e-commerce agreement with Abu Dhabi's National Bank to provide internet banking services and e-commerce services to banks retail and corporate customers. Infosys has launched Finacle which is an integrated, multi language, centralized, multi-currency and rich banking solution to provide solution of retail and corporate banking requirements.

STRATEGIC ALLIANCE

Infosys has a strategic alliance partnership with Delphis bank Ltd which one of the leading commercial bank in Mauritius, to modernize existing information technology infrastructure and solution. Infosys has strategic alliance with Evolving systems, a software & consulting firm. The company is having strategic partnership with first Atlantic Bank which is comet merchant bank in Nigeria. After HLL, Infosys is the most valuable company. The company has double capacity of 60 crore in software technology park in Hinjewadi, Pune. The company has entered into the market of Hong Kong for tapping the e-commerce business. Infosys has also signed MOU with Sharjah Airport International Free Zone Authority. The company is having alliance with Microsoft Corporation. Infosys is having strategic alliance with USA based Yada Yada Inc to launch personalized mobile web portal. Delphi Automotive Systems has tie up with Infosys, TCS and CG Smith for embedded software development for worldwide operations. Nortel Networks is having tie up with Infosys for wireless centre in Bangalore. Infosys is having strategic partnership with standard trust bank, Nigeria to deploy Finacle core banking e-platform along with BankAway e-commerce platform.

The company has development centre at Hyderabad by signing MOU with Government of Andhra Pradesh in 2011. An Infosys technology Ltd has entered Toronto for its global development centre. The company set up four fellowship schemes in association with Institute of chartered Accountants of India, Accounting research firm to encourage research in accounting, audit, finance, fiscal and corporate law, capital market and IT. Infosys is export of worth Rs. 2,870.26 crore. Infosys and Burlington Northem and Santa Fe Railway Company announced strategic partnership for improving operations & customer service. Company partners with Citadon, the leading provider of online solutions for collaboration on the design, construction, and operation of large scale capital projects.

GROWTH

Airbus Industries has hired Infosys services for the wing design in the company. Infosys acquired 12 stakes in Onmobile Company of USA which is software service provider. Infosys signs joint venture agreement with Punjab national Bank for centralized banking services. Infosys tied up with north western Mutual for online fund transfer. The company also ties with Nordstrom to install and launch an Oracle financial system. The company also ties up with Citigroup to form new company Progeon for business process management. Eastman chemical company also ties up with Infosys for IT consultation and service provider for global delivery. Till March 2002 value of the company reached to Rs. 7,257 crore. Infosys is having agreement with National Commercial Bank, Jamaica for technology partnership. Aeronautical development agency signed contract with Infosys for transfer of Autolay software. Infosys acquired trade IQ Product division of IQ financial system Inc. USA. Infosys become the first company to get CMMI level 5 for offshore & onsite operations.

Infosys has ties up with Avaya Inc which is a leading provider of voice & data networks to businesses for CRM solutions. Infosys develops a process engine to demonstrate Business process Modeling Language(BPML) technology. Infosys implemented "Balanced score card" which establishes strategic objectives for financial & non financial measures. Infosys is having alliance with Kakawa Discount House, Nigeria. Infosys has developed intraday comparison system for American stock exchange. Bank of Bahrain & Kuwait got Finacle core banking. Infosys signs an agreement with Expert information services Pty Ltd, Australia by acquiring 100% equity for A\$31.0 million.

Infosys deployed Finacle in Karnataka Bank. Infosys is having pact with British Telecom. Mauritius past & Cooperative Bank signed an agreement Infosys for Finacle to get universal banking solution. EXIM bank of Thailand and Yip In Tsoi & Co Ltd, Thailand signed agreement for Finacle. Infosys becomes first listed software company to acquire Rs. 1000 crore. Infosys has announced the availability of item data integrity (IDI), a solution for retail companies to reduce time to market associated with the introduction of new products and promotions. Oriental bank of commerce ties up with Infosys and Wipro for its nationwide IT upgradation project. In 2005 Aspis Bank Greece which one of the leading retail & commercial bank signs up agreement for Finacle universal banking solution to develop its core banking services in 66 branches across Greece. Infosys has developed shop floor control system along with global provider of electronic components, Arrow Electronics, has won 2004 InfoWorld 100 award for being on the top 100 best projects.

CONCLUSION

The Indian IT sector plays an important role in global market. Now a day's competition has increased with china, Latin America, Eastern Europe and Egypt. Major global firms like Accenture, HP services, IBM global services have established delivery centres in India. This IT sectors have certain limitations also such as:

- Constraint of manpower supply.
- Dominancy by small number of large firms.
- High tariff & import duties.
- Lack of commercialization of domestic Research & Development.
- Lack of adoption in key areas like Agriculture, education and healthcare.
- For our country to have sustainability and full capitalization growth of IT sector, certain areas must be improved:
- Human capital quality should be improved
- Infrastructure should be world class and bridge the digital division.
- Improve the Telecommunication infrastructure & regulatory challenges.
- Promotion of Hardware and electronics sector for domestic demand and export in proper way.
- Encourage innovation in Information technology sector.

REFERENCES

- 1. www.moneycontrol.com/company-facts/infosys.
- 2. Ministry of communication and information technology, Department of IT, Government of India, "11th five year plan, 2007-12", New Delhi, India.

INTERNATIONAL JOURNAL OF RESEARCH IN COMMERCE, IT & MANAGEMENT 128

A Monthly Double-Blind Peer Reviewed Refereed Open Access International e-Journal - Included in the International Serial Directories

VOLUME NO. 2 (2012), ISSUE NO. 1 (JANUARY)

- 3. Ministry of commerce, electronics & computer software export promotion council, "statistical year book 2005-06", New Delhi, India.
- 4. Heeks, R., India's software Industry: state policy, Liberalization & Industrial development, New Delhi, sage publications.
- 5. Indo Italian chamber of commerce & Industry (2006), "ICT Industry in India", November.
- 6. Mathur, SK. (200b), "Indian IT & ICT Industry: A performance analysis using data envelopment analysis & Malmquist Index", global economy journal, 7, no.2, pp.1-40.
- 7. www.infosys.com/pages/index.aspx.
- 8. NASSCOM, 2004, "The IT software & services industry in India: strategic review2004", New Delhi, India.
- 9. NASDAQ



INTERNATIONAL JOURNAL OF RESEARCH IN COMMERCE, IT & MANAGEMENT A Monthly Double-Blind Peer Reviewed Refereed Open Access International e-Journal - Included in the International Serial Directories www.ijrcm.org.in

REQUEST FOR FEEDBACK

Dear Readers

At the very outset, International Journal of Research in Commerce, IT and Management (IJRCM) acknowledges & appreciates your efforts in showing interest in our present issue under your kind perusal.

I would like to request you to supply your critical comments and suggestions about the material published in this issue as well as on the journal as a whole, on our E-mails i.e. **infoijrcm@gmail.com** or **info@ijrcm.org.in** for further improvements in the interest of research.

If you have any queries please feel free to contact us on our E-mail infoijrcm@gmail.com.

I am sure that your feedback and deliberations would make future issues better – a result of our joint effort.

Looking forward an appropriate consideration.

With sincere regards

Thanking you profoundly

Academically yours

Sd/-

Co-ordinator

ABOUT THE JOURNAL

In this age of Commerce, Economics, Computer, I.T. & Management and cut throat competition, a group of intellectuals felt the need to have some platform, where young and budding managers and academicians could express their views and discuss the problems among their peers. This journal was conceived with this noble intention in view. This journal has been introduced to give an opportunity for expressing refined and innovative ideas in this field. It is our humble endeavour to provide a springboard to the upcoming specialists and give a chance to know about the latest in the sphere of research and knowledge. We have taken a small step and we hope that with the active cooperation of like-minded scholars, we shall be able to serve the society with our humble efforts.

Our Other Fournals







INTERNATIONAL JOURNAL OF RESEARCH IN COMMERCE, IT & MANAGEMENT IV

A Monthly Double-Blind Peer Reviewed Refereed Open Access International e-Journal - Included in the International Serial Directories WWW.ijrcm.org.in