INTERNATIONAL JOURNAL OF RESEARCH IN COMMERCE, IT & MANAGEMENT



A Monthly Double-Blind Peer Reviewed Refereed Open Access International e-Journal - Included in the International Serial Directories

Ulrich's Periodicals Directory @, ProQuest, U.S.A., EBSCO Publishing, U.S.A., Cabell's Directories of Publishing Opportunities, U.S.A

as well as in Open J

Registered & Listed at: Index Copernicus Publishers Panel, Poland

Circulated all over the world & Google has verified that scholars of more than 1388 Cities in 138 countries/territories are visiting our journal on regular basis.

CONTENTS

| Sr. No. | TITLE & NAME OF THE AUTHOR (S) | Page No. |
|------------|--|----------|
| 1. | CUSTOMER RELATIONSHIP MANAGEMENT: A CASE STUDY OF BRITISH TELECOM BROADBAND CUSTOMERS HYDER KAMRAN & NITIN RAJ SRIVASTAVA | 1 |
| 2. | INFLUENCE OF ORGANIZATIONAL STRUCTURE, SOCIAL INTERACTION AND DEMOGRAPHICAL VARIABLES ON ORGANIZATIONAL COMMITMENT: AN EMPIRICAL ASSESSMENT OF TWO LEVELS OF EMPLOYEES OF SAUDI ARABIA DR. NASSER S. AL-KAHTANI | 7 |
| 3. | FINANCIAL DEREGULATIONS AND PRODUCTIVITY CHANGE IN PAKISTAN BANKING INDUSTRY RAFAQET ALI & MUHAMMAD AFZAL | 12 |
| 4. | BRILLIANT INTELLIGENCE AND INTERNAL MARKETING EFFECT ON ORGANIZATIONAL CITIZENSHIP BEHAVIOR- STUDY OF EMPLOYEE IN HIGH TECHNOLOGY INDUSTRY FENG-LI LIN, JUI-YING HUNG & KUO-SONG LU | 17 |
| 5. | AN IDENTIFICATION OF CRITICAL STRATEGIC SUCCESS FACTORS THAT MAKES ETHIOPIA ONE OF THE MOST ATTRACTIVE TOURIST DESTINATION DR. GETIE ANDUALEM IMIRU | 25 |
| 6. | BARRIERS TO KNOWLEDGE MANAGEMENT IMPLEMENTATION IN UNIVERSITIES ROYA DARABI & AHMAD GHASEMI | 32 |
| 7. | AN ASSESSMENT OF BANGLADESHI COMMERCIAL BANKS TREND TOWARDS UNIVERSAL BANKING MD. AL MAMUN | 37 |
| 8. | COMPARISON OF IMAGE ENHANCEMENT TECHNIQUES ABDUL RASAK ZUBAIR | 44 |
| 9. | STATIONARY DEMAND CURVE MODEL UNDER JUST IN TIME INVENTORY SYSTEM DR. KAVITA DAVE & DR. NITIN D. SHAH | 53 |
| 10. | A STUDY OF LEADERSHIP STYLES IN PUBLIC-SECTOR ENTERPRISES (A CASE STUDY OF BHARATH EARTH MOVERS LIMITED) K. V. GEETHA DEVI, DR. G. RAMA KRISHNA REDDY & DR. G.HARANATH | 55 |
| 11. | A STUDY ON CONSUMER AWARENESS, USAGE PENETRATION AND ADOPTION OF 3G MOBILE SERVICES IN INDIA SARIKA KHANNA & DR. NISHA AGARWAL | 64 |
| 12. | THE IMPACT OF WORKPLACE STRESS ON HEALTH: THE MEDIATING ROLE OF SPIRITUALITY IN THE WORKPLACE NAGALAKSHMI. P & DR. K. JAWAHAR RANI | 69 |
| 13. | EMPLOYMNET TO WOMEN IN INDIAN BEEDI INDUSTRY AN OPPORTUNITY OR THREAT: A CASE STUDY OF NIZAMABAD DISTRICT GIRISH KUMAR PAINOLI | 72 |
| 14. | CELEBRITY ADVERTISEMENT AND ITS IMPACT ON BUYING BEHAVIOUR DR. S. BANUMATHY & DR. M. SUBASINI | 76 |
| 15. | INFLUENCE OF PERSONALITY ON QUALITY OF WORK LIFE OF TEACHERS | 79 |
| 16. | J. PARAMESWARI & DR. S. KADHIRAVAN LEADERSHIP ENHANCEMENT THROUGH ASSESSMENT AND DEVELOPMENT (LEAD) AT ALPHA PHARMACEUTICALS INDIA PRIVATE LTD. | 83 |
| 17. | DR. GOWRI JOSHI & DR. BHARATI DESHPANDE ANALYSIS OF CUSTOMERS'PERCEPTION IN INDIAN BANKING SECTOR | 86 |
| 18. | DEMOGRAPHIC CHARACTERISTICS OF EMPLOYEES IN INFORMATION TECHNOLOGY INDUSTRY IN INDIA | 93 |
| 19. | DR. DEEPAKSHI GUPTA IMPACT OF ANIMATION ON CHILDREN | 98 |
| 20. | J. J. SOUNDARARAJ & DR. D. V. S. JANAKIDAS A CASE STUDY ON TRAINING AND DEVELOPMENT WITH REFERENCE TO NUTRINE CONFECTIONERY COMPANY LTD., CHITTOOR (A.P) | 109 |
| 21. | C. RAJANIKANTH SHIFTING PARADIGMS IN TEACHING PEDAGOGY OF B-SCHOOLS | 116 |
| 22. | PRITAM P. KOTHARI, AVINASH A. DHAVAN & SHIVGANGA C. MINDARGI IMERATIVES FOR GLOBAL RETAILERS EYEING INDIAN RETAIL MARKET- A STUDY OF WAL MART | 122 |
| 23. | DR. SIDDHARATHA S BHARDWAJ & DR. MAMTA RANI CUSTOMERS' PERCEPTION TOWARDS E-BANKING SERVICES OF THE COMMERCIAL BANKS IN CUDDALORE DISTRICT | 125 |
| 24. | RAVICHANDRAN & DR. A. MURUGARATHINAM CUSTOMER RETENTION CHALLENGES IN THE HYPERCOMPETITIVE INDIAN INDUSTRIES | 128 |
| 25. | NIDHI KHURANA & AJEET KUMAR PATHAK SERVICES INNOVATION INSIDE AND OUTSIDE OF THE ORGANIZATION WITH THE HELP OF ICT | 133 |
| 26. | DR. RAJESH N. PAHURKAR CREATING A SYSTEMATIC TRADING PLAN WITH AT THE MONEY CALENDAR CALL SPREAD IN NIFTY | 137 |
| 27. | PRIYANKA VASHISHT GENDER EMPOWERMENT IN PRACTICE: A CASE STUDY OF BHARAT COKING COAL LIMITED, DHANBAD | 143 |
| 28. | DR. N. C. PAHARIYA & ABHINAV KUMAR SHRIVASTAVA RETAIL STORE SELECTION CRITERIA USED BY CUSTOMERS IN DELHI-NCR: IMPLICATIONS FOR THE RETAILERS | 147 |
| 29. | ANOOP KUMAR GUPTA CUSTOMER RELATIONSHIP MANAGEMENT IN TELECOM INDUSTRY – WITH REFERENCE TO BHARTI AIRTEL, ANDHRA PRADESH | 152 |
| 30. | DR. K. RAJI REDDY, DR. D.THIRUVENGALA CHARY & SHATHABOINA. RAJU INITIATIVE TAKEN TOWARDS RETAIL MARKETING IN INDIA WITH REFERENCE TO LUCKNOW CITY (U.P.), INDIA | 156 |
| | SMRITI SRIVASTAVA & RAJEEV GUPTA | |

CHIEF PATRON

PROF. K. K. AGGARWAL

Chancellor, Lingaya's University, Delhi Founder Vice-Chancellor, Guru Gobind Singh Indraprastha University, Delhi Ex. Pro Vice-Chancellor, Guru Jambheshwar University, Hisar

SH. RAM BHAJAN AGGARWAL

Ex. State Minister for Home & Tourism, Government of Haryana Vice-President, Dadri Education Society, Charkhi Dadri President, Chinar Syntex Ltd. (Textile Mills), Bhiwani

CO-ORDINATOR

AMITA

Faculty, Government M. S., Mohali

ADVISORS

DR. PRIYA RANJAN TRIVEDI

Chancellor, The Global Open University, Nagaland

PROF. M. S. SENAM RAJU

Director A. C. D., School of Management Studies, I.G.N.O.U., New Delhi

PROF. M. N. SHARMA

Chairman, M.B.A., Haryana College of Technology & Management, Kaithal

PROF. S. L. MAHANDRU

Principal (Retd.), Maharaja Agrasen College, Jagadhri

EDITOR

PROF. R. K. SHARMA

Professor, Bharti Vidyapeeth University Institute of Management & Research, New Delhi

CO-EDITOR

DR. BHAVET

Faculty, M. M. Institute of Management, Maharishi Markandeshwar University, Mullana, Ambala, Haryana

EDITORIAL ADVISORY BOARD

DR. RAJESH MODI

Faculty, Yanbu Industrial College, Kingdom of Saudi Arabia

PROF. SANJIV MITTAL

University School of Management Studies, Guru Gobind Singh I. P. University, Delh

PROF. ANIL K. SAINI

Chairperson (CRC), Guru Gobind Singh I. P. University, Delhi

DR. SAMBHAVNA

Faculty, I.I.T.M., Delhi

DR. MOHENDER KUMAR GUPTA

Associate Professor, P. J. L. N. Government College, Faridabad

DR. SHIVAKUMAR DEENE

Asst. Professor, Dept. of Commerce, School of Business Studies, Central University of Karnataka, Gulbarga **MOHITA**

Faculty, Yamuna Institute of Engineering & Technology, Village Gadholi, P. O. Gadhola, Yamunanagar

ASSOCIATE EDITORS

PROF. NAWAB ALI KHAN

Department of Commerce, Aligarh Muslim University, Aligarh, U.P.

PROF. ABHAY BANSAL

Head, Department of Information Technology, Amity School of Engineering & Technology, Amity University, Noida

PROF. A. SURYANARAYANA

Department of Business Management, Osmania University, Hyderabad

DR. ASHOK KUMAR

Head, Department of Electronics, D. A. V. College (Lahore), Ambala City

DR. SAMBHAV GARG

Faculty, M. M. Institute of Management, Maharishi Markandeshwar University, Mullana, Ambala, Haryana

PROF. V. SELVAM

SSL, VIT University, Vellore

DR. PARDEEP AHLAWAT

Reader, Institute of Management Studies & Research, Maharshi Dayanand University, Rohtak

S. TABASSUM SULTANA

Associate Professor, Department of Business Management, Matrusri Institute of P.G. Studies, Hyderabad **SURJEET SINGH**

Asst. Professor, Department of Computer Science, G. M. N. (P.G.) College, Ambala Cantt.

TECHNICAL ADVISOR

Faculty, Government H. S., Mohali

MOHITA

Faculty, Yamuna Institute of Engineering & Technology, Village Gadholi, P. O. Gadhola, Yamunanagar

FINANCIAL ADVISORS

DICKIN GOYAL

Advocate & Tax Adviser, Panchkula

NEENA

Investment Consultant, Chambaghat, Solan, Himachal Pradesh

LEGAL ADVISORS

Advocate, Punjab & Haryana High Court, Chandigarh U.T.

CHANDER BHUSHAN SHARMA

Advocate & Consultant, District Courts, Yamunanagar at Jagadhri

SUPERINTENDENT

CALL FOR MANUSCRIPTS

We invite unpublished novel, original, empirical and high quality research work pertaining to recent developments & practices in the area of Computer, Business, Finance, Marketing, Human Resource Management, General Management, Banking, Insurance, Corporate Governance and emerging paradigms in allied subjects like Accounting Education; Accounting Information Systems; Accounting Theory & Practice; Auditing; Behavioral Accounting; Behavioral Economics; Corporate Finance; Cost Accounting; Econometrics; Economic Development; Economic History; Financial Institutions & Markets; Financial Services; Fiscal Policy; Government & Non Profit Accounting; Industrial Organization; International Economics & Trade; International Finance; Macro Economics; Micro Economics; Monetary Policy; Portfolio & Security Analysis; Public Policy Economics; Real Estate; Regional Economics; Tax Accounting; Advertising & Promotion Management; Business Education; Management Information Systems (MIS); Business Law, Public Responsibility & Ethics; Communication; Direct Marketing; E-Commerce; Global Business; Health Care Administration; Labor Relations & Human Resource Management; Marketing Research; Marketing Theory & Applications; Non-Profit Organizations; Office Administration/Management; Operations Research/Statistics; Organizational Behavior & Theory; Organizational Development; Production/Operations; Public Administration; Purchasing/Materials Management; Retailing; Sales/Selling; Services; Small Business Entrepreneurship; Strategic Management Policy; Technology/Innovation; Tourism, Hospitality & Leisure; Transportation/Physical Distribution; Algorithms; Artificial Intelligence; Compilers & Translation; Computer Aided Design (CAD); Computer Aided Manufacturing; Computer Graphics; Computer Organization & Architecture; Database Structures & Systems; Digital Logic; Discrete Structures; Internet; Management Information Systems; Modeling & Simulation; Multimedia; Neural Systems/Neural Networks; Numerical Analysis/Scientific Computing; Object Oriented Programming; Operating Systems; Programming Languages; Robotics; Symbolic & Formal Logic and Web Design. The above mentioned tracks are only indicative, and not exhaustive.

Anybody can submit the soft copy of his/her manuscript anytime in M.S. Word format after preparing the same as per our submission guidelines duly available on our website under the heading guidelines for submission, at the email addresses: infoijrcm@gmail.com or info@ijrcm.org.in.

GUIDELINES FOR SUBMISSION OF MANUSCRIPT

| | DATED: |
|---|---|
| THE EDITOR URCM | |
| Subject: SUBMISSION OF MANUSCRIPT IN THE AREA OF | |
| (e.g. Finance/Marketing/HRM/General Management/Econom | ics/Psychology/Law/Computer/IT/Engineering/Mathematics/other, please specify |
| DEAR SIR/MADAM | |
| Please find my submission of manuscript entitled ' | ′ for possible publication in your journals. |
| I hereby affirm that the contents of this manuscript are original under review for publication elsewhere. | I. Furthermore, it has neither been published elsewhere in any language fully or partly |
| I affirm that all the author (s) have seen and agreed to the subm | nitted version of the manuscript and their inclusion of name (s) as co-author (s). |
| (1, 1 1 1 1 1 1 1 1 1 1 1 1 1 1 1 1 1 1 | interest version of the manageript and their inclusion of name (5) as to dathor (5). |
| · · · | y with the formalities as given on the website of the journal & you are free to pul |
| Also, if my/our manuscript is accepted, I/We agree to comple | |
| Also, if my/our manuscript is accepted, I/We agree to comple contribution in any of your journals. | |
| Also, if my/our manuscript is accepted, I/We agree to complece contribution in any of your journals. NAME OF CORRESPONDING AUTHOR: Designation: Affiliation with full address, contact numbers & Pin Code: | |
| Also, if my/our manuscript is accepted, I/We agree to complete contribution in any of your journals. NAME OF CORRESPONDING AUTHOR: Designation: Affiliation with full address, contact numbers & Pin Code: Residential address with Pin Code: | |
| Also, if my/our manuscript is accepted, I/We agree to complete contribution in any of your journals. NAME OF CORRESPONDING AUTHOR: Designation: Affiliation with full address, contact numbers & Pin Code: Residential address with Pin Code: Mobile Number (s): | |
| Also, if my/our manuscript is accepted, I/We agree to complete contribution in any of your journals. NAME OF CORRESPONDING AUTHOR: Designation: Affiliation with full address, contact numbers & Pin Code: Residential address with Pin Code: Mobile Number (s): Landline Number (s): | |
| Also, if my/our manuscript is accepted, I/We agree to complet contribution in any of your journals. NAME OF CORRESPONDING AUTHOR: Designation: Affiliation with full address, contact numbers & Pin Code: Residential address with Pin Code: Mobile Number (s): Landline Number (s): E-mail Address: | |
| Also, if my/our manuscript is accepted, I/We agree to complece contribution in any of your journals. NAME OF CORRESPONDING AUTHOR: Designation: Affiliation with full address, contact numbers & Pin Code: Residential address with Pin Code: Mobile Number (s): Landline Number (s): | |

- The sender is required to mention the following in the **SUBJECT COLUMN** of the mail: New Manuscript for Review in the area of (Finance/Marketing/HRM/General Management/Economics/Psychology/Law/Computer/IT/ Engineering/Mathematics/other, please specify)
- There is no need to give any text in the body of mail, except the cases where the author wishes to give any specific message w.r.t. to the manuscript.
- d) The total size of the file containing the manuscript is required to be below **500 KB**.
- Abstract alone will not be considered for review, and the author is required to submit the complete manuscript in the first instance.
- The journal gives acknowledgement w.r.t. the receipt of every email and in case of non-receipt of acknowledgment from the journal, w.r.t. the submission of manuscript, within two days of submission, the corresponding author is required to demand for the same by sending separate mail to the journal.
- MANUSCRIPT TITLE: The title of the paper should be in a 12 point Calibri Font. It should be bold typed, centered and fully capitalised. 2.
- AUTHOR NAME (S) & AFFILIATIONS: The author (s) full name, designation, affiliation (s), address, mobile/landline numbers, and email/alternate email 3. address should be in italic & 11-point Calibri Font. It must be centered underneath the title.
- ABSTRACT: Abstract should be in fully italicized text, not exceeding 250 words. The abstract must be informative and explain the background, aims, methods, results & conclusion in a single para. Abbreviations must be mentioned in full.

- KEYWORDS: Abstract must be followed by a list of keywords, subject to the maximum of five. These should be arranged in alphabetic order separated by 5. commas and full stops at the end.
- MANUSCRIPT: Manuscript must be in BRITISH ENGLISH prepared on a standard A4 size PORTRAIT SETTING PAPER. It must be prepared on a single space and 6. single column with 1" margin set for top, bottom, left and right. It should be typed in 8 point Calibri Font with page numbers at the bottom and centre of every page. It should be free from grammatical, spelling and punctuation errors and must be thoroughly edited.
- HEADINGS: All the headings should be in a 10 point Calibri Font. These must be bold-faced, aligned left and fully capitalised. Leave a blank line before each 7.
- SUB-HEADINGS: All the sub-headings should be in a 8 point Calibri Font. These must be bold-faced, aligned left and fully capitalised. 8.
- 9. MAIN TEXT: The main text should follow the following sequence:

INTRODUCTION

REVIEW OF LITERATURE

NEED/IMPORTANCE OF THE STUD

STATEMENT OF THE PROBLEM

OBJECTIVES

HYPOTHESES

RESEARCH METHODOLOGY

RESULTS & DISCUSSION

RECOMMENDATIONS/SUGGESTIONS

SCOPE FOR FURTHER RESEARCH

REFERENCES

It should be in a 8 point Calibri Font, single spaced and justified. The manuscript should preferably not exceed 5000 WORDS.

- 10. FIGURES &TABLES: These should be simple, crystal clear, centered, separately numbered & self explained, and titles must be above the table/figure. Sources of data should be mentioned below the table/figure. It should be ensured that the tables/figures are referred to from the main text.
- EQUATIONS: These should be consecutively numbered in parentheses, horizontally centered with equation number placed at the right. 11
- 12. REFERENCES: The list of all references should be alphabetically arranged. The author (s) should mention only the actually utilised references in the preparation of manuscript and they are supposed to follow Harvard Style of Referencing. The author (s) are supposed to follow the references as per the following:
- All works cited in the text (including sources for tables and figures) should be listed alphabetically.
- Use (ed.) for one editor, and (ed.s) for multiple editors.
- When listing two or more works by one author, use --- (20xx), such as after Kohl (1997), use --- (2001), etc, in chronologically ascending order.
- Indicate (opening and closing) page numbers for articles in journals and for chapters in books.
- The title of books and journals should be in italics. Double quotation marks are used for titles of journal articles, book chapters, dissertations, reports, working papers, unpublished material, etc.
- For titles in a language other than English, provide an English translation in parentheses.
- The location of endnotes within the text should be indicated by superscript numbers.

PLEASE USE THE FOLLOWING FOR STYLE AND PUNCTUATION IN REFERENCES:

BOOKS

- Bowersox, Donald J., Closs, David J., (1996), "Logistical Management." Tata McGraw, Hill, New Delhi.
- Hunker, H.L. and A.J. Wright (1963), "Factors of Industrial Location in Ohio" Ohio State University, Nigeria.

Sharma T., Kwatra, G. (2008) Effectiveness of Social Advertising: A Study of Selected Campaigns, Corporate Social Responsibility, Edited by David Crowther & Nicholas Capaldi, Ashgate Research Companion to Corporate Social Responsibility, Chapter 15, pp 287-303.

Schemenner, R.W., Huber, J.C. and Cook, R.L. (1987), "Geographic Differences and the Location of New Manufacturing Facilities," Journal of Urban Economics, Vol. 21, No. 1, pp. 83-104.

CONFERENCE PAPERS

Garg, Sambhav (2011): "Business Ethics" Paper presented at the Annual International Conference for the All India Management Association, New Delhi, India, 19-22 June.

UNPUBLISHED DISSERTATIONS AND THESES

Kumar S. (2011): "Customer Value: A Comparative Study of Rural and Urban Customers," Thesis, Kurukshetra University, Kurukshetra.

ONLINE RESOURCES

Always indicate the date that the source was accessed, as online resources are frequently updated or removed.

WEBSITE

Garg, Bhavet (2011): Towards a New Natural Gas Policy, Political Weekly, Viewed on January 01, 2012 http://epw.in/user/viewabstract.jsp

AN IDENTIFICATION OF CRITICAL STRATEGIC SUCCESS FACTORS THAT MAKES ETHIOPIA ONE OF THE MOST ATTRACTIVE TOURIST DESTINATION

DR. GETIE ANDUALEM IMIRU ASST. PROFESSOR ADDIS ABABA UNIVERSITY ETHIOPIA

ABSTRACT

The main purpose of this study is to identify the critical strategic success factors and promotion strategies used by the government and other stakeholders for making the country as one of the most attractive tourist destination in the world. The study analyzed the responses of management members and experts of Ministry of Culture and Tourism (MOCT), management and senior experts working in travel and tour operators, ex-managers and experts of MOCT and authorities in the field. The purpose of the questionnaire was directed to these groups of people to identify the strategic success factor that makes the country as one of the most competitive and attractive tourist destination. The most significant factors related to Economic and Social Factors for sustainable growth of tourism, destination Management Processes Factors and Future Growth and Sustainable Development Factors were identified using factor analysis- Varimax with Kaiser Normalization. Tourism marketers and policy makers are provided with the requested information related to the most critical success factors such as sustainable growth of tourism, destination management processes as well as future growth and sustainable development that will make the country as one of the most tourist attractive destination.

KEYWORDS

Destination, growth, development, factors, promotion, success.

INTRODUCTION

thiopia is one of the largest countries in sub-Saharan Africa. The country covers 1.14 million square kilometer and occupying a large part of the horn of Africa. According to the world fact book (2007),the land boundaries which consists of 5,328km border countries total where Djibouti 349 km, Eritrea 912 km, Kenya 861 km, Somalia 1,600 km and Sudan 1,606 km.



Map of Federal Democratic Republic of Ethiopia (FDRE)

Ethiopia is beautifully endowed with many kinds of flora and is natural heaven for many kinds of wildlife and avifauna. More than 800 species of birds reside in Ethiopia of which 23 are endemic to the country. There are more than 100 mammal species, of which seven of the big mammals are unique to Ethiopia.

The mountains, the lakes and the rivers of the country have many fascinating features. There are 25 mountains in central and northern Ethiopia, which are over 400 meters high above sea level and 60 of them are over 3000 meters. The 4th – highest pick of Africa's Mountain Ras Dashen is also located in Ethiopia is a country enjoying great geographical features ranging from highest peak at Ras Dashen ...4,550 meters above sea level...the Afar Depression...110m below sea level. More than 50% of the country lies above 1,500 meters.

There are broadly three climatic zones; the 'kola' or hot lowlands (below approximately 1,500 meters), 'weyna Dega' (1,500-2,400 meters) and "Dega "above 2,400 meters with a mean annual temperature that range from 10-16°c, 16-29°c in the 'Weyna Dega' and 29-33°c in the 'Kolla'. It has colorful and unique national festivals, arts and handicrafts, music, folklore, native life and customs but it can not make use of all this inventory of tourist attraction points.

Ethiopia is a country of "thirteen months of sunshine". The principal rainy season is from June –September, while it is relatively dry for the rest of the months except a little interruption of rain in February and March. The average temperature of the country is 18 degree centigrade in the hottest seasons and 14 Degree centigrade in the rainy season. The average annual rainfall of the central highlands is 1,000 mm. The coldest nights in the country are registered in November and December while the wettest Months are July and august. Humidity varies between 50 % and 80 % throughout the year.

Ethiopia is rich in History. Its history extends in the pre-historic period when written history was not available. Among other things, the eight world heritage sites namely the Axsum obelisks, the castles of Gondar, the Semien mountain National Park, the rock-hewan churches of Lalibela, the Stale of Tiya, Hadar (where Lucy was found) the lower Omo valley paleoantropological site and the walled city of Harar registered by UNESCO as world heritages, testify Ethiopia's might of ancient times and the endowment of the country with significant tourist attractions site.

The Ethiopian Airlines (EAL) is one of Africa's space-selling airlines with the fastest growing system of international routes within and outside of the continent and as well as complementing travels within the country.

As cited in http://www.csa.gov.et the census carried out at a national level showed that the population of Ethiopia up to December, 2008 has risen to 76.9 million (Nearly 77 Million). According to the world fact book (2007), the GDP - composition by sector consists agriculture: 47%, Industry 13.2% and Services 39.8%; GDP - real growth rate 11.1% and GDP - per capita (PPP) \$700

The country is endowed with unique combination of natural and cultural heritages, impressive scenery, suitable climate, rich flora and fauna and recognized archaeological sites.

Its capital Addis Ababa is the venue and unchallenged political capital of Africa being the seat of many international organizations including the African Union (AU) and the United Nations Economic Commissions for Africa (UNECA).

Ethiopia is truly a land of contrasts and extremes; a land of remote and wild places. Some of the highest and most stunning places on the African continent are found here, such as the jaggedly carved Semien Mountains, one of United Nations Education, Science, Culture Organization's (UNESCO's) World Heritage Sites and some of the lowest, such as the hot but fascinating Danakil Depression, with its sulphur fumaroles and lunar-like landscape. Ethiopia is old; old beyond all imaginations. As Abyssinia, its culture and traditions date back over 3,000 years. And far earlier than that lived "Lucy" or Dinknesh, meaning 'thou art wonderful', as she is known to the Ethiopians, whose remains were found in a corner of this country of mystery and contrasts.

According to Hancock (1994), Ethiopia is a land of beautiful scenery mountains, canyons, oral creefs, cliffs, rivers, great many lakes, waterfalls, forests grasslands, settlement features like towns, cities, villages, historical remains, archeological remains, open countryside, beaches art galleries caravans, depressions, resort complexes.

Endowed with all the above natural and historical heritages Ethiopia is not able to generate sufficient amount foreign currency from tourism. This is where the paradox comes. Thus, one has to question himself what will make Ethiopia a tourist destination. What are the critical strategic success factors and promotional strategies that need be taken to make the country one of the most attractive destination in the world?

Critical success factors are "events, conditions, circumstances or activities. Specifically, they are limited number of areas in which results, if they are satisfactory, will ensure the successful competitive performance of the organization" (Jenster, 1987). Critical success factors are sub-goals, end -statements, characteristics, conditions or variables that are critical for the attainment of the organization's missions and ultimate success" (Hardaker and Ward, 1987). The critical success factors are resources, skills and attributes of an organization that are essential to deliver success" (Lynch, 2003).

Critical successes factors are identified and integrated by using four perspectives, namely, sustainable growth, the customer, destination management processes, and learning and growth.

- a) Sustainable growth perspectives measure the sustainable growth that the tourism destination generates for all the stakeholders. According to Hassen (2000), it is critical for destination development plans to be compatible with environment and social integrity for the tourism industry to maintain the economic viability. World Travel and Tourism Council (2001) notes that sustainable travel and tourism development relies upon policies which support harmonious relationships among travelers, local communities, the private sector and governments to balance natural, built and cultural environments with economic growth and stability:
- b) Customer perspective: Kaplan and Norton (1996) divide customer value proportions into three parts: customer acquisitions, satisfaction and retentions. The critical success area identified for customer acquisition is destination image. Various works on tourism, particularly those of Fakey and Crompton (1991) and Kim (1998) indicate that the primary goal in promoting a destination and acquiring customers is to project a positive image to potential tourists so that the product becomes desirable.
- c) Destination management processes: Various areas and levels of government are involved in the promotion, regulation, presentation, planning, monitoring, maintenance, coordination, enhancement and organization of tourism resources at the macro level (Dwyer, 2001). As Buuhalis (2000) noted, Destination Management Organizations (DMOs), which include convention and visitor bureaus and national and regional tourism organizations, have overall responsibility for the entire destination product and through incentives and policies facilitate the development of product and create local partnerships for the delivery of seamless experiences.
- d) Learning and growth perspective: identifies the infrastructure that the destination must build to create long-term growth and improvement (Kaplan and Norton, 1996). Destinations are unlikely to meet their sustainable growth targets by simply using today's technologies and capabilities. International competitions also require that destinations continually improve their products, infrastructure, systems and capabilities for delivery to customers and stakeholders. Kaplan and Norton (1996) noted that learning and growth comes from three principal sources: people, systems and organizational procedures. Jonker et al (2004) tried to investigate the most important critical factors for making South Africa as a tourism destination using the strategic integration of destination success factors (Kaplan and Norton, 1998).

METHODS

This study analyzed the opinion of management members and experts of Ministry of Culture and Tourism (MOCT), Management and senior experts working in travel and tour operators, ex-managers and experts of MOCT and authorities in the field.

The purpose of the questionnaire was directed to these groups of people to identify the strategic success factor that makes the country as one of the most competitive and attractive tourist destination. The questionnaire tried to solicit answers for various critical strategic success factors grouped in three broader headings: Sustainable growth, destination management process and future growth and sustainable development of tourism in Ethiopia so as to make Ethiopia as one of the most competitive and attractive tourist destination in the world. The marketing experts were used to facilitate the filling of the questionnaires at each level in the respective stakeholder organizations while individual experts and authorities were contacted on informal lines.

The number of questionnaires distributed were 150 and all were distributed both at federal and regional state level. The number of usable questionnaires was 78. The actual response rate was 52 % (78/150). The sample size for this study thus comprises of 78 respondents representing major stakeholders involving Ethiopian Tourism Industry. Regarding sample size determination, Yoon (2002) argues that, in general, there is no correct sample size, although larger sample sizes are always preferable. Once the data's were collected, then the questionnaires were edited, coded, entered and processed using SPSS. During analysis both Factor analysis and stepwise multiple regression analysis methods were applied, wherever they were deemed appropriate.

DATA ANALYSIS AND INTERPRETATION

STRATEGIC FACTORS FOR SUSTAINABLE GROWTH OF TOURISM IN ETHIOPIA

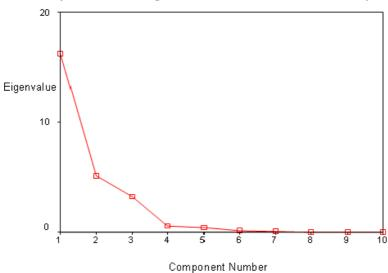
Factor Analysis was used to identify the most important and critical strategic economic and socio- environmental factors that will help Ethiopia to be one of the most attractive tourist destination in the world.

TABLE 1: STRATEGIC FACTORS FOR SUSTAINABLE GROWTH OF TOURISM

| Economic and Social Factors | Factor Loadings | Eigen Values | Variation (%) |
|---|-----------------|--------------|---------------|
| Component I | | 5.143 | 51.428 |
| Tourism's contribution to Ethiopia's GDP | .952 | | |
| Foreign exchange earned | .950 | | |
| Ethiopia's share of the long haul tourism market | .923 | | |
| Volume of revenue composition of foreign portfolio | .896 | | |
| Number of tourist arrivals to Ethiopia | .499 | | |
| Component 2 | | 2.939 | 29.392 |
| Increased community involvement in tourism | .963 | | |
| Transformation of tourism industry | .902 | | |
| Implementation of responsible environmental practices | .901 | | |
| Increased entrepreneurial opportunities for disadvantaged persons | .885 | | |
| Tourism contribution to employment & job creation | .630 | | |
| Cumulative variance (%) | | | 80.821 |

Extraction Method: Principal Component Analysis. Rotation Method: Varimax with Kaiser Normalization. Rotation converged in 3 iterations.

Table 1 represents the factor loadings for each variable on the components after rotations. Each number represents the partial correlation between the item and the rotated factor. The first component deals with economic performance and contains 5 items while the second category deals with socio-environmental factors with the same number of items. All of the above tourism sustainable growth factors are significant and none of them are dropped because all the rotated factor loadings are above 0.4.



Graph 1: Critical Strategic Factors on Sustainable Tourism in Ethiopia

According to the Eigen value and variance (%) all the two components explain 80.821% of the variance, while 19.8 % of the variance is unexplained. From the two components, component 1 is found to be the most important explaining 51.428 % of the variance while component 2 explains only 29.392 % of the variance.

Graph 1 Scree plot explains the change in variation at each factor. The Scree plot suggests in the ten factor solution the two components contribute a larger part of the data, while other component numbers are contributing a little in the variation as we move to the right.

CRITICAL AND STRATEGIC SUCCESS FACTORS OF DESTINATION MANAGEMENT PROCESSES IN ETHIOPIA

National management process factors that ensure the success of tourism in Ethiopia were factor analyzed using Varimax with Kaiser Normalization method as follows. Data's collected using a 5 point rating scale on 22 factors was analyzed below.

Table 2 represents the factor loadings for each variable on the components after rotations. Each number represents the partial correlation between the item and the rotated factor. The components deals with destination organization, and coordination, destination marketing, human resource management, responsible strategic management and consists of related items under each grouping as indicated in the table. All of the destination management process factors are significant and none of them are dropped because all the rotated factor loadings are above 0. 4.

TABLE 2: CRITICAL STRATEGIC SUCCESS FACTORS FOR DESTINATION MANAGEMENT PROCESS IN ETHIOPIA

| Destination Management Processes Factors | | Eigen | Variation |
|--|----------|--------|-----------|
| | Loadings | Values | (%) |
| Component I | | 9.774 | 44.425 |
| Providing strategic directions | .924 | | |
| Formulated & implementing integrated destination strategies | .915 | | |
| Ensuring appropriate funding to sustain destination marketing organization | .858 | | |
| Determining relevant, viable & sustainable target markets | .851 | | |
| Putting mechanisms to preserve cultural integrity & authenticity | .825 | | |
| Packaging theming & routing current tourism attractions & experience & developing those with potential | .822 | | |
| Continuous market analysis | .664 | | |
| Ensuring appropriate destination marketing organizational all levels | .630 | | |
| Ensuring integrated promotion strategies(advertising,exhibitions,internet,workship) | .605 | | |
| Component II | | 3.001 | 13.642 |
| Promoting the importance of responsible tourism practices on the part of tourists, communities & the tourism | .892 | | |
| industry | | | |
| Incentivising tourism stakeholders who adhere to the principles of sustainable development | .873 | | |
| Putting mechanisms to protect the interest of local communities | .675 | | |
| Effective recruitment training & development of distribution marketing staff | .659 | | |
| Component III | | 2.457 | 11.169 |
| Implementing appropriate benchmarking, monitoring &evaluation mechanisms | .940 | | |
| Continuous coordination & cooperation between tourism stakeholders | .830 | | |
| Ensuring effective distribution & sales | .660 | | |
| Ensuring environmental & social impact assessments as a base for future tourism development | .482 | | |
| Component IV | | 1.976 | 8.983 |
| Implementing appropriate transformation strategies | .905 | | |
| Component V | | 1.711 | 7.777 |
| Developing an effective branding strategy for destination | .690 | | |
| Developing an effective positioning strategy for destination | .654 | | |
| Ensuring appropriate labor relation & negotiations strategies & processes | .237 | | |
| Component VI | | 1.009 | 4.585 |
| Providing appropriate career paths | .851 | | |
| Cumulative variance (%) | | | 90.581 |

Extraction Method: Principal Component Analysis.

Rotation Method: Varimax with Kaiser Normalization.

Rotation converged in 7 iterations.

According to the Eigen value and variance (%) all the six components explain 90.581% of the variance, while 19.42 % of the variance is unexplained. From the six components, component 1 is found to be the most important explaining 44.425 % of the variance while component six explains only 4.585 % of the variance.

∄igenvalue

Component Number

Graph 2: Destination Management Process in Ethiopia

The Scree plot explains the change in variation at each factor. The Scree plot suggests that the six factor solution contributes the larger part of the data and from component number 7 onwards, the eigenvalues are getting smaller and smaller with a little change in the variation contributed.

CRITICAL STRATEGIC SUCCESS FACTORS FOR FUTURE GROWTH AND SUSTAINABLE DEVELOPMENT OF TOURISM IN ETHIOPIA

TABLE 3: CRITICAL AND STRATEGIC FACTORS FOR FUTURE GROWTH AND SUSTAINABLE DEVELOPMENT

| Component I | | | |
|---|------|-------|--------|
| | | 5.449 | 30.270 |
| Exploiting new market opportunities & focusing on new market segments | .904 | | |
| Development of new airline alliances | .870 | | |
| Upgrading and further developing visitor services & facilities | .831 | | |
| Development of new attractions & experiences | .796 | | |
| Development of new tour routes & tour packages | .710 | | |
| Component II | | 4.234 | 23.523 |
| Provision of appropriate public transport systems , roads, airports, rail ports | .934 | | |
| Computerized reservation system | .930 | | |
| Market research & intelligence | .767 | | |
| Safety & security management | .636 | | |
| Customer care programmes | .631 | | |
| Component III | | 2.851 | 15.837 |
| Entrepreneurial support programmes | .884 | | |
| Community tourism awareness programmes | .817 | | |
| Integrated systems of information technology | .791 | | |
| Component III | | 2.208 | 12.265 |
| Responsible destination planning and resource usage | .930 | | |
| Road signage & information networks | .825 | | |
| Optimal utilization of the internet & other technology-based tools(CD-ROMs) | .666 | | |
| Skills training & education | .617 | | |
| Provision of appropriate infrastructure (water, electricity) | .408 | | |
| Cumulative variance (%) | | | 81.896 |

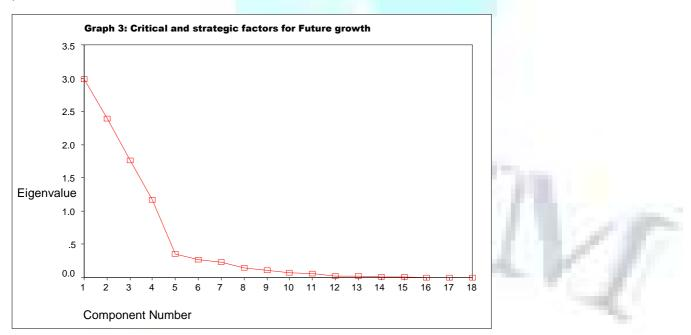
Extraction Method: Principal Component Analysis.

Rotation Method: Varimax with Kaiser Normalization.

Rotation converged in 6 iterations.

Table 3 represents the factor loadings for each variable on the components after rotations. Each number represents the partial correlation between the item and the rotated factor. The components deal with product and market development, infrastructure development and management, people development, system development and usage consists of related items under each grouping as indicated in the table.

All of the above destination management process factors are significant and none of them are dropped because all the rotated factor loadings are above 0. 4. According to the Eigen value and variance (%) all the six components explain 81.896% of the variance, while 18.04 % of the variance is unexplained. From the six components, component 1 is found to be the most important explaining 30.270 % of the variance while component three explains only 12.265 % of the variance. If we further analyze the table component wise, Component 1 is highly loaded on exploiting new market opportunities and focusing on new market segments and so followed by development of new airline alliances. Component 2 is highly loaded on provision of appropriate public transport systems, roads, airports, rail ports.



The Scree plot (graph 2) explains the change in variation at each factor. The Scree plot suggests that the three factor solution contributes the larger part of the data and from component number 4 onwards the eigenvalues are getting smaller and smaller with a little change in the variation contributed.

PROMOTION BUDGET AND REVENUE GENERATED BY TOURIST TRAFFIC IN ETHIOPIA

H₀: There is no significant relationship among promotion budget, tourist traffic and revenue generated from tourism marketing in Ethiopia. **CORRELATION AMONG PROMOTION BUDGET, TOURIST TRAFFIC AND REVENUE GENERATED FROM TOURISM**

TABLE 4: CORRELATION RETWEEN PROMOTION BLIDGET TOURIST TRAFFIC AND REVENUE GENERATED

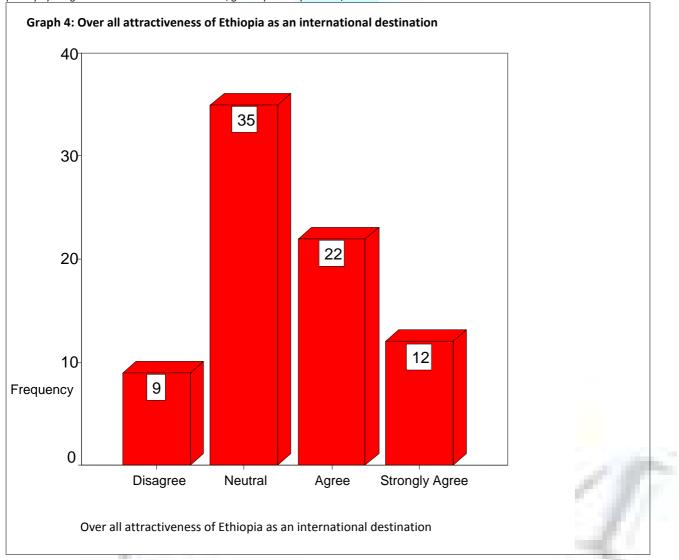
| | | Promotion Budget | Tourist Traffic | Revenue Generated |
|-------------------|---------------------|------------------|-----------------|-------------------|
| Promotion Budget | Pearson Correlation | 1 | 1.000(**) | 1.000(**) |
| | Sig. (2-tailed) | | | |
| | N | 78 | 78 | 78 |
| Tourist Traffic | Pearson Correlation | 1.000(**) | 1 | 1.000(**) |
| | Sig. (2-tailed) | | | |
| | N | 78 | 78 | 78 |
| Revenue Generated | Pearson Correlation | 1.000(**) | 1.000(**) | 1 |
| | Sig. (2-tailed) | | | |
| | N | 78 | 78 | 78 |

^{**} Correlation is significant at the 0.01 level (2-tailed).

There is a perfect positive correlation among Promotion Budget, Tourist Traffic and Revenue Generated. Thus, the hypothesis is rejected. However, promotion budget figure was confined to exhibition work only; for there is no consolidated data at a national level.

OVERALL AGREEMENTS ON ETHIOPIA AS ONE OF THE MOST ATTRACTIVE INTERNATIONAL DESTINATION

The over all attraction of Ethiopia as one of the most attractive international tourism destination; provided that the above critical strategic factors are given priority by the government and other stakeholders, given by the respondents, is consolidated here in under.



The above critical strategic success factors identified will make Ethiopia as one of the most attractive international tourist destination. 45 % of the respondents took a neutral stand, 28% agreed, while 15% strongly agreed and 12 % disagreed that these factors will make Ethiopia as one of the most attractive international destination.

NATIONAL TOURISM PROMOTION STRATEGIES USED BY THE ETHIOPIAN GOVERNMENT

The promotion strategies currently used by the Ethiopian government to promote the country are summarized as follows:

- 1. Tourist brochures and folders are principal tools available to government tourist office at federal and regional and destination levels(locals);
- Press releases;
- 3. Display materials which includes posters, cardboard stands, articles of handicrafts;
- 4. Exhibitions- participating in world tourism travel markets undertaken at international levels;
- 5. Web sites
- 6. Use of Ethiopian missions abroad to promote the country as an integral part of economic diplomacy;

Use of Ethiopian airline, one of the best airlines in Africa, to promote the country using magazines, flyers etc.

CONCLUSIONS

The critical strategic success factor to make Ethiopia as one of the most attractive tourist destination in the world was examined. Ideas on critical strategic success factors to make Ethiopia as one of the most attractive destinations were solicited from tourism organizations both private and public. This study examined critical success factors that make the country as one of the most competitive tourist destination from three broad perspectives which consisted of sustainable growth of tourism, destination management processes and future growth and sustainable development. The strategic critical success factors were analyzed using Varimax Kaiser Normalization. /Factor Analysis.

The sustainable growth of tourism in Ethiopia consists of economic and socio-environmental sub-factors. The questionnaires were developed to measure the economic performance of Ethiopia as an international tourism destination and the level of contribution of international tourism in meeting Ethiopia's social and environmental objectives on a 5-point rating scale, where, 1= not at all significant and 5 = absolutely significant. The result of the study showed two major components. The economic diamensions (component 1) explained 51.428 % of the variance while the socio-environmental diamensions (component 2) explained only 29.392 % of the variation with a cumulative effect 80.821%.

The destination management processes consisted of destination organization and co-ordination, destination marketing, human resource management, strategic destination management and lastly responsible management. The data collected was analyzed by using factor analysis (Varimax with Kaiser Normalization). The questionnaires were developed to measure the above destination managements processes on a 5-point rating scale, where, 1= not important and 5= extremely important. The result showed six components. Where component 1 resulted in 44.425% of the variation, component 6 showed in 4.585% of the variation within

The items within component 1 consisted of providing strategic directions, formulated and implementing integrated destination strategies, ensuring appropriate funding to sustain destination marketing organization, determining relevant, viable and sustainable target markets, putting mechanisms to preserve cultural integrity and authenticity, packaging theming and routing current tourism attractions and experience and developing those with potential, ensuring appropriate destination marketing organizational all levels, ensuring integrated promotion strategies advertising, exhibitions, internet and workshop.

The future growth and sustainable development consisted of product and market development, infrastructure development and management, people development, systems development and usage. Factor analysis with Varimax Kaiser Normalization was used to analyze the data. The questionnaires were developed to measure the above critical success factors related to future growth and sustainable development on a 5-point rating scale, where, 1= not important and 5= extremely important. The result showed six components. The future growth and sustainable development resulted in three major components. Component 1 is found to be the most important explaining 30.270 % of the variance while component 3 explains only 12.265 % of the variance with a cumulative variation of 81.896. Further analysis of the table discloses Component 1 as highly loaded on exploiting new market opportunities and focusing on new market segments and so followed by development of new airline alliances, while Component 2 is highly loaded on provision of appropriate public transport systems, roads, airports, rail ports. The above critical strategic success factors identified will make Ethiopia as one of the most attractive international tourist destination. 45 % of the respondents took a neutral stand, 28% agreed while 15% strongly agreed and 12 % disagreed that these factors will make Ethiopia as one of the most attractive international destination. The result of the study demonstrated that there is a lot to be done to make the country as one of the most attractive destination for tourists for the major percentage of respondents were taking a neutral stand.

The relationship between promotion budget and tourism traffic and revenue generated from tourism was examined using correlation analysis (Pearson correlation). The result showed a perfect correlation among the three variables (promotion budget, tourist traffic and revenue generated). The main promotional strategies used by the Ethiopian Government to promote tourism in Ethiopia included the following. Tourist brochures and folders are principal tools available in every government tourist office at federal and regional levels as well as at destination levels (locals); press releases; display materials which includes posters, cardboard stands, articles of handicrafts; exhibitions- participating in world tourism travel markets undertaken at international levels; Ethiopian Tourism commission web sites; use of Ethiopian missions abroad to promote the country as an integral part of economic diplomacy and use of Ethiopian airline, one of the best airline in Africa, to promote the country using magazines, flyers, etc.

REFERENCES

- Buhalis, D. (2000), "Marketing the competitiveness destination of the future", Tourism Management, Vol. 21 No. 3, pp. 97-116.
- Dwyer, L. (2001), "Destination competitiveness: development of a model with application to Australia and the Republic of Korea, Unpublished Report, University of Western Sydney, Sydney.
- Fakey, P.C. and Crompton, J.L. (1991), "Image differences between prospective first -time and repeat visitors to the lower Rio Grande valley", Journal of Travel Research, Vol.30 No.2, pp.10-16.
- Hancock, G. (1994), The Beauty of Historic Ethiopia, Camerapix Publishers Ltd., Nairobi, Kenya, pp. 74-103, 90 100.
- Hancock, G., Pankhrust, R. and Willets, D. (1997), Under Ethiopian Skies, Camerapix Publishers Ltd., Nairobi, Kenya, pp. 65-68, 90-95.
- Hardaker, M. and Ward, B.J. (1987), "Getting things done", Harvard Business Review, Vol.65 No.2, pp.112-120. 6.
- 7. Hassen, S.S. (2000), "Determinants of market competitiveness in an environmentally sustainable tourism industry", Journal of Travel Research, Vol. 38 No.
- 8. http://www.csa.gov.et central statistics office of the Federal Democratic Republic of Ethiopia
- Jenster, P. (1987), "Using critical success factors in planning", Long Range Planning, Vol.20 No.4, pp.102-109.
- Jonker J.A., Heath, E.T. and du Toit, C.M. (2004), "Identification of management process critical success factors for South Africa as a tourism destination", 10. Southern African Business Review, Vol.8 No. 2, pp.1-15.
- 11. Kaplan, R.S. and Norton, D.P. (1996), Translating Strategy into Action: The Balanced Scorecard, Harvard Business School Press, Boston.
- Kim, H. (1998), "Perceived attractiveness of Korean destinations", "Annals of Tourism Research, Vol. 25 No. 3, pp.340-367.
- 13. Kim, S. and Yoon, Y. (2003), "The hierarchical effects of effective and cognitive components on the tourism destination image", Journal of Travel & Tourism Marketing, Vol. 14 No. 20, pp. 1-22.
- 14. Lynch, R. (2000), *Corporate Strategy* (2nd ed.), Prentice Hall, London.
- World fact book (2007), country profiles
- 16. World Travel and Tourism Council (2001), "Competitiveness Monitor", WTTC, London.

REQUEST FOR FEEDBACK

Dear Readers

At the very outset, International Journal of Research in Commerce, IT and Management (IJRCM) acknowledges & appreciates your efforts in showing interest in our present issue under your kind perusal.

I would like to request you to supply your critical comments and suggestions about the material published in this issue as well as on the journal as a whole, on our E-mails i.e. infoijrcm@gmail.com or info@ijrcm.org.in for further improvements in the interest of research.

If you have any queries please feel free to contact us on our E-mail infoijrcm@gmail.com.

I am sure that your feedback and deliberations would make future issues better – a result of our joint effort.

Looking forward an appropriate consideration.

With sincere regards

Thanking you profoundly

Academically yours

Sd/-

Co-ordinator

ABOUT THE JOURNAL

In this age of Commerce, Economics, Computer, I.T. & Management and cut throat competition, a group of intellectuals felt the need to have some platform, where young and budding managers and academicians could express their views and discuss the problems among their peers. This journal was conceived with this noble intention in view. This journal has been introduced to give an opportunity for expressing refined and innovative ideas in this field. It is our humble endeavour to provide a springboard to the upcoming specialists and give a chance to know about the latest in the sphere of research and knowledge. We have taken a small step and we hope that with the active cooperation of like-minded scholars, we shall be able to serve the society with our humble efforts.

Our Other Fournals





