# INTERNATIONAL JOURNAL OF RESEARCH IN COMMERCE & MANAGEMENT



A Monthly Double-Blind Peer Reviewed (Refereed/Juried) Open Access International e-Journal - Included in the International Serial Directories

Indexed & Listed at:

Ulrich's Periodicals Directory ©, ProQuest, U.S.A., EBSCO Publishing, U.S.A., Cabell's Directories of Publishing Opportunities, U.S.A

The American Economic Association's electronic bibliography, EconLit, U.S.A.

Index Copernicus Publishers Panel, Poland with IC Value of 5.09 & number of libraries all around the world.

Circulated all over the world & Google has verified that scholars of more than 4700 Cities in 180 countries/territories are visiting our journal on regular basis.

# **CONTENTS**

Sr. No.	TITLE & NAME OF THE AUTHOR (S)	Page No.
1.	A STUDY ON SELF HELP GROUPS IN KARNATAKA	1
1.	DR. RASHMIRANI AGNIHOTRI H.R & DR. K.S MALIPATIL	-
2.	ROLE OF TALENT MANAGEMENT IN ACHIEVING THE GOALS AND OBJECTIVES OF BANKING	6
	SECTOR IN INDIA - WITH REFERENCE TO NOIDA REGION	
	SANGEETA RANI & PRABHAT SRIVASTAVA	
3.	PROBLEMS OF MICRO ENTREPRENEURS IN CHITTOOR DISTRICT	8
	P.VENKATADRI REDDY & DR. HAMPANNA	
4.	MAKE IN INDIA: OPPORTUNITIES AND CHALLENGES IN DEFENCE SECTOR	13
	AZHAR SHAIKH, DR. UTTAM KINANGE & ARTHUR FERNANDES	
5.	MICROINSURANCE: WAY AHEAD TO TAP RURAL INSURANCE MARKETS	16
	DR. N. SUMAN KUMAR	
6.	GO GREEN WITH GREEN HUMAN RESOURCE MANAGEMENT PRACTICES	19
	RIZWANA KHURSHID & MUSHTAQ A DARZI	
7.	ORGANIZATIONAL COMMITMENT AND ORGANIZATIONAL EFFECTIVENESS	22
	DR. DAVINDER SHARMA	
8.	NEXUS BETWEEN REMITTANCE INFLOW AND HUMAN DEVELOPMENT IN NEPAL	29
	SURAJ GAUDEL	
9.	PERFORMANCE ANALYSIS OF SELECTED MICROFINANCE INSTITUTIONS IN INDIA	34
	S. RADHIKA & DR. P. KANCHANA DEVI	
10.	A STUDY ON WORK LIFE BALANCE OF WOMEN FACULTY IN PRIVATE COLLEGES WITH SPECIAL	38
	REFERENCE TO NAMAKKAL DISTRICT	
	DR. K. GIRIJA	
11.	BUSINESS-TO-CONSUMER (B2C) e-COMMERCE: A SURVEY	43
	YOGITA SHARMA	
12.	AGRO BASED INDUSTRY: A WAY OF BALANCING INDIAN ECONOMY	47
12	DR. BANESWAR KAPASI IMPACT AND CHALLENGES OF IMPLEMENTATION OF GST ON INDIAN ECONOMY	40
13.	VANDANA SHARMA	49
14.	A COMPARATIVE STUDY AMONG PRIVATE AND PUBLIC SECTOR EMPLOYEES ABOUT	52
14.	RETIREMENT FINANCIAL LITERACY, KERALA	52
	ASWATHY MOHAN	
15.	ECONOMETRIC MODELING OF THE IMPACTS OF SHIPPING ON NIGERIAN ECONOMY	58
	THEOPHILUS C NWOKEDI, DR. L.I. OKOROJI & CHINEMEREM C. IGBOANUSI	30
16.	WHY SHOULD BUSINESSMEN BE ETHICAL?	62
	BILAL AHMAD RATHER	-
<b>17</b> .	IMPACT OF GLOBALIZATION ON INDIAN AGRICULTURE	65
	INDRA BANSAL	
18.	A COMPARATIVE STUDY OF INDIA AND CHINA ECONOMIC RELATION WITH SPECIAL	68
	REFERENCE TO STOCK MARKET IN THE 21st CENTURY	
	JOHN MANG MUAN LIAN ZOU	
19.	ANALYSIS USING CAMEL MODEL: EVIDENCE FROM LARGE COMMERCIAL BANKS IN TANZANIA	71
	JANETH N. ISANZU	
20.	THE GAP OF HOSPITAL SERVICE PERFORMANCE BY USING SERVICE QUALITY ANALYSIS	76
	MUSTAFA HERMANTO	
	REQUEST FOR FEEDBACK & DISCLAIMER	80

## CHIEF PATRON

#### PROF. K. K. AGGARWAL

Chairman, Malaviya National Institute of Technology, Jaipur
(An institute of National Importance & fully funded by Ministry of Human Resource Development, Government of India)
Chancellor, K. R. Mangalam University, Gurgaon
Chancellor, Lingaya's University, Faridabad
Founder Vice-Chancellor (1998-2008), Guru Gobind Singh Indraprastha University, Delhi
Ex. Pro Vice-Chancellor, Guru Jambheshwar University, Hisar

# FOUNDER PATRON

#### LATE SH. RAM BHAJAN AGGARWAL

Former State Minister for Home & Tourism, Government of Haryana Former Vice-President, Dadri Education Society, Charkhi Dadri Former President, Chinar Syntex Ltd. (Textile Mills), Bhiwani

### FORMER CO-ORDINATOR

DR. S. GARG

Faculty, Shree Ram Institute of Business & Management, Urjani

# <u>ADVISORS</u>

PROF. M. S. SENAM RAJU

Director A. C. D., School of Management Studies, I.G.N.O.U., New Delhi

PROF. M. N. SHARMA

Chairman, M.B.A., Haryana College of Technology & Management, Kaithal

PROF. S. L. MAHANDRU

Principal (Retd.), Maharaja Agrasen College, Jagadhri

## EDITOR.

PROF. R. K. SHARMA

Professor, Bharti Vidyapeeth University Institute of Management & Research, New Delhi

# CO-EDITOR

DR. BHAVET

Faculty, Shree Ram Institute of Engineering & Technology, Urjani

# EDITORIAL ADVISORY BOARD

DR. RAJESH MODI

Faculty, Yanbu Industrial College, Kingdom of Saudi Arabia

**PROF. SANJIV MITTAL** 

University School of Management Studies, Guru Gobind Singh I. P. University, Delhi

**PROF. ANIL K. SAINI** 

Chairperson (CRC), Guru Gobind Singh I. P. University, Delhi

#### **DR. SAMBHAVNA**

Faculty, I.I.T.M., Delhi

#### DR. MOHENDER KUMAR GUPTA

Associate Professor, P. J. L. N. Government College, Faridabad

#### DR. SHIVAKUMAR DEENE

Asst. Professor, Dept. of Commerce, School of Business Studies, Central University of Karnataka, Gulbarga

## ASSOCIATE EDITORS

#### **PROF. NAWAB ALI KHAN**

Department of Commerce, Aligarh Muslim University, Aligarh, U.P.

#### **PROF. ABHAY BANSAL**

Head, Department of I.T., Amity School of Engineering & Technology, Amity University, Noida

**PROF. V. SELVAM** 

SSL, VIT University, Vellore

**PROF. N. SUNDARAM** 

VIT University, Vellore

#### DR. PARDEEP AHLAWAT

Associate Professor, Institute of Management Studies & Research, Maharshi Dayanand University, Rohtak

#### DR. S. TABASSUM SULTANA

Associate Professor, Department of Business Management, Matrusri Institute of P.G. Studies, Hyderabad

#### **DR. JASVEEN KAUR**

Asst. Professor, University Business School, Guru Nanak Dev University, Amritsar

## FORMER TECHNICAL ADVISOR

#### **AMITA**

Faculty, Government M. S., Mohali

## FINANCIAL ADVISORS

#### **DICKIN GOYAL**

Advocate & Tax Adviser, Panchkula

#### NEENA

Investment Consultant, Chambaghat, Solan, Himachal Pradesh

# LEGAL ADVISORS

#### JITENDER S. CHAHAL

Advocate, Punjab & Haryana High Court, Chandigarh U.T.

#### **CHANDER BHUSHAN SHARMA**

Advocate & Consultant, District Courts, Yamunanagar at Jagadhri

# SUPERINTENDENT

SURENDER KUMAR POONIA

Nationality

### CALL FOR MANUSCRIPTS

We invite unpublished novel, original, empirical and high quality research work pertaining to recent developments & practices in the areas of Computer Science & Applications; Commerce; Business; Finance; Marketing; Human Resource Management; General Management; Banking; Economics; Tourism Administration & Management; Education; Law; Library & Information Science; Defence & Strategic Studies; Electronic Science; Corporate Governance; Industrial Relations; and emerging paradigms in allied subjects like Accounting; Accounting Information Systems; Accounting Theory & Practice; Auditing; Behavioral Accounting; Behavioral Economics; Corporate Finance; Cost Accounting; Econometrics; Economic Development; Economic History; Financial Institutions & Markets; Financial Services; Fiscal Policy; Government & Non Profit Accounting; Industrial Organization; International Economics & Trade; International Finance; Macro Economics; Micro Economics; Rural Economics; Co-operation; Demography: Development Planning; Development Studies; Applied Economics; Development Economics; Business Economics; Monetary Policy; Public Policy Economics; Real Estate; Regional Economics; Political Science; Continuing Education; Labour Welfare; Philosophy; Psychology; Sociology; Tax Accounting; Advertising & Promotion Management; Management Information Systems (MIS); Business Law; Public Responsibility & Ethics; Communication; Direct Marketing; E-Commerce; Global Business; Health Care Administration; Labour Relations & Human Resource Management; Marketing Research; Marketing Theory & Applications; Non-Profit Organizations; Office Administration/Management; Operations Research/Statistics; Organizational Behavior & Theory; Organizational Development; Production/Operations; International Relations; Human Rights & Duties; Public Administration; Population Studies; Purchasing/Materials Management; Retailing; Sales/Selling; Services; Small Business Entrepreneurship; Strategic Management Policy; Technology/Innovation; Tourism & Hospitality; Transportation Distribution; Algorithms; Artificial Intelligence; Compilers & Translation; Computer Aided Design (CAD); Computer Aided Manufacturing; Computer Graphics; Computer Organization & Architecture; Database Structures & Systems; Discrete Structures; Internet; Management Information Systems; Modeling & Simulation; Neural Systems/Neural Networks; Numerical Analysis/Scientific Computing; Object Oriented Programming; Operating Systems; Programming Languages; Robotics; Symbolic & Formal Logic; Web Design and emerging paradigms in allied subjects.

Anybody can submit the soft copy of unpublished novel; original; empirical and high quality research work/manuscript anytime in M.S. Word format after preparing the same as per our GUIDELINES FOR SUBMISSION; at our email address i.e. infoijrcm@gmail.com or online by clicking the link online submission as given on our website (FOR ONLINE SUBMISSION, CLICK HERE).

GUIDELINES FOR SUBMISSION (	OF MANUSCRIPT
COVERING LETTER FOR SUBMISSION:	
	DATED:
THE EDITOR	
IJRCM	
Subject: SUBMISSION OF MANUSCRIPT IN THE AREA OF	
(e.g. Finance/Mkt./HRM/General Mgt./Engineering/Economics/Computer/specify)	/IT/ Education/Psychology/Law/Math/other, please
<u> </u>	
DEAR SIR/MADAM	
Please find my submission of manuscript entitled 'of your journals.	
I hereby affirm that the contents of this manuscript are original. Furthermore fully or partly, nor is it under review for publication elsewhere.	e, it has neither been published elsewhere in any language
I affirm that all the co-authors of this manuscript have seen the submitted ver of names as co-authors.	rsion of the manuscript and have agreed to their inclusior
Also, if my/our manuscript is accepted, I agree to comply with the formalitie discretion to publish our contribution in any of its journals.	es as given on the website of the journal. The Journal has
NAME OF CORRESPONDING AUTHOR	:
Designation	:
Institution/College/University with full address & Pin Code	:
Residential address with Pin Code	:
Mobile Number (s) with country ISD code	:
Is WhatsApp or Viber active on your above noted Mobile Number (Yes/No)	:
Landline Number (s) with country ISD code	:
E-mail Address	:
Alternate E-mail Address	

#### NOTES:

- a) The whole manuscript has to be in **ONE MS WORD FILE** only, which will start from the covering letter, inside the manuscript. <u>pdf.</u> version is liable to be rejected without any consideration.
- b) The sender is required to mention the following in the SUBJECT COLUMN of the mail:
  - **New Manuscript for Review in the area of** (e.g. Finance/Marketing/HRM/General Mgt./Engineering/Economics/Computer/IT/Education/Psychology/Law/Math/other, please specify)
- c) There is no need to give any text in the body of mail, except the cases where the author wishes to give any **specific message** w.r.t. to the manuscript.
- d) The total size of the file containing the manuscript is expected to be below 1000 KB.
- e) Abstract alone will not be considered for review and the author is required to submit the complete manuscript in the first instance.
- f) The journal gives acknowledgement w.r.t. the receipt of every email within twenty four hours and in case of non-receipt of acknowledgment from the journal, w.r.t. the submission of manuscript, within two days of submission, the corresponding author is required to demand for the same by sending a separate mail to the journal.
- g) The author (s) name or details should not appear anywhere on the body of the manuscript, except the covering letter and the cover page of the manuscript, in the manner as mentioned in the guidelines.
- MANUSCRIPT TITLE: The title of the paper should be bold typed, centered and fully capitalised.
- 3. AUTHOR NAME (S) & AFFILIATIONS: Author (s) name, designation, affiliation (s), address, mobile/landline number (s), and email/alternate email address should be given underneath the title.
- 4. ACKNOWLEDGMENTS: Acknowledgements can be given to reviewers, guides, funding institutions, etc., if any.
- 5. **ABSTRACT**: Abstract should be in **fully italicized text**, ranging between **150** to **300 words**. The abstract must be informative and explain the background, aims, methods, results & conclusion in a **SINGLE PARA**. **Abbreviations must be mentioned in full**.
- 6. **KEYWORDS**: Abstract must be followed by a list of keywords, subject to the maximum of **five**. These should be arranged in alphabetic order separated by commas and full stop at the end. All words of the keywords, including the first one should be in small letters, except special words e.g. name of the Countries, abbreviations.
- 7. **JEL CODE**: Provide the appropriate Journal of Economic Literature Classification System code (s). JEL codes are available at www.aeaweb.org/econlit/jelCodes.php, however, mentioning JEL Code is not mandatory.
- 8. **MANUSCRIPT**: Manuscript must be in <u>BRITISH ENGLISH</u> prepared on a standard A4 size <u>PORTRAIT SETTING PAPER</u>. It should be free from any errors i.e. grammatical, spelling or punctuation. It must be thoroughly edited at your end.
- 9. **HEADINGS**: All the headings must be bold-faced, aligned left and fully capitalised. Leave a blank line before each heading.
- 10. **SUB-HEADINGS**: All the sub-headings must be bold-faced, aligned left and fully capitalised.
- 11. MAIN TEXT:

#### THE MAIN TEXT SHOULD FOLLOW THE FOLLOWING SEQUENCE:

INTRODUCTION

**REVIEW OF LITERATURE** 

**NEED/IMPORTANCE OF THE STUDY** 

STATEMENT OF THE PROBLEM

**OBJECTIVES** 

**HYPOTHESIS (ES)** 

RESEARCH METHODOLOGY

RESULTS & DISCUSSION

**FINDINGS** 

RECOMMENDATIONS/SUGGESTIONS

CONCLUSIONS

LIMITATIONS

SCOPE FOR FURTHER RESEARCH

REFERENCES

APPENDIX/ANNEXURE

The manuscript should preferably range from 2000 to 5000 WORDS.

- 12. **FIGURES & TABLES**: These should be simple, crystal **CLEAR**, **centered**, **separately numbered** & self explained, and **titles must be above the table/figure**. **Sources of data should be mentioned below the table/figure**. *It should be ensured that the tables/figures are referred* to from the main text.
- 13. **EQUATIONS/FORMULAE:** These should be consecutively numbered in parenthesis, horizontally centered with equation/formulae number placed at the right. The equation editor provided with standard versions of Microsoft Word should be utilised. If any other equation editor is utilised, author must confirm that these equations may be viewed and edited in versions of Microsoft Office that does not have the editor.
- 14. ACRONYMS: These should not be used in the abstract. The use of acronyms is elsewhere is acceptable. Acronyms should be defined on its first use in each section: Reserve Bank of India (RBI). Acronyms should be redefined on first use in subsequent sections.
- 15. **REFERENCES:** The list of all references should be alphabetically arranged. *The author (s) should mention only the actually utilised references in the preparation of manuscript* and they are supposed to follow Harvard Style of Referencing. Also check to make sure that everything that you are including in the reference section is duly cited in the paper. The author (s) are supposed to follow the references as per the following:
- All works cited in the text (including sources for tables and figures) should be listed alphabetically.
- Use (ed.) for one editor, and (ed.s) for multiple editors.
- When listing two or more works by one author, use --- (20xx), such as after Kohl (1997), use --- (2001), etc, in chronologically ascending
  order.
- Indicate (opening and closing) page numbers for articles in journals and for chapters in books.
- The title of books and journals should be in italics. Double quotation marks are used for titles of journal articles, book chapters, dissertations, reports, working papers, unpublished material, etc.
- For titles in a language other than English, provide an English translation in parenthesis.
- Headers, footers, endnotes and footnotes should not be used in the document. However, you can mention short notes to elucidate
  some specific point, which may be placed in number orders after the references.

#### PLEASE USE THE FOLLOWING FOR STYLE AND PUNCTUATION IN REFERENCES:

#### **BOOKS**

- Bowersox, Donald J., Closs, David J., (1996), "Logistical Management." Tata McGraw, Hill, New Delhi.
- Hunker, H.L. and A.J. Wright (1963), "Factors of Industrial Location in Ohio" Ohio State University, Nigeria.

#### **CONTRIBUTIONS TO BOOKS**

 Sharma T., Kwatra, G. (2008) Effectiveness of Social Advertising: A Study of Selected Campaigns, Corporate Social Responsibility, Edited by David Crowther & Nicholas Capaldi, Ashgate Research Companion to Corporate Social Responsibility, Chapter 15, pp 287-303.

#### **JOURNAL AND OTHER ARTICLES**

• Schemenner, R.W., Huber, J.C. and Cook, R.L. (1987), "Geographic Differences and the Location of New Manufacturing Facilities," Journal of Urban Economics, Vol. 21, No. 1, pp. 83-104.

#### **CONFERENCE PAPERS**

• Garg, Sambhav (2011): "Business Ethics" Paper presented at the Annual International Conference for the All India Management Association, New Delhi, India, 19–23

#### **UNPUBLISHED DISSERTATIONS**

Kumar S. (2011): "Customer Value: A Comparative Study of Rural and Urban Customers," Thesis, Kurukshetra University, Kurukshetra.

#### **ONLINE RESOURCES**

Always indicate the date that the source was accessed, as online resources are frequently updated or removed.

#### WEBSITES

Garg, Bhavet (2011): Towards a New Gas Policy, Political Weekly, Viewed on January 01, 2012 http://epw.in/user/viewabstract.jsp

#### ANALYSIS USING CAMEL MODEL: EVIDENCE FROM LARGE COMMERCIAL BANKS IN TANZANIA

# JANETH N. ISANZU STUDENT SCHOOL OF MANAGEMENT WUHAN UNIVERSITY OF TECHNOLOGY P.R.CHINA

#### **ABSTRACT**

The health of any nation is closely related to the soundness of its banking system which is the result of effective and efficient management complying with rules, regulations and policies of the government and sound financial management principles. This paper set out to analyse the soundness of large commercial banks operating in Tanzania for the period of 2006-2011. The aim is to apply CAMEL approach to evaluate the capital adequacy, Asset quality, Management efficiency, Earnings and Liquidity. The application of CAMEL model to major Tanzania financial institutions allows us to obtain a ranking of banks. We applied equity to total asset ratio for the analyse of capital adequacy, loan and advances to total asset for the analyse of assets quality, return on equity for analysing management quality, return on assets to analyse earnings and liquidity asset to total assets ratio to analyse liquidity of banks.

#### **KEYWORDS**

CAMEL approach, large banks, Tanzania.

#### INTRODUCTION

ank in today's world play a very important role in maintaining the stability and the economy of the nation, apart from the main function of just being used for deposit of money it acts as an intermediary to serve the economy. Therefore, the health and soundness of banks is very crucial to ensure economic development of any country. A strong financial system with competitive environment promotes investment by financing productive business opportunities, mobilizing savings, efficiently allocating resources and makes easy the trade of goods and services. Banking system as a main engine of financial system plays a very important role in the economic life of the nation.

In the last two decades, The Tanzanian banking sector has gone through series of financial reforms which includes liberalization of the business to foreign banks, privatization and listing bank shares, these reforms has come with positive allowing diversifications into intermediary business beyond the traditional deposit and loan activities. In the meantime, the changing structures of the banking sector and the favorable economic condition in the recent decade have promoted the development of the commercial banks.

In a developing country such as Tanzania where the capital market is still underutilized the banking system as a whole play a crucial role in the progress of economic development like heart in the economic structure and the Capital provided by it for industry, agriculture and allied activities is like blood in it. .A profitable and sound banking sector is at a better point to endure adverse upsets and adds performance in the financial system (Athanasoglou et al., 2008)

#### PROBLEM STATEMENT

Banking sector in Tanzania is one of the rapidly expanding industries. Every bank is trying to enhance overall performance and maximize value to be ready to absorb any shocks and to obtain competitive advantage and sustainability in financial system. This study will identify and evaluate the financial ratios that contribute to the financial soundness and health of large commercial banks that operate in Tanzania.

#### AIM OF THE STUDY

The aim of this research is to evaluate and rank the financial soundness of large commercial banks operating in Tanzania by using financial ratio from CAMEL rating framework for a period of 2006 to 2011.

#### **OBJECTIVES OF THE STUDY**

Primary objective of this study is to give the answers of following questions.

- 1. What are the financial ratios from CAMEL framework of large commercial banks in Tanzania from 2006 to 2011?
- 2. What are the position of the banks in terms of ranking of the best performer and the least performer of large commercial banks in Tanzania from 2006 to 2011?

#### SIGNIFICANCE OF THE STUDY

This study is not only helpful for the bank managers but also valuable for other stakeholders such as depositors, government, investors and other financial institutions.

Health and soundness of banks is important to investors, depositor's, regulators as they are interested on how their interest is being protected. For Regulators of banks are interested in protection the banking system and they are protecting the confidence of public. Other stakeholder can also get benefit from this study to know that how banks are performing and decide which bank is suitable for investing.

From the managerial perspectives, it is important to evaluate bank performance especially large ones in order to be able to detect and control problems to avoid bank failure in the long run, the good news also in evaluating the banks and compare with others helps in the determining ratios associated with success and competitive advantage to outline the actions that can move forward the performance of banks.

#### LITERATURE REVIEW

Many scholars from different countries have analyzed the soundness of banks using different kind of ratio and come out with different kind of results. Kumbirai and Webb (2010) examined the performance of South Africa's five largest commercial banks for the year 2005 – 2009. The study used financial ratios to measure the profitability, liquidity and credit quality. The results revealed an improvement in the bank performance in terms of profitability, liquidity, and credit quality from 2005 to 2007.

In another study done by Gupta and Kaur (2008) using CAMEL model they examined the performance of banks in India and ranking them., also in similar manner Gupta (2008) analyzed the performance of 30 Indian private banks using CAMEL Model for the period 2003-2007 and gave rating to top five and bottom five banks. Jha and Hui (2012) in Nepal using 18 commercial banks applied CAMEL to compare the financial performance of different structured banks. The study involved was from the years 2005 - 2010. The analysis was based mainly on the descriptive financial analysis to describe, measure, compare, and classify the financial situations. The results revealed that ROA of public sector banks were higher than those of joint venture and domestic public banks. Moreover, the values determined for the financial ratios discovered that joint venture and domestic public banks were also not so strong in Nepal to manage the possible large-scale shock to their balance sheet.

On the other hand, Mishra (2012) conducted a similar kind of study to analyzed the performance of different Indian public and private sector banks over the decade 2000-2011 using CAMEL approach and found that private sector banks are at the top of the list, with their performances in terms of soundness being the best. This also can be shown in Mishra and Aspal (2013) evaluated the performance and financial soundness of State Bank Group using CAMEL approach and rated different banks using through Capital adequacy, Asset quality Management efficiency, Earning Quality, and Liquidity.

In more recently study Ferrouhi (2014) analyzed the performance of major Moroccan financial institutions for the period 2001-2011 using CAMEL approach. financial ratio was used for each of capital adequacy, assets quality, management quality, earning ability, and liquidity position measures. The results from the study measurements on six Moroccan institutions indicated that all the six banks did well over the period of study. Furthermore, findings were based on ranking the average of each ratio, showed that some banks performed better than others.

In India a study was conducted by Gupta (2014) to examine the performance of public sector banks. The study adopted CAMEL approach for a five-year period 2009-2013. The results showed that there is a statistically significant difference between the camel ratios of all the public sector banks in India. Therefore, the overall performance of public sector banks is different.

#### **RESEARCH METHODOLOGY**

The purpose of this paper is to analyse the performance of large banks commercial banks operating in Tanzania for the period 2006-2011 using CAMEL approach, to evaluate the bank's capital adequacy, asset quality, management, earnings and liquidity and to rank the banks. To do this, we first define different ratios used to evaluate banks capital adequacy, asset quality, management, earnings and liquidity.

According to literature review above, we use in the present study following ratios to evaluate capital adequacy, asset quality, management, earnings and liquidity:

It is a measure of a bank's financial strength, the ability of the banks to provide capital when the need arises in terms of its ability to withstand operational and abnormal losses. Adequate bank capital show ability of bank to handle losses and to reduce bank risks by acting as a buffer (Zhong, 2007). It expresses the proportion of total assets financed by the bank's equity capital. High equity to asset ratio reflects the low need to external funding. The ratio used for this study is Capital Adequacy =Total equity (TE) / total assets (TA)

#### **ASSET QUALITY**

Asset of banks mainly composed of loans and advances as the main source of income and are expected to have a positive impact on bank performance. The ratio used It is the ratio of Total Loan, advances and financing to Total Asset, this ratio determines the degree of use of asset in term of Loan. As Loan is the main source of bank's income and is also expected to have positive impact on profit, the higher this ratio, the more profitable the bank is in a stable economy and the worst on the other hand when the borrowers fall to pay their promises.

Other things constant, the more deposits are transformed into loans, the higher the interest margin and profits. to reduce non-performing assets and extent of weak assets can be analyzed to assess bank's asset quality (Brickwork, 2009).

Asset Quality=Total loans and advances (TL&A) / total assets (TA)

(2)

#### MANAGEMENT

This measures the capability of the management of a bank to position its resources and utilize the facilities in the bank productively and in the process reduce costs and maximize profit It is a measure of the profitability of a bank. In calculation of this ratio, Profit after tax is expressed as a percentage of equity.

ROE= profit after tax/total equity

(3)

#### **EARNINGS**

This is measured by return on asset (ROA) ratio exposes the earning capacity of profit by using total assets. The higher ratio indicates the efficient use of assets to generate more profit. The low ratio might indicate that a bank has invested too much money in its assets.

ROA= profit after tax/total Asset

(4)

#### LIQUIDITY

This is the ability of banks to withstand deposit withdraw and have adequacy liquidity sources for use without affecting the operation of the bank the availability of assets readily to be turn into cash without undue loss, access to money markets and other sources of funding, the level of diversification of funding sources. The higher this ratio is, the stronger is a position of a bank to absorb liquidity shocks.

Liquidity=Liquidity asset/total assets

(5)

#### **RESULTS AND DISCUSSION**

#### **CAPITAL ADEQUACY**

TABLE - 1: TOTAL EQUITY TO TOTAL ASSET

serial	Banks	2006	2007	2008	2009	2010	2011	AVERAGE	Rank
1	Barclays	8	11	10	12	12	10	9.857	4
2	Citibank	9	14	41	24	21	15	15.71	1
3	CRDB	8	9	10	11	10	9	9	6
4	Exim	8	8	13	11	11	11	9.714	5
5	NBC	10	11	12	13	10	10	10.286	3
6	NMB	11	11	12	12	11	13	10.857	2
7	Stan Chart	7	13	9	11	11	11	9.714	5
8	Stanbic	10	8	11	11	11	11	9.714	5

Source: compiled Annual reports from 2006-2011

FIGURE - 1: TOTAL EQUITY TO TOTAL ASSETS

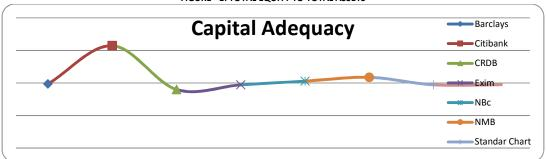


Table-1 and figure -1 are representing the bank's Capital adequacy of commercial banks for the period of 2006-2011. The results of figure-1 clearly show that Citibank has larger capital adequacy than other commercial banks. From the above table we can see that Citibank Bank's capital adequacy ratio is (15.714) which

is highest amongst so it ranks number one among the selected 8 large bank followed by NMB with (10.857) and NBC in the third position (10.286) and CRDB bank's capital adequacy ratio is (9) which is the lowest. According to above CAR most of the private banks are performing well better compare than public bank.

ASSET QUALITY RATIO

**TABLE - 2: LOAN AND ADVANCE TO TOTAL ASSET** 

serial	Banks	2006	2007	2008	2009	2010	2011	AVERAGE	RANKS
1	Barclays	59	46	54	54	43	42	43.429	3
2	Citibank	14	21	43	31	18	19	21.714	8
3	CRDB	45	51	58	51	49	53	44.714	2
4	Exim	46	43	42	44	48	50	39.857	5
5	NBc	44	48	59	52	48	45	43.143	4
6	NMB	17	30	41	40	41	52	32.429	7
7	Stan Chart	78	51	51	41	43	51	45.857	1
8	Stanbic	47	26	41	36	50	59	37.857	6

Source: compiled Annual reports from 2006-2011

FIGURE - 2: LOAN AND ADVANCE TO TOTAL ASSET

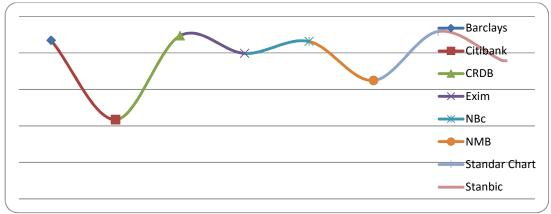


Table-2 and figure -2 are representing the Asset quality of commercial banks for the period of 2006-2011. The higher the ratio the more the risk the bank as it express high credit level and this can affect profit is as loans are the source of banks income. The results clearly reveal that Stanchart (45.857) bank limited have larger ratio of loan and advance to total asset than other commercial banks followed by CRDB (44.714) that is Barclays (43.429) banks. Citibank is the one with the lowest (21.714) loan advance to total asset than all commercial banks

#### MANAGEMENT EFFICIENCY

**TABLE - 3: PROFIT AFTER TAX TO TOTAL EQUITY** 

TABLE STITE THE TAKE TO TOTAL EQUIT									
serial	Banks	2006	2007	2008	2009	2010	2011	AVERAGE	RANK
1	Barclays	10.4	25.9	0.2	-8	-6.1	0.3	4.1	8
2	Citibank	45.7	36.4	26.3	25.5	21.3	18	25.6	3
3	CRDB	38.2	42.9	33	26.3	21.6	15.2	26.171	2
4	Exim	36.8	32.8	22.8	22.4	22.6	17.1	22.929	5
5	NBC	32.2	42.3	32.5	27.1	1.4	7.7	21.314	6
6	NMB	38.5	36.4	34.6	27	25.5	27.9	27.986	1
7	StanChart	18.8	52.9	22.4	25.5	18.9	28.3	24.686	4
8	Stanbic	-18.7	21.2	22.2	22.3	14	19.7	12.386	7

Source: compiled Annual reports from 2006-2011

FIGURE - 3: PROFIT AFTER TAX TO TOTAL EQUITY

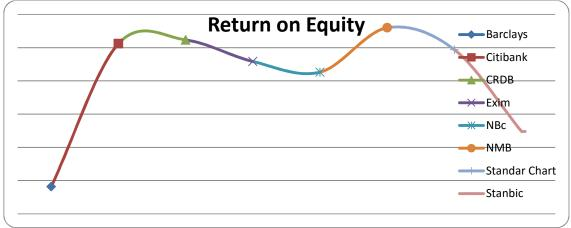


Table-3 and figure-3 above are representing the bank management efficiency of commercial banks for the period of 2006-2011. Profit after tax is expressed as a percentage of equity. The results clearly indicate that NMB has the highest return to total equity than other commercial banks operating in Tanzania which is (27.986), followed by CRDB (26.171) and Citibank (25.6) on third position. Barclay's bank has the lowest return on equity with (4.1) than all commercial banks.

#### **EARNING ABILITY**

TABLE - 4: PROFIT AFTER TAX TO TOTAL ASSET

serial	Banks	2006	2007	2008	2009	2010	2011	AVERAGE	Rank
1	Barclays	0.8	2.6	0	-0.9	-0.7	0	1.114	8
2	Citibank	3.9	4.1	4.6	5.7	4.7	3.1	4.586	1
3	CRDB	2.9	3.7	3.1	2.8	2.3	1.5	3.186	4
4	Exim	3	2.7	2.5	2.7	2.5	1.9	3.043	5
5	NBC	3.3	2.7	3.8	3.4	0.2	0.8	2.886	6
6	NMB	4.4	4	3.8	3.1	2.9	3.4	3.943	2
7	Stan Chart	1.3	5.4	2.4	2.5	2.1	3.1	3.257	3
8	Stanbic	-1.9	1.9	2.1	2.4	1.6	2.2	2.043	7

Source: compiled Annual reports from 2006-2011

FIGURE - 4: PROFIT AFTER TAX TO TOTAL ASSET

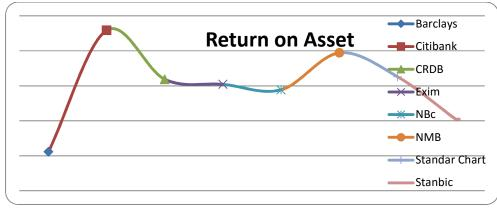


Table -4 and figure-4 are representing the bank earning ability of commercial banks for the period of 2006-2011. The results show that Citibank has the highest return to total assets than other commercial banks operating in Tanzania with return on asset of (4.586) so it ranks number one among the selected 8 large bank. The second bank is NMB with return of (3.943) the third position is Stanchart with return of (3.257) Barclay's bank has the lowest return on asset (1.114) than all commercial banks. Majority of the banks are performing well.

#### LIQUIDITY

TABLE - 5: LIQUIDY ASSET TO TOTAL ASSET

serial	Banks	2006	2007	2008	2009	2010	2011	AVERAGE	Rank
1	Barclays	40	48	39	37	50	52	38.857	6
2	Citibank	81	69	46	55	72	71	57.143	1
3	CRDB	53	46	40	45	47	43	40	5
4	Exim	48	50	51	45	44	42	40.857	4
5	NBC	52	47	36	41	43	45	38.571	7
6	NMB	80	66	56	57	56	44	52.1429	2
7	StanChart	12	40	38	49	48	48	34.429	8
8	Stanbic	48	71	55	60	42	37	45.57143	3

Source: compiled Annual reports from 2006-2011

FIGURE - 5: LIQUIDY ASSET TO TOTAL ASSET

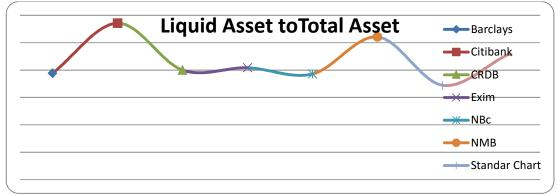


Table-5 and figure-5 are representing the bank Liquidity ability of commercial banks for the period of 2006-2011. The results reveals that Citibank has the highest liquidity of (57.143) than other commercial banks operating in Tanzania the second position is NMB (52.142) and Stanbic (45.571) bank in third position. Stanchart bank has the lowest liquidity ratio (34.429) than all commercial banks.

#### CONCLUSION

This research paper was to analyse the soundness and health of large commercial banks operating in Tanzania for the period of six years (2006-2011). Five financial ratios have been used to measure capital adequacy, Asset quality, Management quality, earnings and liquidity. The findings show that both banks are financially viable as both have used the appropriate financial ratios to become more competitive and maximizing their profits. The bank has shown highest performance. Three banks were top performers in all the financial ratios, namely Citibank, NMB and Stanbic bank.

#### **LIMITATIONS**

The research only involved largest banks operating in Tanzania. This give little room to generalize the results to all banks. There is still room to further analyse and rank different categories of commercial banks operating in Tanzania

#### SUGGESTIONS FOR FURTHER STUDIES

The following suggestions were made for further research based on the findings of this study. The study was done in Tanzania. Further research is encouraged to have other countries also covered to check whether the results are still the same. In future a comparison should be done between the financial performance of large medium banks and small banks that have not. The study can also add years to the gain more understanding of the soundness and health of the commercial banks.

#### **REFERENCES**

- 1. .Athanasoglou, P. & Georgiou, E. & Staikouras, C. 2008, "Assessing output and productivity growth in the banking industry," MPRA Paper 31996, University Library of Munich, Germany.
- 2. Brickwork, (2009), "Rating Criteria for Finance Sector". Retrieved July 20, 2009, from
- 3. Ferrouhi, El Mehdi (2014), "Moroccan Banks Analysis Using CAMEL Model", International Journal of Economics and Financial Issues, Vol. 4 No. 3 pp. 622-627
- 4. Gupta, P.K (2014), "An Analysis of Indian Public Sector Banks Using Camel Approach", IOSR Journal of Business and Management, Vol. 16 Issue 1 pp. 94-102
- 5. Gupta, P.K. (2008), "A CAMEL Model Analysis of Private Sector Banks in India". Journal of Management, 2(1), 3-8.
- 6. Jha, S. and Hui X. (2012), "A Comparison of Financial Performance of Commercial Banks: A Case Study of Nepal", African Journal of Business Management, Vol. 6 No. 25 pp. 7601-7611
- 7. Kumbrai, M. and Webb, R. (2010), "A Financial Ratio Analysis of Commercial Bank Performance in South Africa", African Review of Economics and Finance, Vol. 2 No. 1 pp. 30-53
- 8. Mishra, S.K. (2012), Analyzing Soundness in Indian Banking: A CAMEL Approach. Research Journal of Management Sciences, 1(3), 9-14.
- 9. Misra, S. K. and Aspal, P. K. (2013), "A Camel Model Analysis of State Bank Group", World Journal of Social Science, Vol. 3 No. 4 pp. 36-55
- 10. Zhong, Y. (2007), "Bank Management", South China University of Technology Press,

#### WEBSITE

11. www.brickworkratings.com/criteria-finance-sector.html

# REQUEST FOR FEEDBACK

#### **Dear Readers**

At the very outset, International Journal of Research in Commerce & Management (IJRCM) acknowledges & appreciates your efforts in showing interest in our present issue under your kind perusal.

I would like to request you to supply your critical comments and suggestions about the material published in this issue as well as on the journal as a whole, on our E-mail **infoijrcm@gmail.com** for further improvements in the interest of research.

If you have any queries, please feel free to contact us on our E-mail infoircm@gmail.com.

I am sure that your feedback and deliberations would make future issues better – a result of our joint effort.

Looking forward an appropriate consideration.

With sincere regards

Thanking you profoundly

**Academically yours** 

Sd/-

**Co-ordinator** 

# **DISCLAIMER**

The information and opinions presented in the Journal reflect the views of the authors and not of the Journal or its Editorial Board or the Publishers/Editors. Publication does not constitute endorsement by the journal. Neither the Journal nor its publishers/Editors/Editorial Board nor anyone else involved in creating, producing or delivering the journal or the materials contained therein, assumes any liability or responsibility for the accuracy, completeness, or usefulness of any information provided in the journal, nor shall they be liable for any direct, incidental, special, consequential or punitive damages arising out of the use of information/material contained in the journal. The journal, neither its publishers/Editors/ Editorial Board, nor any other party involved in the preparation of material contained in the journal represents or warrants that the information contained herein is in every respect accurate or complete, and they are not responsible for any errors or omissions or for the results obtained from the use of such material. Readers are encouraged to confirm the information contained herein with other sources. The responsibility of the contents and the opinions expressed in this journal are exclusively of the author (s) concerned.

## **ABOUT THE JOURNAL**

In this age of Commerce, Economics, Computer, I.T. & Management and cut throat competition, a group of intellectuals felt the need to have some platform, where young and budding managers and academicians could express their views and discuss the problems among their peers. This journal was conceived with this noble intention in view. This journal has been introduced to give an opportunity for expressing refined and innovative ideas in this field. It is our humble endeavour to provide a springboard to the upcoming specialists and give a chance to know about the latest in the sphere of research and knowledge. We have taken a small step and we hope that with the active cooperation of like-minded scholars, we shall be able to serve the society with our humble efforts.





