# INTERNATIONAL JOURNAL OF RESEARCH IN COMMERCE & MANAGEMENT



A Monthly Double-Blind Peer Reviewed (Refereed/Juried) Open Access International e-Journal - Included in the International Serial Directories

Indexed & Listed at:

Ulrich's Periodicals Directory ©, ProQuest, U.S.A., EBSCO Publishing, U.S.A., Cabell's Directories of Publishing Opportunities, U.S.A., Google Scholar,

The American Economic Association's electronic bibliography, EconLit, U.S.A.,

Index Copernicus Publishers Panel, Poland with IC Value of 5.09 (2012) & number of libraries all around the world.

Circulated all over the world & Google has verified that scholars of more than 5656 Cities in 191 countries/territories are visiting our journal on regular basis.

# **CONTENTS**

Sr. No.	TITLE & NAME OF THE AUTHOR (S)	Page No.
1.	TO EVALUATE THE IMPACT OF TRANSFORMATIONAL LEADERSHIP ON ORGANIZATIONAL LEARNING	
1.	SAUD AHMED KHAN & WAN KHAIRUZZAMAN WAN ISMAIL	1
2.	PROBLEMS AND PROSPECTS OF TOURISM INDUSTRY IN INDIA – WITH SPECIAL REFERENCE TO UTTAR	7
	PRADESH	-
	DR. CHANCHAL CHAWLA & DR. VIPIN JAIN	
3.	USING ANT LION ALGORITHM FOR PORTFOLIO OPTIMIZATION ON THE BASIS OF TIME PERIOD OF	10
	INVESTMENT	
_	KSHMA KAUSHAL & SUKHDEV SINGH SAVINGS BEHAVIOR IN UNAKOTI DISTRICT OF TRIPURA: A CASE STUDY	4.4
4.	SUKHARANJAN DEBNATH & PRALLAD DEBNATH	14
5.	MONEY AND OUTPUT: IMPACT ON PRICE LEVEL IN INDIA DURING 1970-71 TO 2012-13	19
<b>J</b> .	M. MANIKANDAN, DR. N. MANI & DR. P. KARTHIKEYAN	13
6.	ROLE OF CUSTOMER RETENTION STRATEGIES IN RETAILING SECTOR	25
	DR. K.V.S.N. JAWAHAR BABU & S. KALESHA MASTHANVALI	
7.	GENDER DIVERSITY: WOMEN ON BOARD AND CORPORATE SOCIAL RESPONSIBILITY	27
	DR. D. RAJASEKAR	
8.	GLOCAL FASHION: IMPACT OF GLOBALIZATION ON INDIAN GARMENT AND TEXTILE SECTOR	31
	DR. MINAKSHI JAIN	0-
9.	SUCCESSFUL ATTRIBUTES OF FINANCIAL SERVICES TARGETED FOR WOMEN CUSTOMERS PREETI AGARWAL GARG, DR. MANISHA GOEL & DR. RINKU SANJEEV	35
10.	PILGRIMAGE TOURISM IN THE REALM OF FOREIGN TRADE CONCERNING ENVIRONMENTAL FACTOR	39
10.	(A CASE STUDY OF KANGLA SHRINE)	33
	DR. N. TEJMANI SINGH & CHINGLEN PUKHRAMBAM	
11.	CORPORATE SOCIAL RESPONSIBILITY IN INDIA & THE LAW	44
	DR. FAIZANUR RAHMAN	
12.	A REVIEW OF HIGHER EDUCATION ISSUES, CHALLENGES AND RESPONSES IN INDIA	49
_	DR. P. GURAVAIAH	
13.	WEST BENGAL FINANCIAL CORPORATION: THE REGIONAL LEADER IN FINANCING TO MICRO, SMALL	54
	AND MEDIUM ENTERPRISES (MSME): A CRITICAL EVALUATION SRI SUSANTA KANRAR	
14.	CUSTOMER SATISFACTION OR DISSATISFACTION SURVEY ON BANKING SECTOR AFTER INCREASE OF	60
14.	SERVICE CHARGES FROM 01-04-2017	00
	SUDIREDDY NARENDAR REDDY	
<b>15</b> .	ATTRITION IN GARMENT INDUSTRIES: A STUDY FROM HUMAN RESOURCE MANAGEMENT PARADIGM	66
	WASEEHA FIRDOSE	
<b>16</b> .	GROWTH AND CHALLENGES IN RETAILING: AN INDIAN EXPERIENCE	72
	S.R. NAKATE	
<b>17</b> .	LEADERSHIP STYLES ACROSS ORGANISATIONAL TYPES: A COMPARATIVE STUDY IN ADMINISTRATIVE	75
	AND FINANCIAL ORGANISATION  MADHUSMITA SAHOO & BHAKTA BANDHU DASH	
18.	EMPLOYEE ENGAGEMENT, CUSTOMER ENGAGEMENT AND FINANCIAL PERFORMANCE	83
10.	ARUNA ADARSH & ROOPESH KUMAR B	03
19.	INFLUENCE OF VARIOUS ASPECTS ON THE CHOICE OF INVESTMENT INSTRUMENTS BY THE	88
	HOUSEHOLDS	
	NC RAGHAVI CHAKRAVARTHY	
20.	THE ROLE OF SFCs IN THE INDUSTRIAL GROWTH OF THE STATES WITH SPECIAL REFERENCE OF DELHI	94
	FINANCIAL CORPORATION	
	LACHHMAN SINGH RAWAT	
	REQUEST FOR FEEDBACK & DISCLAIMER	98

### CHIEF PATRON

### Prof. (Dr.) K. K. AGGARWAL

Chairman, Malaviya National Institute of Technology, Jaipur
(An institute of National Importance & fully funded by Ministry of Human Resource Development, Government of India)
Chancellor, K. R. Mangalam University, Gurgaon

Chancellor, Lingaya's University, Faridabad

Founder Vice-Chancellor (1998-2008), Guru Gobind Singh Indraprastha University, Delhi Ex. Pro Vice-Chancellor, Guru Jambheshwar University, Hisar

### FOUNDER PATRON

### Late Sh. RAM BHAJAN AGGARWAL

Former State Minister for Home & Tourism, Government of Haryana Former Vice-President, Dadri Education Society, Charkhi Dadri Former President, Chinar Syntex Ltd. (Textile Mills), Bhiwani

### FORMER CO-ORDINATOR

Dr. S. GARG

Faculty, Shree Ram Institute of Business & Management, Urjani

### ADVISOR

### **Prof. S. L. MAHANDRU**

Principal (Retd.), Maharaja Agrasen College, Jagadhri

### **EDITOR**

### Dr. R. K. SHARMA

Professor & Dean, Bharti Vidyapeeth University Institute of Management & Research, New Delhi

### CO-EDITOR.

### Dr. BHAVET

Faculty, Shree Ram Institute of Engineering & Technology, Urjani

### EDITORIAL ADVISORY BOARD

### **Dr. CHRISTIAN EHIOBUCHE**

Professor of Global Business/Management, Larry L Luing School of Business, Berkeley College, USA

### Dr. JOSÉ G. VARGAS-HERNÁNDEZ

Research Professor, University Center for Economic & Managerial Sciences, University of Guadalajara, Guadalajara, Mexico

### Dr. M. N. SHARMA

Chairman, M.B.A., Haryana College of Technology & Management, Kaithal

### Dr. TEGUH WIDODO

Dean, Faculty of Applied Science, Telkom University, Bandung Technoplex, Jl. Telekomunikasi, Indonesia

### Dr. M. S. SENAM RAJU

Professor, School of Management Studies, I.G.N.O.U., New Delhi

### Dr. KAUP MOHAMED

Dean & Managing Director, London American City College/ICBEST, United Arab Emirates

### Dr. D. S. CHAUBEY

Professor & Dean, Research & Studies, Uttaranchal University, Dehradun

### Dr. ANIL K. SAINI

Professor, Guru Gobind Singh Indraprastha University, Delhi

### Dr. ARAMIDE OLUFEMI KUNLE

Dean, Department of General Studies, The Polytechnic, Ibadan, Nigeria

### Dr. SYED TABASSUM SULTANA

Principal, Matrusri Institute of Post Graduate Studies, Hyderabad

### Dr. MIKE AMUHAYA IRAVO

Principal, Jomo Kenyatta University of Agriculture & Tech., Westlands Campus, Nairobi-Kenya

### **Dr. NEPOMUCENO TIU**

Chief Librarian & Professor, Lyceum of the Philippines University, Laguna, Philippines

### **Dr. BOYINA RUPINI**

Director, School of ITS, Indira Gandhi National Open University, New Delhi

### Dr. ANA ŠTAMBUK

Head of Department of Statistics, Faculty of Economics, University of Rijeka, Rijeka, Croatia

### Dr. FERIT ÖLÇER

Professor & Head of Division of Management & Organization, Department of Business Administration, Faculty of Economics & Business Administration Sciences, Mustafa Kemal University, Turkey

### Dr. SANJIV MITTAL

Professor & Dean, University School of Management Studies, GGS Indraprastha University, Delhi

### Dr. SHIB SHANKAR ROY

Professor, Department of Marketing, University of Rajshahi, Rajshahi, Bangladesh

### Dr. NAWAB ALI KHAN

Professor & Dean, Faculty of Commerce, Aligarh Muslim University, Aligarh, U.P.

### **Dr. SRINIVAS MADISHETTI**

Professor, School of Business, Mzumbe University, Tanzania

### Dr. ABHAY BANSAL

Head, Department of Information Technology, Amity School of Engg. & Tech., Amity University, Noida

### Dr. KEVIN LOW LOCK TENG

Associate Professor, Deputy Dean, Universiti Tunku Abdul Rahman, Kampar, Perak, Malaysia

### Dr. OKAN VELI ŞAFAKLI

Associate Professor, European University of Lefke, Lefke, Cyprus

### Dr. V. SELVAM

Associate Professor, SSL, VIT University, Vellore

### **Dr. BORIS MILOVIC**

Associate Professor, Faculty of Sport, Union Nikola Tesla University, Belgrade, Serbia

### Dr. N. SUNDARAM

Associate Professor, VIT University, Vellore

### Dr. IQBAL THONSE HAWALDAR

Associate Professor, College of Business Administration, Kingdom University, Bahrain

### Dr. MOHENDER KUMAR GUPTA

Associate Professor, Government College, Hodal

### **Dr. ALEXANDER MOSESOV**

Associate Professor, Kazakh-British Technical University (KBTU), Almaty, Kazakhstan

### **RODRECK CHIRAU**

Associate Professor, Botho University, Francistown, Botswana

### Dr. PARDEEP AHLAWAT

Associate Professor, Institute of Management Studies & Research, Maharshi Dayanand University, Rohtak

### Dr. DEEPANJANA VARSHNEY

Associate Professor, Department of Business Administration, King Abdulaziz University, Saudi Arabia

### Dr. BIEMBA MALITI

Associate Professor, School of Business, The Copperbelt University, Main Campus, Zambia

### Dr. KIARASH JAHANPOUR

Research Adviser, Farabi Institute of Higher Education, Mehrshahr, Karaj, Alborz Province, Iran

### Dr. SAMBHAVNA

Faculty, I.I.T.M., Delhi

### **YU-BING WANG**

Faculty, department of Marketing, Feng Chia University, Taichung, Taiwan

### Dr. MELAKE TEWOLDE TECLEGHIORGIS

Faculty, College of Business & Economics, Department of Economics, Asmara, Eritrea

### **Dr. SHIVAKUMAR DEENE**

Faculty, Dept. of Commerce, School of Business Studies, Central University of Karnataka, Gulbarga

### Dr. THAMPOE MANAGALESWARAN

Faculty, Vavuniya Campus, University of Jaffna, Sri Lanka

### Dr. JASVEEN KAUR

Head of the Department/Chairperson, University Business School, Guru Nanak Dev University, Amritsar **SURAJ GAUDEL** 

BBA Program Coordinator, LA GRANDEE International College, Simalchaur - 8, Pokhara, Nepal

### Dr. RAJESH MODI

Faculty, Yanbu Industrial College, Kingdom of Saudi Arabia

## FORMER TECHNICAL ADVISOR

**AMITA** 

### FINANCIAL ADVISORS

### **DICKEN GOYAL**

Advocate & Tax Adviser, Panchkula

### **NEENA**

Investment Consultant, Chambaghat, Solan, Himachal Pradesh

### LEGAL ADVISORS

### **JITENDER S. CHAHAL**

Advocate, Punjab & Haryana High Court, Chandigarh U.T.

### **CHANDER BHUSHAN SHARMA**

Advocate & Consultant, District Courts, Yamunanagar at Jagadhri

### SUPERINTENDENT

**SURENDER KUMAR POONIA** 

### CALL FOR MANUSCRIPTS

We invite unpublished novel, original, empirical and high quality research work pertaining to the recent developments & practices in the areas of Computer Science & Applications; Commerce; Business; Finance; Marketing; Human Resource Management; General Management; Banking; Economics; Tourism Administration & Management; Education; Law; Library & Information Science; Defence & Strategic Studies; Electronic Science; Corporate Governance; Industrial Relations; and emerging paradigms in allied subjects like Accounting; Accounting Information Systems; Accounting Theory & Practice; Auditing; Behavioral Accounting; Behavioral Economics; Corporate Finance; Cost Accounting; Econometrics; Economic Development; Economic History; Financial Institutions & Markets; Financial Services; Fiscal Policy; Government & Non Profit Accounting; Industrial Organization; International Economics & Trade; International Finance; Macro Economics; Micro Economics; Rural Economics; Co-operation; Demography: Development Planning; Development Studies; Applied Economics; Development Economics; Business Economics; Monetary Policy; Public Policy Economics; Real Estate; Regional Economics; Political Science; Continuing Education; Labour Welfare; Philosophy; Psychology; Sociology; Tax Accounting; Advertising & Promotion Management; Management Information Systems (MIS); Business Law; Public Responsibility & Ethics; Communication; Direct Marketing; E-Commerce; Global Business; Health Care Administration; Labour Relations & Human Resource Management; Marketing Research; Marketing Theory & Applications; Non-Profit Organizations; Office Administration/Management; Operations Research/Statistics; Organizational Behavior & Theory; Organizational Development; Production/Operations: International Relations: Human Rights & Duties: Public Administration: Population Studies: Purchasing/Materials Management: Retailing; Sales/Selling; Services; Small Business Entrepreneurship; Strategic Management Policy; Technology/Innovation; Tourism & Hospitality; Transportation Distribution; Algorithms; Artificial Intelligence; Compilers & Translation; Computer Aided Design (CAD); Computer Aided Manufacturing; Computer Graphics; Computer Organization & Architecture; Database Structures & Systems; Discrete Structures; Internet; Management Information Systems; Modeling & Simulation; Neural Systems/Neural Networks; Numerical Analysis/Scientific Computing; Object Oriented Programming; Operating Systems; Programming Languages; Robotics; Symbolic & Formal Logic; Web Design and emerging paradigms in allied subjects.

Anybody can submit the soft copy of unpublished novel; original; empirical and high quality research work/manuscript anytime in M.S. Word format after preparing the same as per our GUIDELINES FOR SUBMISSION; at our email address i.e. infoijrcm@gmail.com or online by clicking the link online submission as given on our website (FOR ONLINE SUBMISSION, CLICK HERE).

GUIDETINES LOK SORWISS	ION OF MANUS	<u>CKIPT</u>
COVERING LETTER FOR SUBMISSION:		
		DATED:
THE EDITOR		
URCM		
INCIVI		
Subject: SUBMISSION OF MANUSCRIPT IN THE AREA OF		
(e.g. Finance/Mkt./HRM/General Mgt./Engineering/Economics/Co	omputer/IT/ Education/Psyc	hology/Law/Math/other, <mark>please</mark>
specify)		
DEAR SIR/MADAM		
Please find my submission of manuscript titled '		' for likely publication in one o
your journals.		
I hereby affirm that the contents of this manuscript are original. Furfully or partly, nor it is under review for publication elsewhere.	thermore, it has neither been	published anywhere in any languago
I affirm that all the co-authors of this manuscript have seen the sub their names as co-authors.	omitted version of the manus	cript and have agreed to inclusion o
Also, if my/our manuscript is accepted, I agree to comply with the f	formalities as given on the w	ebsite of the journal. The Journal ha
discretion to publish our contribution in any of its journals.	ormanico do given on tine u	esone or the journal the southarna
NAME OF CORRESPONDING AUTHOR Designation/Post*	:	
Institution/College/University with full address & Pin Code	:	
Residential address with Pin Code	:	

\* i.e. Alumnus (Male Alumni), Alumna (Female Alumni), Student, Research Scholar (M. Phil), Research Scholar (Ph. D.), JRF, Research Assistant, Assistant Lecturer, Lecturer, Senior Lecturer, Junior Assistant Professor, Assistant Professor, Senior Assistant Professor, Co-ordinator, Reader, Associate Professor, Professor, Head, Vice-Principal, Dy. Director, Principal, Director, Dean, President, Vice Chancellor, Industry Designation etc. The qualification of author is not acceptable for the purpose.

NOTES:

E-mail Address

Nationality

Alternate E-mail Address

Mobile Number (s) with country ISD code

Landline Number (s) with country ISD code

Is WhatsApp or Viber active on your above noted Mobile Number (Yes/No)

1.

- a) The whole manuscript has to be in **ONE MS WORD FILE** only, which will start from the covering letter, inside the manuscript. <u>pdf.</u> <u>version</u> is liable to be rejected without any consideration.
- b) The sender is required to mention the following in the SUBJECT COLUMN of the mail:
  - **New Manuscript for Review in the area of** (e.g. Finance/Marketing/HRM/General Mgt./Engineering/Economics/Computer/IT/Education/Psychology/Law/Math/other, please specify)
- c) There is no need to give any text in the body of the mail, except the cases where the author wishes to give any **specific message** w.r.t. to the manuscript.
- d) The total size of the file containing the manuscript is expected to be below 1000 KB.
- e) Only the **Abstract will not be considered for review** and the author is required to submit the **complete manuscript** in the first instance.
- f) The journal gives acknowledgement w.r.t. the receipt of every email within twenty-four hours and in case of non-receipt of acknowledgment from the journal, w.r.t. the submission of the manuscript, within two days of its submission, the corresponding author is required to demand for the same by sending a separate mail to the journal.
- g) The author (s) name or details should not appear anywhere on the body of the manuscript, except on the covering letter and the cover page of the manuscript, in the manner as mentioned in the guidelines.
- MANUSCRIPT TITLE: The title of the paper should be typed in bold letters, centered and fully capitalised.
- 3. AUTHOR NAME (S) & AFFILIATIONS: Author (s) name, designation, affiliation (s), address, mobile/landline number (s), and email/alternate email address should be given underneath the title.
- 4. **ACKNOWLEDGMENTS**: Acknowledgements can be given to reviewers, guides, funding institutions, etc., if any.
- 5. **ABSTRACT:** Abstract should be in **fully Italic printing**, ranging between **150** to **300 words**. The abstract must be informative and elucidating the background, aims, methods, results & conclusion in a **SINGLE PARA**. **Abbreviations must be mentioned in full**.
- 6. **KEYWORDS**: Abstract must be followed by a list of keywords, subject to the maximum of **five**. These should be arranged in alphabetic order separated by commas and full stop at the end. All words of the keywords, including the first one should be in small letters, except special words e.g. name of the Countries, abbreviations etc.
- 7. **JEL CODE**: Provide the appropriate Journal of Economic Literature Classification System code (s). JEL codes are available at www.aea-web.org/econlit/jelCodes.php. However, mentioning of JEL Code is not mandatory.
- 8. **MANUSCRIPT**: Manuscript must be in <u>BRITISH ENGLISH</u> prepared on a standard A4 size <u>PORTRAIT SETTING PAPER</u>. It should be free from any errors i.e. grammatical, spelling or punctuation. It must be thoroughly edited at your end.
- 9. **HEADINGS**: All the headings must be bold-faced, aligned left and fully capitalised. Leave a blank line before each heading.
- 10. **SUB-HEADINGS**: All the sub-headings must be bold-faced, aligned left and fully capitalised.
- 11. MAIN TEXT:

### THE MAIN TEXT SHOULD FOLLOW THE FOLLOWING SEQUENCE:

INTRODUCTION

REVIEW OF LITERATURE

NEED/IMPORTANCE OF THE STUDY

STATEMENT OF THE PROBLEM

**OBJECTIVES** 

HYPOTHESIS (ES)

RESEARCH METHODOLOGY

**RESULTS & DISCUSSION** 

**FINDINGS** 

**RECOMMENDATIONS/SUGGESTIONS** 

CONCLUSIONS

LIMITATIONS

SCOPE FOR FURTHER RESEARCH

REFERENCES

APPENDIX/ANNEXURE

The manuscript should preferably be in 2000 to 5000 WORDS, But the limits can vary depending on the nature of the manuscript.

- 12. **FIGURES & TABLES**: These should be simple, crystal **CLEAR**, **centered**, **separately numbered** & self-explained, and the **titles must be above the table/figure**. **Sources of data should be mentioned below the table/figure**. *It should be ensured that the tables/figures are*referred to from the main text.
- 13. **EQUATIONS/FORMULAE**: These should be consecutively numbered in parenthesis, left aligned with equation/formulae number placed at the right. The equation editor provided with standard versions of Microsoft Word may be utilised. If any other equation editor is utilised, author must confirm that these equations may be viewed and edited in versions of Microsoft Office that does not have the editor.
- 14. **ACRONYMS:** These should not be used in the abstract. The use of acronyms is elsewhere is acceptable. Acronyms should be defined on its first use in each section e.g. Reserve Bank of India (RBI). Acronyms should be redefined on first use in subsequent sections.
- 15. **REFERENCES:** The list of all references should be alphabetically arranged. *The author (s) should mention only the actually utilised references in the preparation of manuscript* and they may follow Harvard Style of Referencing. Also check to ensure that everything that you are including in the reference section is duly cited in the paper. The author (s) are supposed to follow the references as per the following:
- All works cited in the text (including sources for tables and figures) should be listed alphabetically.
- Use (ed.) for one editor, and (ed.s) for multiple editors.
- When listing two or more works by one author, use --- (20xx), such as after Kohl (1997), use --- (2001), etc., in chronologically ascending
  order.
- Indicate (opening and closing) page numbers for articles in journals and for chapters in books.
- The title of books and journals should be in italic printing. Double quotation marks are used for titles of journal articles, book chapters, dissertations, reports, working papers, unpublished material, etc.
- For titles in a language other than English, provide an English translation in parenthesis.
- *Headers, footers, endnotes* and *footnotes* should *not be used* in the document. However, you can mention short notes to elucidate some specific point, which may be placed in number orders before the references.

### PLEASE USE THE FOLLOWING FOR STYLE AND PUNCTUATION IN REFERENCES:

### **BOOKS**

- Bowersox, Donald J., Closs, David J., (1996), "Logistical Management." Tata McGraw, Hill, New Delhi.
- Hunker, H.L. and A.J. Wright (1963), "Factors of Industrial Location in Ohio" Ohio State University, Nigeria.

### **CONTRIBUTIONS TO BOOKS**

 Sharma T., Kwatra, G. (2008) Effectiveness of Social Advertising: A Study of Selected Campaigns, Corporate Social Responsibility, Edited by David Crowther & Nicholas Capaldi, Ashgate Research Companion to Corporate Social Responsibility, Chapter 15, pp 287-303.

### JOURNAL AND OTHER ARTICLES

Schemenner, R.W., Huber, J.C. and Cook, R.L. (1987), "Geographic Differences and the Location of New Manufacturing Facilities," Journal of Urban Economics, Vol. 21, No. 1, pp. 83-104.

### **CONFERENCE PAPERS**

Garg, Sambhav (2011): "Business Ethics" Paper presented at the Annual International Conference for the All India Management Association, New Delhi, India, 19–23

### UNPUBLISHED DISSERTATIONS

Kumar S. (2011): "Customer Value: A Comparative Study of Rural and Urban Customers," Thesis, Kurukshetra University, Kurukshetra.

### **ONLINE RESOURCES**

Always indicate the date that the source was accessed, as online resources are frequently updated or removed.

### WEBSITES

Garg, Bhavet (2011): Towards a New Gas Policy, Political Weekly, Viewed on January 01, 2012 http://epw.in/user/viewabstract.jsp

# LEADERSHIP STYLES ACROSS ORGANISATIONAL TYPES: A COMPARATIVE STUDY IN ADMINISTRATIVE AND FINANCIAL ORGANISATION

MADHUSMITA SAHOO RESEARCH SCHOLAR UTKAL UNIVERSITY BHUBANESWAR

BHAKTA BANDHU DASH
ASST. PROFESSOR (OB & HRM)
ASIAN SCHOOL OF BUSINESS MANAGEMENT
BHUBANESWAR

#### **ABSTRACT**

The primary purpose of the present investigation was to examine leadership across two organisation types and two job categories. 100 adult employees (50 from administrative organisations and 50 from financial organisations) were randomly sampled for the study. Half of the participants in each organisation type were assistants and the other half of the participants were supervisors. Thus, the study adopted a 2 (organisation type) X 2 (job category) factorial design. The participants were individually administered a leadership style questionnaire developed by J.B.P.Sinha. It may be indicated that the questionnaire measures several dimensions include paternalistic, nurturant task, nurturant, task oriented, dependency, fascist, personalised, and status conscious styles. The sub-groups (assistants in administrative organisation, supervisors in administrative organisations, assistants in financial organisations and supervisors in financial organisations) were compared with respect to each of the leadership style dimensions. The result indicated that the employees in administrative organisations indicated higher scores than the employees in financial organisations with respect to each of the dimensions. Furthermore, assistants indicated greater score than the supervisors on nurturant task, nurturant, task oriented, bureaucratic, dependency styles. On the contrary, supervisors revealed higher scores than the assistants with respect to fascist and status conscious leadership patterns. The higher score of employees in administrative organisation was explained in terms of importance attached to control and supervision in administrative organisations. Similarly higher scores of supervisor on the dimension of fascist and status conscious dimension was conceivable in terms of the greater power and authority associated with supervisors. The role of socio-demographic features was accordingly explained. The findings of the study were explained in the light of current theories. The implications of the study were pointed out and

#### **KEYWORDS**

leadership style, administrative organisation, financial organisation.

### INTRODUCTION

1970s, the late onset of leadership research in India doesn't minimise its importance for Indian organisations. On the contrary, in the context of development, leadership research assumes greater importance in India, particularly when Indian organisations are going to face new the traditional view of leadership provides some initial inputs for subsequent development. It is important to recognize that social scientists and management professional from many different disciplines including Human Resource Management have contributed during such evolution of ideas.

A modification of the Great Man Theory is the Trait Theory, which argues that leadership qualities or traits can be acquired. Traits are personal characteristics of the individual, including the physical characteristics, social background, intellectual ability, personality, task orientation, and social skills. The trait theory attempts to isolate the attributes of successful and unsuccessful leaders. Trait includes skills such as creativity, Organisation persuasiveness, diplomacy, tactfulness, knowledge of the task and the ability to speak well.

Others criticize the trait theory because it focuses attention only on the leader, disregards the dynamics of the leadership process and ignores the followers and the leadership situation, which makes the emergence of a leader possible.

### THE LOWA LEADERSHIP STUDIES

A series of pioneering leadership studies conducted in the late 1930s by Ronald Lippitt and Ralph K. White under the general direction of Kurt Lewin at the University of Lowa. Lewin is recognized as the father of dynamics and as an important cognitive theorist. The study focuses on their different leadership styles like authoritarian, democratic and laissez faire. The authoritarian leader was very directive and allowed no participation; the democratic leader encouraged group discussion and decision-making; and the laissez faire leader gave complete freedom to the group members to initiate the process and taking decisions.

### **BALE'S STUDY**

Bale (1958) also investigated the pattern of leadership and adopted the method of observation to probe into the leadership. He observed groups in action such as classroom situation, workers' meeting and other group meetings. On the basis of his observation Bale concluded that the leaders are likely to have two kinds of orientation: task orientation and socio-emotional orientation. The leaders with the task orientation are concerned with the task procedures, work deadlines; performance appraisals and work linked feedbacks whereas the leaders with the socio-emotional orientation are particular about relationship aspect, welfare programmes and group happiness.

### THE MICHIGAN LEADERSHIP STUDIES

Like the Bales' Study, the Michigan group came up with two dimensions of leadership behaviour- labeled as: (1) The job-centered (task oriented) leadership style, emphasizing the use of rules, procedures and close supervision of subordinates and (2) the employee-centered (relationship oriented) leadership style emphasizing delegation of authority and responsibility and concern for employees welfare, needs advancement and personal growths.

### GROUP DYNAMICS STUDIES

Dorwin Cartwright and Alvin Zander, summarizing the findings of numerous studies at the Research Centre for Group Dynamics, claim the group objectives fall into one of two categories: (1) the achievement of some specific group goal and (2) the maintenance of strengthening of the group itself. Goal achievement seems to coincide with the task concept and the task —orientation leadership style is emerged out of it. Whereas group maintenance parallels the relationship concept and out of it democratic leadership style is usually emerged.

### THE OHIO-STATE LEADERSHIP STUDIES

The Ohio-state leadership studies certainly gain value for the study of leadership as because they were the first to point out and emphasize the importance of both task and human dimensions in assessing leadership. The have identified two dimensions of leadership: initiating structure and consideration. Initiating structure refers to the extent to which a leader is likely to define and structure his/her role and also involves the degree to which the leader concentrates on group goal attainment. On the other hand, consideration involves the extent to which the leader is approachable and shows personal concerns for the subordinates and as well for the teammates.

### **BEHAVIOURAL THEORIES OF LEADERSHIP**

Behavioural theories propose that there are specific behaviours that differentiate leaders from non-leaders. Successful leaders are engaged in some crucial behaviours and these behaviours influence sub-ordinate performance and satisfaction.

### SITUATIONAL THEORY OF LEADERSHIP

One of the popular approaches to management style training and development is the life cycle approach to leadership. It is an extension of the managerial grid approach. Situational leadership is based on the interplay among (1) the amount of guidance and direction, a leader gives, (2) the amount of socio-emotional support a leader provides, and (3) the readiness level that followers exhibit in performing a specific task, function or objective. The basic concept of situational leadership is, there is no one best way to influence people. Which leadership style a person should use with individuals or groups depends on the maturity level of the people the leader is attempting to influence?

The key to using situational leadership is to assess the maturity level of the followers and to behave as the model prescribes. Implicit in situational leadership is the idea that leader should help followers grow in maturity as far as they are able and willing to proceed.

#### **EMERGING DIMENSIONS**

While the mainstream leadership research has generated the elements of contingencies among style, followers, and situation, some emerging trends have pointed the significance of a few new dimensions. Recent development in the area of charismatic leadership is one such trend. Similarly, the recent upsurge of interest in the study of emotional intelligence (EQ) and its linkage with the leadership represent another interesting development.

#### CHARISMATIC LEADERSHIP

Charismatic leadership is a very rich and complex social phenomenon and its manifestation among different kinds of leaders and its overpowering effects on followers have lent it an elusive and mystical character. Yet, inspite of complexity, its effects are widely recognized Charismatic must view as an attribution made by followers. The role played by a person makes that individual not only a task leader or a social leader and a participative or directive leader but also a charismatic or non-charismatic leader.

#### **EMOTIONAL INTELLIGENCE**

Effective leaders are alike in one crucial way: they all have a high degree of Emotional Intelligence (EQ). There is relationship between EQ and effective performance, especially in leaders. There are some components of EQ, like self-awareness, self-regulation, motivation, empathy and social skills which are highly demanding to create a better leader.

### THE INDIAN SCENARIO

In every society, Organisations are formed to provide a variety of goods and services that promote the well-being of its members. In order to achieve the purpose of the Organisation, it is often necessary to develop a structure and specification of tasks, roles and status of organisational members' structure and role specification imply that some members assume leadership status and other assume the status of followers. It is the task of the leaders to assess the environmental demands and Organisational capabilities to respond to such demands.

As Ganesh and Rangarajan (1983) observed in their review of Organisational behaviour research in India, "Leadership as a theme has emerged environmental demands resulting from globalisation and liberalisation of business and politics (Kanungo and Mendonca, 1996a).

Leadership is often thought of as a set of functions performed by a superior vis-à-vis subordinates, such as task and interaction facilitation, goal emphasis and nurturance or support (Bowers & Seashore, 1996). Leadership may be an important mechanism for the process of socialization, Organisational integration and institutional building. Sinha (1979, 1980, 1984) has argued that in a culture with high dependency proneness, a week work ethic, a strong bonding orientation, a firm directive but nurturant leadership is an essential first step in socializing a work force into a culture of autonomy, work ethic and professionalism. In partial contrast to the analyses of Sinha, Singh et.al. (1982), visualised that participative and democratic style leadership style as the best. From their research findings, Singh, Warrier, and Das (1979), reported that the authoritarian leadership style affected group productivity negatively while democratic, participative leadership affected it positively. Similarly the more democratic the style, the higher tended to be work satisfaction and group cohesion. Apart from the authoritarian participative leadership continuum another continuum has been focused, that is the production vs. employee oriented supervision. Singh and Srivastava (1979), reported that performance of subordinates is better under production oriented supervision.

Leadership style somewhat affect the Organisational climate. Habibullah and Sinha (1980) found that the perceived authoritarianism of leadership style is negatively correlated with organisational climate being perceived as affiliative. Broadly speaking organisational climate is the psychological feel of a work place, or an organisational unit and the organisational norms that seem to correspond to this feel. Ansari (1980) measured the organisational climate in terms of perceived leadership style support to personal and bureaucrataisation. He supports that organisational climate viewed as molar or aggregated organisational construct. Das (1977b) observed the relationship between the department's style or culture of decision making and the values of the department's managerial staff. He found that in the autocratic and benevolent autocratic groups or departments "to be force supervision", i.e. autonomy ranked first as a managerial value, while in the consultative groups or departments using special abilities and talents ranked first and in the democratic departments or groups "to be creative and original" ranked first

Morrison, et.al. (1997) studied in The Relation between Leadership Style and Empowerment on Job Satisfaction. They noticed that both transformational and transactional leadership were positively related to job satisfaction, as was empowerment. Differences in the contributions of empowerment and leadership style in predicting job satisfaction for licensed and unlicensed workers was evident.

Srivastava and Sharma (1992), conducted a research to examine the relationship between managerial effectiveness and leadership style. He found that there is significant relationship between managerial effectiveness and low task and low relationship leadership behaviour was noticed. Vidhu Mohan (1993) assessed the effect of intensive human resource development (HRD) training on the leadership style and effectiveness. He noticed that (a) the highest scores were obtained on the participative style and the least on the delegatory style; (b) training led to a significant increment in the mean score of leadership style and (c) pronounced change was noticed in leadership effectiveness. Ansari, Mahfooz and Saxena (1994), investigated the role of leadership styles and perceived supervisory control on the use of integrative tactics with the immediate supervisor. Podder (1994) explores the team leader's role in achieving succession team work. An understanding of group dynamics, member's needs and feelings and involving all members in decision making on the part of the manager lead to high morale and productivity in the group.

Ruddy (1994), examines the leadership styles adopted by managers of Govt. and Pvt. Sector Industries while dealing with their subordinates. He found that in the Govt. sectors the predominant style perceived to be adopted by managers was delegation followed by participation and consultation, however, according to the subordinates, delegation, negotiation and direction were most frequently used styles. Pradhan (1999), assess the impact of organisational culture on leadership and bases of power in service and industrial organisations. This research finding indicated that there were significant differences, between managers of banks and industries with regard to their perception about different styles of leadership. Rastogi & Verma (1999), examines the effectiveness of bureaucracy of organisations on need satisfaction. Results revealed significant differences in the mean scores of bureaucracy of teachers and scientists.

Agarwal & Krishnan (2000) examines the relationship between a person's values systems and leadership styles. Findings revealed that relation oriented leadership style was positively related to values of benevolence and security.

Schippers, Hartog, Koopman, & Knippenberg (2008) studied on the role of transformational leadership in enhancing team reflexivity. They found that Team members rated reflexivity and leadership, while external managers rated team performance. We hypothesized and tested a meditational model proposing that transformational leadership is related to the adoption of a shared vision by the team. This in turn relates to team reflexivity, which leads to higher team performance. Results support this model.

### **RATIONALE AND OBJECTIVES**

As indicated, leadership research has expanded in many directions. Although such research activities in India show the diversity and complexity, there is a lack of integration. It may be pointed out that Behavioural scientists of the present era are emphasizing cultural relevance of psychological theories. In other words, the development of indigenous theories and models is stressed.

Considered from this angle, a great deal of empirical research is needed in Indian context. While some of the studies carried out in Indian context have been reviewed and there seems to be a research gap. Although several styles of leadership have been identified, an important question concerns the prevalence of these styles in Indian situation. Sinha (1980) has spoken of "nurturant-task leadership" as an effective pattern in India.

Prior to validating Sinha's (1980) claim, it is important to examine the use of model leadership styles in Indian situation. The present investigation is directed to examine several leadership studies in Indian Organisational settings. Considering the fact that the Organisational type is a relevant variable, the present study examines leadership styles in two types of Organisation: administrative and financial.

### AN OVERVIEW OF THE DESIGN

The present study adopts a 2 (Organisational type) X 2 (job category) factorial design where employees from two different types of Organisations were sampled. The participants in each Organisation types were from two job categories: supervisors and assistants. Following the classification, the participants of theses four sub-groups (Financial Supervisors, Financial Assistants, Administrative Supervisors, and Administrative Assistants) were individually administered on Sub-ordinate Leadership Style Questionnaire, which measures nine specific leadership styles like- Paternalistic (P), Nurturant Task (NT), Fascist (F), Nurturant (N), Task (T), Bureaucrat (B), Dependency (D), Personalized (PE), and Status Conscious (SC).

#### **PARTICIPANTS**

One hundred employees (50 financial and 50 administrative) were randomly sampled for the study. Fifty employees from financial Organisations were selected. These fifty employees were selected from different banks located in and around Puri and Bhubaneswar of Odisha state. Similarly fifty administrative employees were selected from different administrative Organisations like Orissa Power Generation Corporation (OPGC) and GRID Corporation of Odisha (GRIDCO) located in and around Bhubaneswar. Half of the employees in each Organisational type were from higher positions (Supervisors) where as the other half of the employees were from the sub-ordinate positions (Assistants).

#### **MEASURE**

The study includes Sub-ordinate Leadership Style Questionnaire. This questionnaire was developed by Prof. J.B.P.Sinha (1980). This questionnaire presents 60 items configurating nine basic leadership styles like Paternalistic (P), Nurturant Task (NA), Fascist (F), Nurturant (N), Task (T), Bureaucratic (B), Dependency (D), Personalized (P). & Status Conscious (S).

So far, the questionnaire is concerned; participants are asked to indicate how they deal with their immediate subordinates. Respondents are asked to indicate their preference on a five-point rating scale. The five response categories include 'always', 'usually', 'sometimes', 'rarely', and 'never'. Each item of the questionnaire is positively keyed where scoring system is 5 for always, 4 for usually, 3 for sometimes, 2 for rarely, and 1 for never. Furthermore, the complete score for each leadership dimension is also computed.

#### PROCEDURE

The study has adopted a 2 X 2 factorial design. Fifty employees from financial and fifty employees from administrative Organisation, located in and around Puri and Bhubaneswar were randomly sampled. Again, each Organisational type was split into two job categories like supervisors and assistants

At the very outset, a formal concept over leadership was given to each employee. Later the employees for the study were individually administered Sub-ordinate Leadership Questionnaire. For each leadership dimensions, separate analyses were carried out.

### **RESULT AND DISCUSSION**

The primary purpose of the investigation is to identify and compare leadership dimensions across Organisational types and job categories. The Organisational type involves financial and administrative settings. The job category pertains to supervisors and assistants in respective Organisations. In addition, the analysis is also directed to examine the association between certain demographic features and stylistic dimensions.

The Analysis of Variance (ANOVA) is performed on paternalistic leadership scores. The results indicate significant effect for Organisational type, F (1.96) = 249.18. P<.01 (see Table-1). As shown by table-2, employees in administrative Organisations show greater paternalistic leadership than do employees in financial Organisations. (M = 37.70 and 24.66, respectively). However, the result shows non-significant job category effect, F (1.96) = 0.28, n.s. The examination of mean scores shows that supervisors reveal as much paternalistic style scores as do assistants (M = 30.17 and 30.84 respectively). Furthermore, the result shows significant Type X Category effects, F (1.96) = 23.46, P< 0.01. As shown by Figure-1, the gap between the employees of financial Organisations and employees of administrative Organisation with respect to paternalistic leadership scores widens when employees move from their assistant to supervisory job categories.

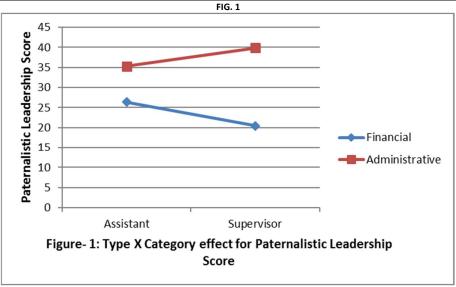
TABLE 1: ANOVA PERFORMED ON PATERNALISTIC LEADERSHIP STYLE SCORES

Source	df	MS	F
Organisational Type	1	4251.04	249.18*
Job Category	1	4.84	0.28
Type X Category	1	400.16	23.46*
Error (Within)	96	17.06	

\* P < 0.01

TABLE 2: MEAN AND SD ON PATERNALISTIC LEADERSHIP STYLE SCORES

Groups	Financial		ncial Administrative		All	
	М	SD	М	SD	М	SD
Supervisor	20.46	8.27	39.88	3.24	30.17	11.56
Assistant	26.37	2.92	35.32	5.30	30.84	6.19
All	24.66	4.20	37.70	4.87		



The ANOVA is computed on nurturant task leadership style scores. The result reveals significant effect for Organisational types, F (1.96) = 1128.99, P < 0.01 (see Table-3) As shown by Table-4, employees in administrative Organisation manifest higher nurturant task leadership than that of financial Organisation (M = 43.52 and 22.81 respectively). Similarly, there is significant effect for job category, F (1.96) = 14.70, P < 0.01 (see Table-3). As shown by Table-4, assistants are manifesting higher nurturant task leadership than do supervisors (M = 34.36 and 32.00 respectively). Even the result shows significant Type X Category effects, F (1.96) = 107.81, P < 0.01. As shown in Figure-2, the gap between employees of financial Organisation and employees of administrative Organisation with respect to nurturant task leadership style scores widen when employees move from their assistants to supervisor job categories.

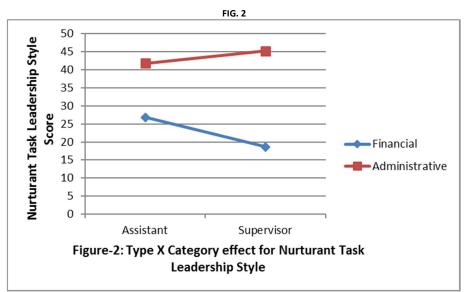
TABLE 3: ANOVA PERFORMED ON NURTURANT TASK LEADERSHIP STYLE SCORES.

Source	df	MS	F
Organisational Type	1	10691.56	1128.99*
Job Category	1	139.24	14.70*
Type X Category	1	1021.00	107.81*
Error (Within)	96	9.47	

\* P < 0.01

TABLE 4: MEAN AND SD ON NURTURANT TASK LEADERSHIP STYLE SCORES

Groups	Financial		Administrative		All	
	М	SD	М	SD	М	SD
Supervisor	18.76	4.32	45.24	2.50	32.00	13.70
Assistant	26.92	2.10	41.80	3.88	34.36	8.07
All	22.84	5.31	43.52	3.69		-



The ANOVA is performed on fascist leadership style scores, where the result indicates significant effect fro Organisational Types, F (1.96) = 4.04, P < 0.01 (see Table-5). As shown by Table-6 employees in administrative Organisations show higher fascist leadership than employees of financial Organisations (M = 37.02 and 35.26 respectively). Similarly, there is significant job category effect, F (1.96) = 19.65, P < 0.01. The examination of mean scores (see Table-6) reveals that supervisors manifest higher fascist leadership than assistants (M = 38.08 and 34.20, respectively).

TABLE 5: ANOVA PERFORMED ON FASCIST LEADERSHIP STYLE SCORES

Source	df	MS	F
Organisational Type	1	77.44	4.04*
Job Category	1	376.36	19.65*
Type X Category	1	36.00	1.88
Error (Within)	96	9.47	

\* P < 0.01

TABLE 6: MEAN AND SD ON FASCIST LEADERSHIP STYLE SCORES

**************************************							
Groups	Financial		Administrative		All		
	M	SD	M	SD	М	SD	
Supervisor	38.00	3.12	38.16	5.80	38.08	4.66	
Assistant	32.52	2.50	35.88	4.98	34.20	4.28	
All	35.26	3.91	37.02	5.52			

The ANOVA computed on nurturant leadership style scores. The result reveals significant effect for Organisational Types, F (1.96) = 41.60, P < 0.01 (see Table-7). As Table-8 projects, employees of administrative Organisations show higher nurturant leadership than employees of financial Organisations. (M = 36.12 and 31.36 respectively). There is also significant job category effect, F (1.96) = 129.44, P < 0.01 (see Table-7). The examination of mean scores shows that assistants are manifesting higher nurturant leadership style than supervisors. (M = 37.80 and 29.68 respectively). Even there is significant Type X Category effects, F (1.96) = 15.23, P < 0.01. As presented in Figure-3, the gap between the employees of administrative Organisation and employees of financial Organisation with respect to their nurturant leadership scores widen as employees move from assistant to supervisory position.

**TABLE 7: ANOVA PERFORMED ON NURTURANT LEADERSHIP STYLE SCORES** 

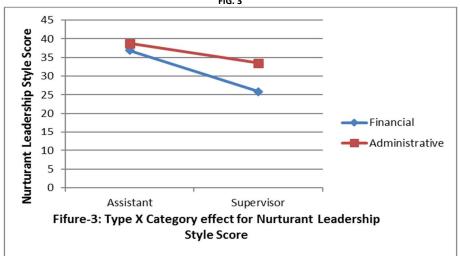
Source	df	MS	F
Organisational Type	1	542.89	41.60*
Job Category	1	1689.21	129.44*
Type X Category	1	198.81	15.23*
Error (Within)	96	13.05	

\* P < 0.01

**TABLE 8: MEAN AND SD ON NURTURANT LEADERSHIP STYLE SCORES** 

Groups	Financial		Administrative		All	
	М	SD	М	SD	М	SD
Supervisor	25.84	2.54	39.52	3.22	29.68	4.81
Assistant	36.88	3.81	38.72	4.24	37.80	4.13
All	31.36	6.39	36.12	4.57		





The ANOVA result of task leadership style score indicates significant effect for Organisational types, F (1.96) = 69.26, P < 0.01 (see Table-9). As shown by Table-10, employees in administrative Organisations show greater task: leadership style than that of employees of financial Organisations (M = 43.24 and 36.28 respectively). Similarly, as shown in Table-9 there is significant job category effects, F (1.96) = 15.96, P < 0.01. It is revealed that supervisors of both financial and administrative Organisations show higher task leadership style than that of assistants (M 41.46 and 38.06 respectively).

**TABLE 9: ANOVA PERFORMED ON TASK LEADERSHIP STYLE SCORES** 

Source	df	MS	F
Organisational Type	1	1225.00	69.29*
Job Category	1	282.24	15.96*
Type X Category	1	27.04	1.53
Error (Within)	96	17.78	

\* P < 0.01

TABLE 10: MEAN AND SD ON TASK LEADERSHIP STYLE SCORES

Groups	Financial		Administrative		All	
	М	SD	М	SD	М	SD
Supervisor	38.48	2.78	44.44	3.43	41.46	4.31
Assistant	34.08	5.58	42.04	4.72	38.06	6.52
All	36.28	4.91	43.24	4.29		

The ANOVA result of bureaucratic leadership style indicating significant effect for Organisational type, F (1.96) = 9.18, P < 0.01 (see Table-11). As shown by Table-12, employees in financial Organisations show higher bureaucratic leadership style than do employees in administrative Organisations (M = 39.96 and 36.45 respectively) Moreover, from Table-11 it is revealed that there is significant effect for job category, F (1.96) = 5.46, P < 0.01. As has been observed from Table-12, assistants are showing higher bureaucratic leadership style then do supervisors (M = 38.81 and 36.90 respectively).

TABLE 11: ANOVA PERFORMED ON BUREAUCRATIC LEADERSHIP STYLE SCORES

Source	df	MS	F
Organisational Type	1	179.56	9.18*
Job Category	1	104.04	5.46*
Type X Category	1	12.96	0.66
Error (Within)	96	19.56	

\* P < 0.01

TABLE 12: MEAN AND SD ON BUREAUCRATIC LEADERSHIP STYLE SCORES

Groups	Financial		ups Financial Administrative		All	
	М	SD	М	SD	М	SD
Supervisor	38.60	4.28	35.20	5.05	36.90	4.98
Assistant	39.92	3.94	37.70	3.84	38.81	4.04
All	39.96	4.12	36.45	4.34		

The ANOVA result of dependency leadership style scores presents significant effect for Organisational type, F (1.96) = 333.21, P < 0.01 (see Table-13). From Table-14 it is clearly visible that employees of administrative Organisations show higher dependency leadership style Behaviour than do employees in financial Organisations (M 41.66 and 31.06 respectively). There is also significant effect for job category F (1.96) = 1.04, P < 0.01. From Table-14 it is also clear that assistants manifest greater dependency leadership than supervisors (M = 37.28 and 35.44, respectively). Even the result shows the significant Type X Category effects, F (1.96) = 29.61, P < 0.01. As depicted in Figure-4 the gap between the employees of administrative Organisation with respect to their dependency leadership style scores widens as employees move from assistant to supervisory position.

TABLE 13: ANOVA PERFORMED ON DEPENDENCY LEADERSHIP STYLE SCORES


Source	<u>df</u>	MS	<u>F</u>
Organisational Type	1	2890.00	333.21*
Job Category	1	84.64	10.04*
Type X Category	1	249.64	29.61*
Error (Within)	96	8.43	

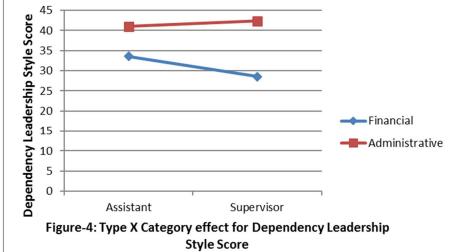
\* P < 0.01

TABLE 14: MEAN AND SD ON DEPENDENCY LEADERSHIP STYLE SCORES

Groups	Financial		ups Financial Administrative		All	
	M	SD	М	SD	М	SD
Supervisor	28.56	2.53	42.32	2.64	35.44	7.35
Assistant	33.56	2.81	41.00	3.47	37.28	4.88
All	31.06	3.65	41.66	3.15		-

FIG. 4





ANOVA computed for personalized leadership style scores. The result reveals significant effect for Organisational type, F (1.96) = 9.19, P < 0.01 (see Table-15). As stated by Table-16 employees of administrative Organisations show greater personalized leadership style scores than employees of financial Organisations (M = 39.58 and 30.62 respectively).

TABLE 15: ANOVA PERFORMED ON PERSONALIZED LEADERSHIP STYLE SCORES

Source	df	MS	F
Organisational Type	1	2007.04	9.19*
Job Category	1	7.84	0.03
Type X Category	1	96.04	0.44
Error (Within)	96	218.29	

\* P < 0.01

TABLE 16: MEAN AND SD ON PERSONALIZED LEADERSHIP STYLE SCORES

Groups	Finar	nancial Administrative All		cial Administrative		ı
	М	SD	М	SD	М	SD
Supervisor	29.92	2.63	40.84	3.68	35.38	6.33
Assistant	31.32	1.87	38.32	3.96	34.82	4.67
All	30.62	2.36	39.58	4.02		

Finally, ANOVA performed on status conscious leadership style scores. The result indicates significant effect for Organisational type, F (1.96) = 86.34, P < 0.01 (see Table-17). From the Table 18 it is observed that employees of administrative Organisation show higher status conscious leadership than employees of administrative Organisations. (M 38.78 and 33.14 respectively). Table-17 also indicates significant effect for job category, F (1.96) = 8.03, P < 0.01. Similarly from Table -18, it is noticed that supervisors reveal as much status conscious leadership style scores as assistants (M = 36.82 and 35.10 respectively). Moreover, the result indicates significant Type X Category effects, F (1.96) = 3.91, P < 0.01 (see Figure- 5). As shown by Figures-5, the gap between the employee of administrative Organisation and employees of financial Organisation with respect to their status conscious leadership style scores widen as employees move from assistant to supervisory positions.

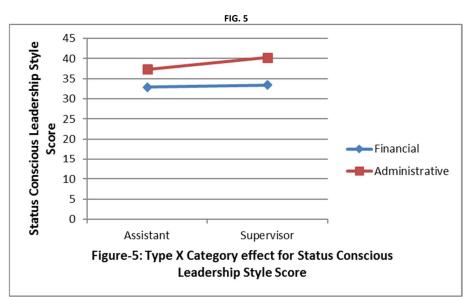
TABLE 17: ANOVA PERFORMED ON STATUS CONSCIOUS LEADERSHIP STYLE SCORES

Source	df	MS	F
Organisational Type	1	795.24	86.34*
Job Category	1	73.96	8.03*
Type X Category	1	36.00	3.91*
Error (Within)	96	9.21	

\* P < 0.01

TABLE 18: MEAN AND SD ON STATUS CONSCIOUS LEADERSHIP STYLE SCORES

Groups	Financial Administrativ		trative	Al	I	
	М	SD	М	SD	М	SD
Supervisor	33.40	3.08	40.24	2.29	36.82	4.36
Assistant	32.88	3.10	37.32	3.40	35.10	3.94
All	33.14	3.10	38.78	3.19		



Taken, together the result shows that employees in administrative Organisation indicate greater leadership style scores than do employees in financial Organisations. This is reflected in the areas of paternalistic, nurturant task, fascist, nurturant, task oriented bureaucratic, dependency, personalized and status conscious leadership styles. With regard to the role of job categories, it is shown that assistant indicate higher scores in the areas of nurturant task, nurturant, task oriented, bureaucratic, and dependency leadership pattern. On the contrary, supervisors reveal higher scores in the areas of fascist and status conscious pattern of leadership.

The basic objective of the study was twofold. First, the purpose was to compare the employees of administrative Organisation with those of employees of financial Organisation. Second, the objectives were also to examine the role of job categories. For such comparison, several dimensions of leadership were considered. The included paternalistic, nurturant task, nurturant, task-oriented, fascist, dependency, bureaucratic, personalized and status conscious styles.

The comparisons indicated a number of interesting features. It was shown that the employees in administrative Organisation indicated higher scores than employees of financial Organisations with respect to each of the dimensions. Furthermore, assistants indicated higher scores with respect to nurturant-task, nurturant, task oriented, bureaucratic, dependency and personalized styles whereas, supervisors reveal higher scores on fascist and status conscious patterns.

As has been pointed out, the employees in administrative Organisation revealed higher scores on each of the dimensions although it is difficult to put forward definitive casual explanations. Some plausible reasons may be pointed out. It seems that the higher scores of employees in the administrative Organisations are the product of the emphasis placed on controls and supervision in administrative Organisation.

In administrative Organisations, there are clear channels of control. The supervisor is expected to direct and control his or her subordinate. In other words, the need for supervision or leadership is more clearly felt in administrative Organisations than in financial Organisations.

It may be noted that the financial Organisation in this study includes banks. In financial Organisation, there are clear-cut guidelines in the form of rules and regulations to control the activities of the employees. A Bank officer or an assistant in the bank looks at the guidelines and does the work. There is relatively less need of human supervision. On the contrary, the activities in the administrative Organisation require human supervision. Many of the rules are to be collected from seniors, many rules are interpreted and decision making are to be properly guided. Because of this difference in the nature of activity in administrative Organisation vis-à-vis banks, the higher scores of employees on administrative Organisation are conceivable.

The result revealed that assistants surpass the supervisors with respect to many leadership dimensions. These include nurturant-task, nurturant, task oriented, bureaucratic, dependency, and personalized leadership styles. It is interesting to know that the assistants revealed higher scores both on the positive and negative aspects of leadership. They report positive aspects such as nurturant, nurturant-task; task oriented, and personalized styles. It is possible that their liberal attitudes

during the early part of their careers help them to make good leaders. On the contrary, the supervisors have higher scores on fascist, and status conscious leadership pattern. Perhaps, supervisors become autocratic and display fascist style. Similarly, they become very much conscious of their position and authority and behave in a status conscious manner.

Both education and experience revealed similar kind of relationship with most of the leadership dimensions. With increasing education and experience, the scores increase. It implies that people tend to use more of their leadership functions with increasing education and experience. When they became more and more educated, they are promoted to supervise more and more. Similarly, with increasing levels of experience, employees are motivated to behave like leaders. This explains positive association between education and each leadership dimensions and between experiences and leadership dimensions. The positive relationship between income and leadership dimensions is reflected in all aspects of leadership.

#### **MAJOR IMPLICATIONS**

The study offers a number of implications. First, it is shown that the supervisors in administrative and financial Organisation exhibit a greater degree of fascist and status conscious leadership. This is not a desirable and fascist style implies rigid authoritarian and anti-democratic management style. Similarly, status conscious pattern reflects an undue emphasis on power and position. Since these are not the desirable goals, supervisors need to be trend to reduce these tendencies. They should be encouraged to develop democratic and liberal attitudes.

There is another implication suggested by the study. Leadership is situation specific. The comparison of leadership in two Organisation type reveals different styles. It implies that different types of Organisations promote varied patterns of leadership. So it is inappropriate to expect similar patterns from different Organisations.

#### **DIRECTIONS FOR FUTURE RESEARCH**

The present study has been directed to investigate an important issue. This issue involves styles of leadership in two different types of Organisations. It is important to recognize that the investigation has employed a Leadership Style Questionnaire, which is relevant in Indian socio-cultural context. In addition, it has included a large number of dimensions. Yet, there are several areas where refinements can be brought in the form of future studies.

The present study has survey only two types of Organisation: administrative and financial. The future research may be extended to include other Organisational types such as industrial, educational and research Organisations. Similarly, the comparison can be undertaken with respect to private and public Organisations. It's likely that such as extended comparison would provide more meaningful information.

### **REFERENCES**

- 1. Agarwal, T. & Krishnan, V.R. (2000); Relationship between leadership styles and value systems; Management and Labour Studies, 25(2), 136-143.
- 2. Bales, R.F. (1958) Task roles and social roles in problem solving groups; E.E. Macoby, T.M.Newcomb and E.L.Hartley (Eds.).
- 3. Bandopadhaya, P.; (1998); Leadership effectiveness in the non-corporate sector; Management and Labour Studies, 23 (3); 400-409.
- Conger, J.A.; Kanungo, R.N. & Associates (1985); Charismatic leadership the elusive factors in organisational effectiveness; Jossey-Bass Publishers, Sanfansico, London.
- 5. Fadia, B.L.and Fadia, K. (1998); Administrative theory and concepts; Sahitya Bhawan Publications.
- 6. Gary, J. (1994); Organisational Behaviour (3<sup>rd</sup> Eds.); *Harper Collins Publisher*.
- 7. Golmen, D. (1998); What makes a leader; Hardvard Business Review, 91-102.
- 8. Harold, K. & Heinz, E. (1996); Essentials of Management (5th Eds.); Published by Mc. Graw-Hill International Editions.
- 9. Luthans, F.(1994) Organisational Behaviour; Mc. Graw-Hill International Editions.
- 10. Mohan, V. (1993) Effect of training in human resource development on leadership styles and effectiveness. *Journal of the Indian Academy of Applied Psychology*, 19 (1-2), 84-89.
- 11. Morrison, Ruby S., Jones, LaDon; Fuller, Bryan (1997); The Relation Between Leadership Style and Empowerment on Job Satisfaction of Nurses. *Journal of Nursing Administration;* May 1997 Volume 27 Issue 5 pp 27-34
- 12. Padder, C.K. (1994) Tips of excellent team work; Indian Journal of Training and Development 24 (2), 154 157.
- 13. Pradhan, R.K.; (1999); Impact of organisational culture on leadership and power in service and industrial organisations; *Indian Journal of Psychological Issue*, 7 (1), 8 13.
- 14. Rai, S. & Sinha, A.K. (2000); Transformational leadership, organisational commitment and facilitating climate. Psychological Studies, 45 (1&2), 33-42.
- 15. Rao, V.S.P. & Narayana, P.S. (1994); Organisational Theory and Behaviour (2nd Eds.); Konark Publishers Pvt. Ltd.
- 16. Rastogi, R. & Verma, N. (1999); Need satisfaction as a function of bureaucracy of organisation; Psycho-Lingua, 29(2), 165-170.
- 17. Reddy, S.; (1994); Leadership perceptions of managers and their workers. Osmania Journal of Psychology, 19, 57-63.
- 18. Robbins, S.P. (1994) Organisational Behaviour; Prentice-Hall of India Pvt. Ltd., New Delhi.
- 19. Sahoo, F.M. (1998); The New Frontiers of Research on Charismatic Leadership; Unpublished article.
- 20. Sankar, A., Ansari, M.A., & Saxena, S.(1999); Ingratiation as related to leadership styles and perceived supervisory control. *Social Science International, 10* (1&2) 3-10.
- 21. Schippers, M.C, Hartog, D.N., Koopman, P.L., & Knippenberg, D. (2008); Human Relations; November 1, 2008 61: 1593-1616
- 22. Srivastava, S.K., & Sharma, R. (1992); Relationship between managerial effectiveness and leadership styles. Social Science International, 10 (1 & 2) 29-36.

# REQUEST FOR FEEDBACK

### **Dear Readers**

At the very outset, International Journal of Research in Commerce & Management (IJRCM) acknowledges & appreciates your efforts in showing interest in our present issue under your kind perusal.

I would like to request you to supply your critical comments and suggestions about the material published in this issue, as well as on the journal as a whole, on our e-mail <a href="mailto:infoijrcm@gmail.com">infoijrcm@gmail.com</a> for further improvements in the interest of research.

If you have any queries, please feel free to contact us on our e-mail infoijrcm@gmail.com.

I am sure that your feedback and deliberations would make future issues better – a result of our joint effort.

Looking forward to an appropriate consideration.

With sincere regards

Thanking you profoundly

**Academically yours** 

Sd/-

**Co-ordinator** 

# **DISCLAIMER**

The information and opinions presented in the Journal reflect the views of the authors and not of the Journal or its Editorial Board or the Publishers/Editors. Publication does not constitute endorsement by the journal. Neither the Journal nor its publishers/Editors/Editorial Board nor anyone else involved in creating, producing or delivering the journal or the materials contained therein, assumes any liability or responsibility for the accuracy, completeness, or usefulness of any information provided in the journal, nor shall they be liable for any direct, indirect, incidental, special, consequential or punitive damages arising out of the use of information/material contained in the journal. The journal, neither its publishers/Editors/ Editorial Board, nor any other party involved in the preparation of material contained in the journal represents or warrants that the information contained herein is in every respect accurate or complete, and they are not responsible for any errors or omissions or for the results obtained from the use of such material. Readers are encouraged to confirm the information contained herein with other sources. The responsibility of the contents and the opinions expressed in this journal are exclusively of the author (s) concerned.

### **ABOUT THE JOURNAL**

In this age of Commerce, Economics, Computer, I.T. & Management and cut throat competition, a group of intellectuals felt the need to have some platform, where young and budding managers and academicians could express their views and discuss the problems among their peers. This journal was conceived with this noble intention in view. This journal has been introduced to give an opportunity for expressing refined and innovative ideas in this field. It is our humble endeavour to provide a springboard to the upcoming specialists and give a chance to know about the latest in the sphere of research and knowledge. We have taken a small step and we hope that with the active cooperation of like-minded scholars, we shall be able to serve the society with our humble efforts.







