INTERNATIONAL JOURNAL OF RESEARCH IN COMMERCE & MANAGEMENT



A Monthly Double-Blind Peer Reviewed (Refereed/Juried) Open Access International e-Journal - Included in the International Serial Directories

Indexed & Listed at:

Ulrich's Periodicals Directory ©, ProQuest, U.S.A., EBSCO Publishing, U.S.A., Cabell's Directories of Publishing Opportunities, U.S.A., Google Scholar,

The American Economic Association's electronic bibliography, EconLit, U.S.A.

Index Copernicus Publishers Panel, Poland with IC Value of 5.09 (2012) & number of libraries all around the world.

Circulated all over the world & Google has verified that scholars of more than 5771 Cities in 192 countries/territories are visiting our journal on regular basis.

CONTENTS

Sr.	TITLE (NAME OF THE AUTHOR (C)	Page
No.	TITLE & NAME OF THE AUTHOR (S)	No.
1.	CHANGES IN EDUCATIONAL POLICIES: AFFECT ON STUDENTS ANJALI TRIVEDI	1
2.	DEMONETIZATION: A GAME CHANGER FROM BLACK ECONOMY TO DIGITAL ECONOMY	5
	POOJA MAKEN & Dr. SHASHI SHEKHAR	
3.	CARROLL'S PYRAMID AND THE IMPLEMENTATION OF CORPORATE SOCIAL RESPONSIBILITY IN "PT	10
	PUPUK KALIMANTAN TIMUR"	
_	ADILLAH LAURA AYU NASTITI, Dr. EKO GANIS SUKOHARSONO & Dr. NURKHOLIS	
4.	IMPACT OF ADOPTING HRIS ON THREE TRIES OF HRM EVIDENCE FROM DEVELOPING ECONOMY Dr. C. M. JAIN & SUBHASH CHANDRA SONI	16
5.	PERCEPTION OF RURAL CUSTOMERS ON THE FACTOR DETERMINANTS OF CRM PRACTICES OF PUBLIC	20
Э.	BANKS: A STUDY WITH REFERENCE TO THENI DISTRICT, TAMILNADU	20
	S. THOWFEEK KHAN & Dr. I. MOHAMED SHAW ALEM	
6.	STUDENT ENGAGEMENT AND EMPOWERMENT THROUGH PEDAGOGICAL APPROACH - A CASE OF	25
	INTEGRATING CURRICULUM WITH COMMUNITY SERVICE	
	SMITA KAVATEKAR & Dr. G. S. VIJAYA	
7.	A STUDY ON CRM ACTIVITIES AND ITS IMPACT ON CUSTOMER SATISFACTION IN BIG BAZAAR,	29
	VIJAYAWADA	
0	Dr. D. PRASANNA KUMAR & KHAJA MOHIDIN SHAIK EFFECTS OF KNOWLEDGE MANAGEMENT FACILITATORS AND MECHANISMS ON ORGANIZATIONAL	37
8.	PERFORMANCE IN THE HOSPITALITY INDUSTRY	3/
	JOSEPH MUSYOKI, THOMAS BOR & Dr. TIRONG ARAP TANUI	
9.	SOCIO-ECONOMIC DEVELOPMENT OF WOMEN'S SELF-HELP GROUPS (SHG) IN RURAL AREA	43
	Dr. R. THIRUMOORTHI & S. SIVAKAMI	
10.	THE EFFECTS OF CORPORATE GOVERNANCE PRACTICES ON FIRM PERFORMANCE: EMPIRICAL	45
	EVIDENCE FROM TURKEY	
	GULHAN SUADIYE	
11.	FDI IMPACT UPON INDIA'S ECONOMIC DEVELOPMENT - WITH SPECIAL REFERENCE TO RETAIL SECTOR Dr. DHIRENDRA OJHA	51
12.	A STUDY ON WASTE MANAGEMENT PRACTICES IN PRIVATE HOSPITALS IN KHAMMAM DISTRICT	53
12.	LAGADAPATI LAKSHMANA PRASAD & P V VIJAY KUMAR REDDY	33
13.	COUNTERFEIT PRODUCTS: A SERIOUS PROBLEM OF RURAL MARKET	58
	Dr. APAR SINGH & RANU KUMAR	
14.	A STUDY ON INDIAN START-UPS AND HR CHALLENGES	63
	V. HEMA ABHINAYA & JIKKU SUSAN KURIAN	
15 .	IMPACT OF GOODS AND SERVICE TAX (GST) ON DIFFERENT SECTORS	66
16.	RISHU KHERA A COMPARATIVE STUDY OF HUMAN RESOURCE DISCLOSURE AND REPORTING PRACTICES OF	68
10.	SELECTED PUBLIC AND PRIVATE SECTOR BANKS IN INDIA	08
	Dr. JAI PRAKASH GARG	
17 .	A STUDY ON THE IMPACT OF CUSTOMER RELATIONSHIP MANAGEMENT IN HEALTH SECTOR: AN	72
	EMPIRICAL APPROACH	
	GARIMA SHAH	
18.	A STUDY ON SUSTAINABILITY OF SHGs THROUGH FINANCIAL INCLUSION IN TELANGANA STATE	76
19.	M. NAGALAKSHMI THE IMPACT OF BRAND PERSONALITY ON CONSUMER BUYING BEHAVIOR	83
13.	UTPAL CHAKRABORTY	o3
20.	COLLEGE STUDENTS' PERCEPTION ON LIFESTYLE PRODUCTS PURCHASED THROUGH E-COMMERCE	88
	PLATFORMS	
	TANISHQ AGARWAL & ADITYA JHA	0.5
	REQUEST FOR FEEDBACK & DISCLAIMER	94

CHIEF PATRON

Prof. (Dr.) K. K. AGGARWAL

Chairman, Malaviya National Institute of Technology, Jaipur
(An institute of National Importance & fully funded by Ministry of Human Resource Development, Government of India)
Chancellor, K. R. Mangalam University, Gurgaon
Chancellor, Lingaya's University, Faridabad

Founder Vice-Chancellor (1998-2008), Guru Gobind Singh Indraprastha University, Delhi Ex. Pro Vice-Chancellor, Guru Jambheshwar University, Hisar

FOUNDER PATRON

Late Sh. RAM BHAJAN AGGARWAL

Former State Minister for Home & Tourism, Government of Haryana Former Vice-President, Dadri Education Society, Charkhi Dadri Former President, Chinar Syntex Ltd. (Textile Mills), Bhiwani

FORMER CO-ORDINATOR

Dr. S. GARG

Faculty, Shree Ram Institute of Business & Management, Urjani

ADVISOR

Prof. S. L. MAHANDRU

Principal (Retd.), Maharaja Agrasen College, Jagadhri

EDITOR

Dr. R. K. SHARMA

Professor & Dean, Bharti Vidyapeeth University Institute of Management & Research, New Delhi

CO-EDITOR.

Dr. BHAVET

Faculty, Shree Ram Institute of Engineering & Technology, Urjani

<u>EDITORIAL ADVISORY BOARD</u>

Dr. CHRISTIAN EHIOBUCHE

Professor of Global Business/Management, Larry L Luing School of Business, Berkeley College, USA

Dr. JOSÉ G. VARGAS-HERNÁNDEZ

Research Professor, University Center for Economic & Managerial Sciences, University of Guadalajara, Guadalajara, Mexico

Dr. M. N. SHARMA

Chairman, M.B.A., Haryana College of Technology & Management, Kaithal

Dr. TEGUH WIDODO

Dean, Faculty of Applied Science, Telkom University, Bandung Technoplex, Jl. Telekomunikasi, Indonesia

Dr. M. S. SENAM RAJU

Professor, School of Management Studies, I.G.N.O.U., New Delhi

Dr. KAUP MOHAMED

Dean & Managing Director, London American City College/ICBEST, United Arab Emirates

Dr. D. S. CHAUBEY

Professor & Dean (Research & Studies), Uttaranchal University, Dehradun

Dr. ANIL K. SAINI

Professor, Guru Gobind Singh Indraprastha University, Delhi

Dr. ARAMIDE OLUFEMI KUNLE

Dean, Department of General Studies, The Polytechnic, Ibadan, Nigeria

Dr. SYED TABASSUM SULTANA

Principal, Matrusri Institute of Post Graduate Studies, Hyderabad

Dr. MIKE AMUHAYA IRAVO

Principal, Jomo Kenyatta University of Agriculture & Tech., Westlands Campus, Nairobi-Kenya

Dr. NEPOMUCENO TIU

Chief Librarian & Professor, Lyceum of the Philippines University, Laguna, Philippines

Dr. BOYINA RUPINI

Director, School of ITS, Indira Gandhi National Open University, New Delhi

Dr. ANA ŠTAMBUK

Head of Department of Statistics, Faculty of Economics, University of Rijeka, Rijeka, Croatia

Dr. FERIT ÖLÇER

Professor & Head of Division of Management & Organization, Department of Business Administration, Faculty of Economics & Business Administration Sciences, Mustafa Kemal University, Turkey

Dr. SANJIV MITTAL

Professor & Dean, University School of Management Studies, GGS Indraprastha University, Delhi

Dr. SHIB SHANKAR ROY

Professor, Department of Marketing, University of Rajshahi, Rajshahi, Bangladesh

Dr. NAWAB ALI KHAN

Professor & Dean, Faculty of Commerce, Aligarh Muslim University, Aligarh, U.P.

Dr. SRINIVAS MADISHETTI

Professor, School of Business, Mzumbe University, Tanzania

Dr. ABHAY BANSAL

Head, Department of Information Technology, Amity School of Engg. & Tech., Amity University, Noida

Dr. KEVIN LOW LOCK TENG

Associate Professor, Deputy Dean, Universiti Tunku Abdul Rahman, Kampar, Perak, Malaysia

Dr. OKAN VELI ŞAFAKLI

Professor & Dean, European University of Lefke, Lefke, Cyprus

Dr. V. SELVAM

Associate Professor, SSL, VIT University, Vellore

Dr. BORIS MILOVIC

Associate Professor, Faculty of Sport, Union Nikola Tesla University, Belgrade, Serbia

Dr. N. SUNDARAM

Associate Professor, VIT University, Vellore

Dr. IQBAL THONSE HAWALDAR

Associate Professor, College of Business Administration, Kingdom University, Bahrain

Dr. MOHENDER KUMAR GUPTA

Associate Professor, Government College, Hodal

Dr. ALEXANDER MOSESOV

Associate Professor, Kazakh-British Technical University (KBTU), Almaty, Kazakhstan

RODRECK CHIRAU

Associate Professor, Botho University, Francistown, Botswana

Dr. PARDEEP AHLAWAT

Associate Professor, Institute of Management Studies & Research, Maharshi Dayanand University, Rohtak

Dr. DEEPANJANA VARSHNEY

Associate Professor, Department of Business Administration, King Abdulaziz University, Saudi Arabia

Dr. BIEMBA MALITI

Associate Professor, School of Business, The Copperbelt University, Main Campus, Zambia

Dr. KIARASH JAHANPOUR

Research Adviser, Farabi Institute of Higher Education, Mehrshahr, Karaj, Alborz Province, Iran

Dr. SAMBHAVNA

Faculty, I.I.T.M., Delhi

YU-BING WANG

Faculty, department of Marketing, Feng Chia University, Taichung, Taiwan

Dr. MELAKE TEWOLDE TECLEGHIORGIS

Faculty, College of Business & Economics, Department of Economics, Asmara, Eritrea

Dr. SHIVAKUMAR DEENE

Faculty, Dept. of Commerce, School of Business Studies, Central University of Karnataka, Gulbarga

Dr. THAMPOE MANAGALESWARAN

Faculty, Vavuniya Campus, University of Jaffna, Sri Lanka

Dr. JASVEEN KAUR

Head of the Department/Chairperson, University Business School, Guru Nanak Dev University, Amritsar **SURAJ GAUDEL**

BBA Program Coordinator, LA GRANDEE International College, Simalchaur - 8, Pokhara, Nepal

Dr. RAJESH MODI

Faculty, Yanbu Industrial College, Kingdom of Saudi Arabia

FORMER TECHNICAL ADVISOR

AMITA

FINANCIAL ADVISORS

DICKEN GOYAL

Advocate & Tax Adviser, Panchkula

NEENA

Investment Consultant, Chambaghat, Solan, Himachal Pradesh

LEGAL ADVISORS

JITENDER S. CHAHAL

Advocate, Punjab & Haryana High Court, Chandigarh U.T.

CHANDER BHUSHAN SHARMA

Advocate & Consultant, District Courts, Yamunanagar at Jagadhri

SUPERINTENDENT

SURENDER KUMAR POONIA

Residential address with Pin Code Mobile Number (s) with country ISD code

F-mail Address

Nationality

Alternate E-mail Address

Landline Number (s) with country ISD code

Is WhatsApp or Viber active on your above noted Mobile Number (Yes/No)

1.

CALL FOR MANUSCRIPTS

We invite unpublished novel, original, empirical and high quality research work pertaining to the recent developments & practices in the areas of Computer Science & Applications; Commerce; Business; Finance; Marketing; Human Resource Management; General Management; Banking; Economics; Tourism Administration & Management; Education; Law; Library & Information Science; Defence & Strategic Studies; Electronic Science; Corporate Governance; Industrial Relations; and emerging paradigms in allied subjects like Accounting; Accounting Information Systems; Accounting Theory & Practice; Auditing; Behavioral Accounting; Behavioral Economics; Corporate Finance; Cost Accounting; Econometrics; Economic Development; Economic History; Financial Institutions & Markets; Financial Services; Fiscal Policy; Government & Non Profit Accounting; Industrial Organization; International Economics & Trade; International Finance; Macro Economics; Micro Economics; Rural Economics; Co-operation; Demography: Development Planning; Development Studies; Applied Economics; Development Economics; Business Economics; Monetary Policy; Public Policy Economics; Real Estate; Regional Economics; Political Science; Continuing Education; Labour Welfare; Philosophy; Psychology; Sociology; Tax Accounting; Advertising & Promotion Management; Management Information Systems (MIS); Business Law; Public Responsibility & Ethics; Communication; Direct Marketing; E-Commerce; Global Business; Health Care Administration; Labour Relations & Human Resource Management; Marketing Research; Marketing Theory & Applications; Non-Profit Organizations; Office Administration/Management; Operations Research/Statistics; Organizational Behavior & Theory; Organizational Development; Production/Operations: International Relations: Human Rights & Duties: Public Administration: Population Studies: Purchasing/Materials Management: Retailing; Sales/Selling; Services; Small Business Entrepreneurship; Strategic Management Policy; Technology/Innovation; Tourism & Hospitality; Transportation Distribution; Algorithms; Artificial Intelligence; Compilers & Translation; Computer Aided Design (CAD); Computer Aided Manufacturing; Computer Graphics; Computer Organization & Architecture; Database Structures & Systems; Discrete Structures; Internet; Management Information Systems; Modeling & Simulation; Neural Systems/Neural Networks; Numerical Analysis/Scientific Computing; Object Oriented Programming; Operating Systems; Programming Languages; Robotics; Symbolic & Formal Logic; Web Design and emerging paradigms in allied subjects.

Anybody can submit the **soft copy** of unpublished novel; original; empirical and high quality **research work/manuscript** anytime in <u>M.S. Word format</u> after preparing the same as per our **GUIDELINES FOR SUBMISSION**; at our email address i.e. infoijrcm@gmail.com or online by clicking the link **online submission** as given on our website (*FOR ONLINE SUBMISSION, CLICK HERE*).

GUIDELINES FOR SUBMISSION OF MANUSCRIPT

doing in the population of	
COVERING LETTER FOR SUBMISSION:	
	DATED:
THE EDITOR	
IJRCM	
Subject: SUBMISSION OF MANUSCRIPT IN THE AREA OF	
(e.g. Finance/Mkt./HRM/General Mgt./Engineering/Economics/Computer/IT	/ Education/Psychology/Law/Math/other, please
specify)	
DEAR SIR/MADAM	
Please find my submission of manuscript titled 'your journals.	
I hereby affirm that the contents of this manuscript are original. Furthermore, it fully or partly, nor it is under review for publication elsewhere.	t has neither been published anywhere in any language
I affirm that all the co-authors of this manuscript have seen the submitted vers their names as co-authors.	sion of the manuscript and have agreed to inclusion of
Also, if my/our manuscript is accepted, I agree to comply with the formalities a discretion to publish our contribution in any of its journals.	as given on the website of the journal. The Journal has
NAME OF CORRESPONDING AUTHOR	:
Designation/Post*	:
Institution/College/University with full address & Pin Code	:

* i.e. Alumnus (Male Alumni), Alumna (Female Alumni), Student, Research Scholar (M. Phil), Research Scholar (Ph. D.), JRF, Research Assistant, Assistant Lecturer, Lecturer, Senior Lecturer, Junior Assistant Professor, Assistant Professor, Senior Assistant Professor, Co-ordinator, Reader, Associate Professor, Professor, Head, Vice-Principal, Dy. Director, Principal, Director, Dean, President, Vice Chancellor, Industry Designation etc. <u>The qualification of author is not acceptable for the purpose</u>.

NOTES:

- a) The whole manuscript has to be in **ONE MS WORD FILE** only, which will start from the covering letter, inside the manuscript. <u>pdf.</u> <u>version</u> is liable to be rejected without any consideration.
- b) The sender is required to mention the following in the SUBJECT COLUMN of the mail:
 - **New Manuscript for Review in the area of** (e.g. Finance/Marketing/HRM/General Mgt./Engineering/Economics/Computer/IT/Education/Psychology/Law/Math/other, please specify)
- c) There is no need to give any text in the body of the mail, except the cases where the author wishes to give any **specific message** w.r.t. to the manuscript.
- d) The total size of the file containing the manuscript is expected to be below 1000 KB.
- e) Only the **Abstract will not be considered for review** and the author is required to submit the **complete manuscript** in the first instance.
- f) The journal gives acknowledgement w.r.t. the receipt of every email within twenty-four hours and in case of non-receipt of acknowledgment from the journal, w.r.t. the submission of the manuscript, within two days of its submission, the corresponding author is required to demand for the same by sending a separate mail to the journal.
- g) The author (s) name or details should not appear anywhere on the body of the manuscript, except on the covering letter and the cover page of the manuscript, in the manner as mentioned in the guidelines.
- MANUSCRIPT TITLE: The title of the paper should be typed in bold letters, centered and fully capitalised.
- 3. AUTHOR NAME (S) & AFFILIATIONS: Author (s) name, designation, affiliation (s), address, mobile/landline number (s), and email/alternate email address should be given underneath the title.
- 4. **ACKNOWLEDGMENTS**: Acknowledgements can be given to reviewers, guides, funding institutions, etc., if any.
- 5. **ABSTRACT:** Abstract should be in **fully Italic printing**, ranging between **150** to **300 words**. The abstract must be informative and elucidating the background, aims, methods, results & conclusion in a **SINGLE PARA**. **Abbreviations must be mentioned in full**.
- 6. **KEYWORDS**: Abstract must be followed by a list of keywords, subject to the maximum of **five**. These should be arranged in alphabetic order separated by commas and full stop at the end. All words of the keywords, including the first one should be in small letters, except special words e.g. name of the Countries, abbreviations etc.
- 7. **JEL CODE**: Provide the appropriate Journal of Economic Literature Classification System code (s). JEL codes are available at www.aea-web.org/econlit/jelCodes.php. However, mentioning of JEL Code is not mandatory.
- 8. MANUSCRIPT: Manuscript must be in <u>BRITISH ENGLISH</u> prepared on a standard A4 size <u>PORTRAIT SETTING PAPER</u>. It should be free from any errors i.e. grammatical, spelling or punctuation. It must be thoroughly edited at your end.
- 9. HEADINGS: All the headings must be bold-faced, aligned left and fully capitalised. Leave a blank line before each heading.
- 10. **SUB-HEADINGS**: All the sub-headings must be bold-faced, aligned left and fully capitalised.
- 11. MAIN TEXT:

THE MAIN TEXT SHOULD FOLLOW THE FOLLOWING SEQUENCE:

INTRODUCTION

REVIEW OF LITERATURE

NEED/IMPORTANCE OF THE STUDY

STATEMENT OF THE PROBLEM

OBJECTIVES

HYPOTHESIS (ES)

RESEARCH METHODOLOGY

RESULTS & DISCUSSION

FINDINGS

RECOMMENDATIONS/SUGGESTIONS

CONCLUSIONS

LIMITATIONS

SCOPE FOR FURTHER RESEARCH

REFERENCES

APPENDIX/ANNEXURE

The manuscript should preferably be in 2000 to 5000 WORDS, But the limits can vary depending on the nature of the manuscript.

- 12. **FIGURES & TABLES**: These should be simple, crystal **CLEAR**, **centered**, **separately numbered** & self-explained, and the **titles must be above the table/figure**. **Sources of data should be mentioned below the table/figure**. *It should be ensured that the tables/figures are referred to from the main text*.
- 13. **EQUATIONS/FORMULAE:** These should be consecutively numbered in parenthesis, left aligned with equation/formulae number placed at the right. The equation editor provided with standard versions of Microsoft Word may be utilised. If any other equation editor is utilised, author must confirm that these equations may be viewed and edited in versions of Microsoft Office that does not have the editor.
- 14. ACRONYMS: These should not be used in the abstract. The use of acronyms is elsewhere is acceptable. Acronyms should be defined on its first use in each section e.g. Reserve Bank of India (RBI). Acronyms should be redefined on first use in subsequent sections.
- 15. **REFERENCES:** The list of all references should be alphabetically arranged. *The author (s) should mention only the actually utilised references in the preparation of manuscript* and they may follow Harvard Style of Referencing. Also check to ensure that everything that you are including in the reference section is duly cited in the paper. The author (s) are supposed to follow the references as per the following:
- All works cited in the text (including sources for tables and figures) should be listed alphabetically.
- Use (ed.) for one editor, and (ed.s) for multiple editors.
- When listing two or more works by one author, use --- (20xx), such as after Kohl (1997), use --- (2001), etc., in chronologically ascending
 order.
- Indicate (opening and closing) page numbers for articles in journals and for chapters in books.
- The title of books and journals should be in italic printing. Double quotation marks are used for titles of journal articles, book chapters, dissertations, reports, working papers, unpublished material, etc.
- For titles in a language other than English, provide an English translation in parenthesis.
- Headers, footers, endnotes and footnotes should not be used in the document. However, you can mention short notes to elucidate some specific point, which may be placed in number orders before the references.

PLEASE USE THE FOLLOWING FOR STYLE AND PUNCTUATION IN REFERENCES:

BOOKS

- Bowersox, Donald J., Closs, David J., (1996), "Logistical Management." Tata McGraw, Hill, New Delhi.
- Hunker, H.L. and A.J. Wright (1963), "Factors of Industrial Location in Ohio" Ohio State University, Nigeria.

CONTRIBUTIONS TO BOOKS

 Sharma T., Kwatra, G. (2008) Effectiveness of Social Advertising: A Study of Selected Campaigns, Corporate Social Responsibility, Edited by David Crowther & Nicholas Capaldi, Ashgate Research Companion to Corporate Social Responsibility, Chapter 15, pp 287-303.

JOURNAL AND OTHER ARTICLES

Schemenner, R.W., Huber, J.C. and Cook, R.L. (1987), "Geographic Differences and the Location of New Manufacturing Facilities," Journal of Urban Economics, Vol. 21, No. 1, pp. 83-104.

CONFERENCE PAPERS

Garg, Sambhav (2011): "Business Ethics" Paper presented at the Annual International Conference for the All India Management Association, New Delhi, India, 19–23

UNPUBLISHED DISSERTATIONS

• Kumar S. (2011): "Customer Value: A Comparative Study of Rural and Urban Customers," Thesis, Kurukshetra University, Kurukshetra.

ONLINE RESOURCES

• Always indicate the date that the source was accessed, as online resources are frequently updated or removed.

WEBSITES

Garg, Bhavet (2011): Towards a New Gas Policy, Political Weekly, Viewed on January 01, 2012 http://epw.in/user/viewabstract.jsp

A STUDY ON CRM ACTIVITIES AND ITS IMPACT ON CUSTOMER SATISFACTION IN BIG BAZAAR, VIJAYAWADA

Dr. D. PRASANNA KUMAR
ASSOCIATE PROFESSOR
DEPARTMENT OF MANAGEMENT
K L UNIVERSITY
VADDESWARAM

KHAJA MOHIDIN SHAIK
MBA STUDENT
DEPARTMENT OF MANAGEMENT
K L UNIVERSITY
VADDESWARAM

ABSTRACT

The Indian retail industry has emerged as one of the most dynamic and fast-paced industries due to the entry of several new players. It accounts for over 10 per cent of the country's Gross Domestic Product (GDP) and around 8 per cent of the employment. India is the world's fifth-largest global destination in the retail space. Customer relationship management is an emerging tool that enables marketers to maintain their presence in the dynamic marketing environment. In the city like Vijayawada, these organized retail store and firms are concentrating and targeting the consumer from the different segments like rural, urban, low, middle and high income segments etc. This research paper gives clear cut information that to evaluate the CRM practices of the Big Bazaar in Vijayawada city. CRM is highly exercised in the industry like hospitality, services industry etc. but it is having equal importance in the retail industry also. The results of this research paper shows that the customers don't take a single second when it comes to change the preference and break the loyalty for an organization, in such a situation it the CRM of the organization which will compel the customers to visit the retail outlet again and again.

KEYWORDS

retail stores, customer relationship management, customer loyalty.

INTRODUCTION

RETAIL SECTOR IN INDIA

ndian retail market is one & the Indian's fastest growing industries is expected to grow from us \$ 350 billion to us \$ 427 billion 2010, retail is India's largest industry accounting for over 10 percent& the country's GDP and around eight percent& employment. Retail in India is at the crossroads. It has paced industries with several players entering the market. Retailing in India is gradually inching its way to becoming the next boom industry. The whole concept of shopping has altered in terms & format and consumer buying behaviour, ushering in a revolution in shopping, modern retail has entered India as seen in sprawling shopping centres, multi-storied malls and huge complexes offer shopping, entertainment and good all under one roof.

In recent times, however more and more by retail outlets are coming up in the Metros and cities and the country. Many business houses now thinking and opening up a retail chain and their own, Spencer and collimated, Vitan industries limited pantaloons, shoppers stop, Reliance malls, to name a few have already in the business with a big bang.

LOYALTY CARDS AND PROGRAMMES

Customer loyalty is mainly evidenced in repeated purchases. Uncles, Dowling and Hammond (2003) differentiate two key loyalty programme types: the *first* aims at increasing sales (and accordingly retailer's profit), and the *second* is used to maintain customer satisfaction through a more peaceful and intimate approach. Modern programmes and their loyalty cards (Pass card) appeared in the 1980-s in Great Britain. Today most retail chains selling fast-5 moving consumer goods (FMCG) offer some sort of loyalty programme, including a corresponding card. Depending on their wishes, organizations choose the methods of rewarding loyal customers. Each loyalty programme needs to be determined by time, and they differ from each other in continuity and linearity of rewards. Continuity means that the customer is rewarded with each purchase, i.e. when they reach a specific threshold. Linearity defines the relationship between the amount of purchases and the amount of rewards. Loyalty programme rewards can be divided into economic and non-economic. Economic rewards are connected to various financial conveniences for the loyal customer (e.g. bonuses, discounts, and free products and cash bonuses). Non-economic rewards are psychological in nature and place the loyal customer above everyone else. Loyal customers enjoy in first-purchase deals at closed events and priority in receiving information on sales promotions, discounts and the like.

IMPORTANCE OF CRM

CRM

A retailer's relationship with their customer is key to repeat store visits, brand loyalty and ultimately sales conversions. Customer Relationship Management (CRM) in retail isn't a new concept, but it's one that could help retailers win the battle for sales in these competitive times. It's no longer enough to have a bricks and mortar store and hope that people will visit and spend their hard earned cash on impulse buys. Customers need to be enticed in to the store, given a reason to visit and a reason to stay and shop. Retailers need to create a welcoming environment as well as an experience for their customers. Having an accurate retail CRM database, focused on the customer, is an integral part of the jigsaw for any retailer. Consumers are savvy, demanding and often in a hurry, so a successful retail CRM system will pay dividends when it comes to building loyal customers. A good retail CRM system can help build loyalty, creating brand ambassadors who will happily spread the word about their positive customer experience. Get it wrong and they'll be even more vocal about a bad customer experience.

ORGANIZATION PROFILE BIG BAZAAR



"Naye India ka Bazaar"

Big Bazaar has clearly emerged as the favourite shopping destination for millions of its consumers, across the country, it's success is a true testament to the emotional bonding it has established with the Indian consumer, on account of its value offerings, aspirational appeal and service levels. Shop till you drop! Big Bazaar has democratized shopping in India and is so much more than a hypermarket. Here, you will find over 170,000 products under one roof that cater to every need of a family, making Big Bazaar India's favourite shopping destination.

At Big Bazaar, you will get the best products at the best prices from apparel to general merchandise like plastics, home furnishings, utensils, crockery, cutlery, sports goods, car accessories, books and music, computer accessories and many, many more. Big Bazaar is the destination where you get products available at prices lower than the MRP, setting a new level of standard in price, convenience and quality. If you are a fashion conscious buyer who wants great clothes at great prices, Big Bazaar is the place to be. Leveraging on the company's inherent strength of fashion, Big Bazaar has created a strong value-for-money proposition for its customers. This highlights the uniqueness of Big Bazaar as compared to traditional hypermarkets, which principally revolve around food, groceries and general merchandise. Boasting of an impressive array of private labels, Big Bazaar is continually striving to provide customers with a complete' look. So be it men's wear, women's wear, kids wear, sportswear or party wear, Big Bazaar fashions has it all!

Ab Ghar Chalaana Kitna Aasaan

Food Bazaar invites you for a shopping experience, unique by its ambience. At Food Bazaar you will find a hitherto unseen blend of a typical Indian Bazaar and International supermarket atmosphere. Flagged off in April' 02, Food Bazaar is a chain of large supermarkets with a difference, where the best of Western and Indian values have been put together to ensure your satisfaction and comfort while shopping. The western values of convenience, cleanliness and hygiene are offered through pre packed commodities and the Indian values of "See-Touch-Feel" are offered through the —bazaar-like|| atmosphere created by displaying staples out in the open, all at very economical and affordable prices without any compromise on quality. The best of everything offered with a seal of freshness and purity will definitely make your final buying decision a lot easier. In the Rs.25000 crore consumer durable industry, which is growing at nearly 6 per cent every year, E-Zone has already emerged as a force to reckon with. This lifestyle retail format offers a never experienced before environment for shopping for the best in national and international consumer electronic and durables brands. It retails products ranging from music systems to laptops, from the latest plasma television sets to DVD players, from washing machines to air-conditioners to name a few. Typically in excess of 12,000 square feet in size, E-Zones are primarily stand-alone concepts, but are also present within the company's Central malls.

PROMOTIONAL SCHEMES FOR LOYALTY CUSTOMERS

PAYBACK LOYALTY PROGRAM

PAYBACK is Europe's leading customer loyalty program, headquartered in Germany, with a total of 25.5 million active cardholders in Germany and Poland. In India, PAYBACK consolidated its position after taking a major stake in I-Mint. Today, with more than 30 partners with 1,500 outlets and 10 million card members, it's the only program which works with market leading pan-India players from the banking, travel, petroleum and online sectors such as ICICI Bank, HPCL, Univercell, BookMyShow and MakeMyTrip.

Now that Future Group has become a part of this bandwagon, customers are bound to earn points at every step – from formats like Big Bazaar, Food Bazaar, Central, HomeTown, Ezone, Brand Factory and Future Bazaar.

These points can then be redeemed for air miles, movie tickets, air tickets and vice versa.

With Future Group and PAYBACK —Shopping is Rewarding||.

T24 PROGRAM



Customers will get shopping benefits for talking and talk-time benefits each time they shop.

We believe that with our partners, Tata Teleservices Limited, we have been able to develop a differentiated offering in the crowded telecom space and also increase the loyalty we enjoy among the millions of customers who patronize our stores. T24 (Talk 24) tariff plans reflect the competitive per-second rates being offered for pre-paid customers on Tata Teleservices Limited's GSM network. In addition, customers will be rewarded with free talk-time for every purchase at Future Group Stores starting at Rs.10 to a maximum of Rs.350. Plans will keep evolving to offer ever-more attractive options to the customer.

BIG BAZAAR PROFIT CLUB CARD



Times are tough and we understand that this is the time when we need to stand by our customers.

Hence, to share the burden of running our customer's household the idea of Big Bazaar PROFIT CLUB was born. Big Bazaar PROFIT CLUB is the most innovative product that the Indian Retail Market has ever witnessed. It offers an unmatched value proposition to its customers. A unique membership program where one can pay Rs. 10, 000 and can shop for Rs. 1000 per month for the next 12 months i.e. Rs12, 000 over a period of 12 months. This card can be used across 215 + Big Bazaars, Food Bazaars and FBB- Fashion at Big Bazaar stores across the country. In case you miss shopping in a particular month, the amount can be carried forward to the next month Members of the Big Bazaar PROFIT CLUB will also receive the benefit of existing offers on their Payback cards and T24 mobile services.

METHODOLOGY

The methods focus on empirical inquiry on the relationship between servant leadership and team commitment, team effectiveness and job satisfaction in a mediating psychological climate so called trust on the supervisor.

OBJECTIVES

- 1. To analyse the impact of e-communication on customer satisfaction and loyalty.
- 2. To analyse the impact of feedback system on customer satisfaction and loyalty.
- 3. To analyse the impact of membership cards and services on customer satisfaction and loyalty.
- 4. To analyse the impact of service quality and its services on customer satisfaction and loyalty.

SCOPE OF THE STUDY

A CRM system is a business tool that allows you to manage all your customers, partners and prospects information all in one place. The Sales Cloud (Salesforce.com's CRM system) is a secure cloud based CRM system that can help every part of your business get a 360 degree view of your customer. For example, it helps:

- 1. Sales teams close deals faster.
- 2. Marketing manage campaigns and track lead generation.
- 3. Service call centers reduce the time to resolve customer complaints.

REVIEW OF LITERATURE

Perkov, D., Primorac, D., Keblar, V. (2015). According to this article, the main working hypothesis of this paper was that loyalty programmes contribute to the increase in customer satisfaction and the profitability of Croatian retailers. Using online service Google Forms and email, qualitative research was conducted summer on the sample of 51 respondents of them belong to any of the loyalty programmes, as many as of them are members of 1 – 2 programmes and 35.30% participate in 3 or more loyalty programmes. This article consists of both secondary and primary sources of information. Secondary sources included domestic and foreign scientific and professional literature, as well as relevant online databases. Primary information sources have been obtained through empirical research of loyalty programmes in Croatian retail companies. Using an online survey, 51 individual consumers were included. Key methods used in the conducted research include logical methods. Particularly the methods of analysis, synthesis, deduction and comparison were applied from this group of methods. Mathematical and statistical methods were also applied in this paper.

SeyedAlirezaMosavi and MahnooshGhaedi (20 April, 2012). This articles studies about the – Customer satisfaction positively influences trust, Complaint handling positively influences trust, shared value positively influences trust, trust positively influences customer loyalty, trust positively influences commitment, trust positively influences repurchase intention. Data were collected through survey using a structured questionnaire administered to the general public. The only condition for the inclusion of respondents was that they must have purchased an apple mobile phone before. The survey was posted on the internet as it is a convenient, fast and cost-effective means of eliciting responses from respondents. A total of 547 responses were collected. Out of these, nine were rejected because of missing data in the questionnaire. Thus, the total usable sample for analysis was 538.

DheerajVerma, Devendra Singh Verma, Volume 2 Issue 4, April 2013. Research Methodology Conducted here is descriptive technique in nature. The Research done on the sampling unit retail outlet is different segment like footwear, clothing and apparels, food, watch, Bags & gifts, lifestyle etc. The technique of sampling used Judgmental sampling and Questionnaire designed with help of secondary data and retailer interview and opinions based on. The primary data collected from retailer (retail outlets) and consumers would be quantified & collecting Questionnaire 45 retail outlets & 45 customers. The Retailer survey would be conducted using Judgmental sampling method 10 question designed. The sampling type for the consumer survey data was collected using a standardized five point Likert type scale.12 question designed.

Dr. A. Kumudha, BarkathUnissa.A Its objectives are -analyse the effectiveness of Customer relationship management and its impact on customer loyalty, evaluate the effectiveness of company policy and its influence on customer care and relationship. The study is confined only to apparel retail stores in top 10 retail malls of Bangalore and the store managers of these stores. The sample size used for this study is 174 store managers. A detail survey was conducted. The research instrument used for the study is questionnaire which was designed for the store managers. These store managers were personally contacted by the researcher and the response was collected.

MayurKumar.A The objective of the study to collect data for this research study, both primary and secondary sources was used. Secondary data collected through the researcher reviewed articles related to research objective that appeared in the scholarly literature, key journals, reports, magazines and proceeding were systematically scanned for articles related to the research topic. Primary data collected through an empirical investigation, online survey was conducted, using a structure questionnaire. In this article it consists of questionnaire two parts. Part-I questionnaire measures the distribution of participants on the bases demographic characteristics and part-II questionnaire measures CRM practices at shopping mall on a five point scale ranging from (i) strongly disagree to (5) —strongly agree|| Sample was collected on the basis of non-probabilistic convenience sampling method. The population in this study comprise of customer who loves shopping malls at Bangalore. It is decided to choose in order to collect the data a through online survey structured questionnaire was farmed Questionnaires were distributed amongst the sample of 150 But received 142 customers respondents of shopping mall in April 2013. The data was collected tying a survey and interpretation through to check the reliability of the data cronbach alpha test was applied in order to find out the most preferable CRM practices shopping malls view point Sample percentage method and one —way ANOVA analysis was applied.

HYPOTHESIS OF THE STUDY

H₁₁: Customers are becoming loyal to the store because of membership cards, e-communication, feedback system(offline) and service quality.

H₁₂: Customer loyalty on the store is depending on demographics of customer.

H₀₁: Customers are not becoming loyal to the store because of membership cards-communication, feedback system(offline) and service quality.

 $H_{02}\mbox{:}$ Customers loyalty on the store is not depending on demographics of customer.

LIMITATIONS OF THE STUDY

- 1. Although it adds to our understanding of customers in Retail industries, research has limitation that may be pursued in future research.
- 2. It is very difficult to fetch sufficient customer information from the store since they maintain privacy and security in providing customer profile.
- 3. Many of the caveats typically associated with this research apply to present study well. With respect to the research setting, it is important to note that most of the data was collected at a single point of the time.
- 4. The limitations of the study are many at this point of time, first & foremost course, is the limited number of subjects, to we have no doubt that the result will improve with a larger number of sample pool.
- 5. The researcher faces some difficulty due to the lack of co-operation from some respondents and the bias of respondents cannot be completely ruled out.
- 6. The time period for the study is also a limited factor and the results of the study may tend to change in future course of time, where the time period changes.
- 7. This study is limited to 150 respondents, a small sample in size which represents the whole universe of users of CRM techniques.
- 8. This study is limited to customers of Big Bazaar, Vijayawada which may fail to give a correct picture of the study.

RESEARCH DESIGN

This study was conducted by data collection. It was made by self-administering structured questionnaires to 150 respondents from all the customers of Big Bazaar located in the city of Vijayawada.

POPULATION OF THE STUDY

Population for this study can be identified as the Customers and visitors of Big Bazaar located in the city of Vijayawada.

SAMPLE DESIGN

A sample design is the framework or road map that serves as the basis of sample selection.

The sample for the study was respondents from the Retail store (Big Bazaar).

SAMPLING FRAME

All the Customers of Big Bazaar are taken as the sample frame for this study.

SAMPLING TECHNIQUE

In this study simple random sampling technique on the basis of geographical location was adopted for data collection. To ensure randomness in the sample 150 unit respondents were chosen as mentioned above.

SAMPLE SIZE

As a result, of data collection out of 150 questionnaires circulated, only 105 fully filled in questionnaires were received.

DATA COLLECTION

The data collection process focused on all the, managers Customers of BigBazar with a structured and self-administered questionnaire. Below sections provide the process of scale adoption.

LIKERT SCALE

The researcher adopted Five point Likert Scale [5] for data collection. Since all the questions were designed in such a way that the responses are according to the perception of the respondent and hence the researcher chose this scale.

SURVEY INSTRUMENT

A structured and self-administered questionnaire is designed for collecting data from the respondents. This questionnaire comprises questions that can be easily answered on the five-point Likert scale and open ended questions. Part-A comprises of demographic related items. Part-B with all the set of questions related to the Awareness, adoption of CRM activities and perception of customers towards the store. Total 25 items were mentioned in the instrument. Whereas, name of the respondent, name of the company, e-mail address and contact number were omitted from analysing the data, as these items were sensitive and the respondents showed unwillingness to fill.

METHODS OF ANALYSIS

The data collected for the study was analysed by Statistical Package for Social Sciences (SPSS 21.0). The first level, both uni-variate and bi-variate descriptive statistical analysis was performed with measures of central tendency and dispersion. Also, trend of the data collected was represented graphically. In the second level, confirmatory data analysis for the formulated hypotheses was performed. For testing hypotheses H_1 , the data collected from the instrument termed as ordinal data. Inferential statistical techniques used for treatment of data are ordinal correlation, Pearson correlation coefficient for correlation Chi-square test and by using a minimum inclusion alpha (α) of 0.05. A correlation test was performed to understand the mutual relation among the variables. The investment alternatives and their factors are tested. As the data falls under ordinal level of measurement, multivariate regression was calculated to find out the correlation among the above said variables.

DATA ANALYSIS

TABLE 1: RELIABILITY STATISTICS

Cronbach's Alpha	Cronbach's Alpha Based on Standardized Items	N of Items	l
.788	.761	17	l

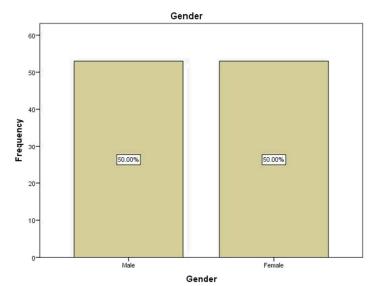
The value of reliability is 0.788 which says the structured questionnaire and responses are reliable for the analysis.

FREQUENCIES AND GRAPHS

TABLE 2: GENDER

		Frequency	Percent	Valid Percent	Cumulative Percent
	Male	53	50.0	50.0	50.0
Valid	Female	53	50.0	50.0	100.0
	Total	106	100.0	100.0	

GRAPH 1 GENDER

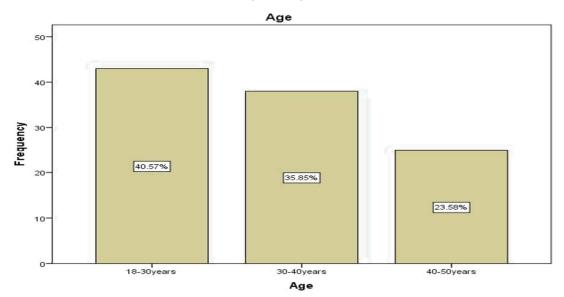


From the above analysis, researcher found that 50% of respondents are Male and 50% of respondents are Female.

TABLE 3: AGE

	Frequency	Percent	Valid Percent	Cumulative Percent
18-30years	43	40.6	40.6	40.6
30-40years	38	35.8	35.8	76.4
Valid				
40-50years	25	23.6	23.6	100.0
Total	106	100.0	100.0	

GRAPH 2: AGE

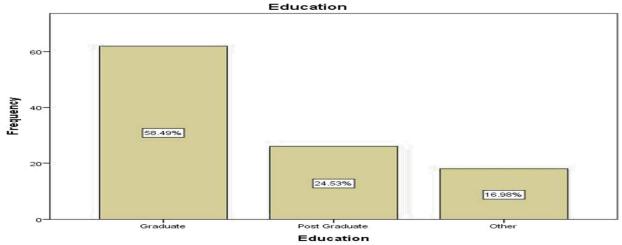


From the above analysis, researcher found that 40.6% of respondents belong to 18-30 years, 35.8% of respondents belong to 30-40 years and 23.6% of respondents belong to 40-50 years.

TABLE 4: EDUCATION

	Frequency	Percent	Valid Percent	Cumulative Percent
Graduate	62	58.5	58.5	58.5
Post Graduate	26	24.5	24.5	83.0
Valid				
Other	18	17.0	17.0	100.0
Total	106	100.0	100.0	

GRAPH 3: EDUCATION



From the above analysis, researcher found that 58.5% of respondents are Graduates, 24.5% of respondents are Post Graduate and 17% of respondents are having other qualification.

TABLE 5: PROFESSION

		Frequency	Percent	Valid Percent	Cumulative Percent
	Govt. Employee	10	9.4	9.4	9.4
	Private Employee	21	19.8	19.8	29.2
Valid	Business	46	43.4	43.4	72.6
	Student	29	27.4	27.4	100.0
	Total	106	100.0	100.0	

GRAPH 4: PROFESSION

Profession 504040201019.81%

Profession

Business

Student

From the above analysis, researcher found that 9.4% of respondents are Govt. Employees, 19.8% of respondents are Private Employee, 43.4% of respondents are Business and 27.4% of respondents are Students.

Private Employee

How often you visit the store? * Profession

TABLE 6: CONTINGENCY TABLE FOR HOW OFTEN CUSTOMER VISIT THE STORE Vs. PROFESSION

			Profession						
		Govt. Employee	Private Employee	Business	Student	Total			
	Daily 0 0		0	10	0	10			
How often you visit the	Weekly	10	5	0	5	20			
store?	Fortnight	0	16	28	24	68			
	Monthly	0	0	8	0	8			
Total		10	21	46	29	106			

TABLE 7: CHI SQUARE TEST FOR ASSOCIATION BETWEEN HOW OFTEN CUSTOMER VISIT THE STORE Vs. PROFESSION

	Value	Df	Asymp. Sig. (2-sided)
Pearson Chi-Square	75.889ª	9	.000
Likelihood Ratio	79.620	9	.000
N of Valid Cases	106		

a. 10 cells (62.5%) have expected count less than 5. The minimum expected count is .75.

Govt. Employee

The above tables represent the contingency tables and chi square tests between how often customer visit the store vs Profession. It shows a positive correlation between the two variables and perfect association between them. The Pearson Chi Square value represents that there is a strong association between the two variables.

How often you visit the store? * Income Level (per annum)

TABLE 8: CONTINGENCY TABLE FOR HOW OFTEN CUSTOMER VISIT THE STORE Vs. INCOME LEVEL (per annum)

	I	Income Level (per annum)					
	0 – 3 Lakhs	3 Lakhs – 5 Lakhs	5 Lakhs – 10 Lakhs	Total			
Daily	0	10	0	10			
Weekly	5	5	10	20			
How often you visit the store?							
Fortnight	39	19	10	68			
Monthly	0	8	0	8			
Total	44	42	20	106			

TABLE 9: CHI SQUARE TEST FOR ASSOCIATION BETWEEN HOW OFTEN CUSTOMER VISIT THE STORE VS INCOME LEVEL (per annum)

	Value	df	Asymp. Sig. (2-sided)
Pearson Chi-Square	47.173a	6	.000
Likelihood Ratio	50.103	6	.000
Linear-by-Linear Association	4.608	1	.032
N of Valid Cases	106		

a. 7 cells (58.3%) have expected count less than 5. The minimum expected count is 1.51.

The above tables represent the contingency tables and chi square tests between how often customer visit the store vs Income Level (per annum). It shows a positive correlation between the two variables and perfect association between them. The pearson chi square value represents that there is a strong association between the two variables

TABLE 10: CORRELATION BETWEEN MEMBERSHIP CARDS AND CUSTOMER SATISFACTION LOYALTY

Correlations

		Membership card issued by Big Bazzar is very useful	Time taken for the issuence of membership is precised or comfortable	Membership cards helps me claimed the offers profitable	My overall satisfaction with the store
Membership card issued by Big Bazzar is very	Pearson Correlation	-1	.266	.175	.788^^
useful	Sig. (2-tailed)		.006	.072	.000
	N	106	106	106	106
Time taken for the issuence of membership is	Pearson Correlation	.266**	1	136	.497^^
precised or comfortable	Sig. (2-tailed)	.006		.166	.000
	N	106	106	106	106
Membership cards helps me claimed the offers	Pearson Correlation	.175	136	.1	.227
profitable	Sig. (2-tailed)	.072	.166		.019
	N	106	106	106	106
My overall satisfaction with the store	Pearson Correlation	.788^^	.497**	.227	-1
	Sig. (2-tailed)	.000	.000	.019	
	N	106	106	106	106

^{**.} Correlation is significant at the 0.01 level (2-tailed).

From the above table, researcher found that, there is a positive correlation between the Membership cards and Customer Satisfaction Loyalty. 0.788 is the correlation coefficient for overall satisfaction with the store and Membership card issued by Big Bazaar is very useful and 0-1.36 is the least correlation between Membership cards help me claimed the offers profitable and Time taken for the issuance of membership is précised or comfortable.

Multi Regression

TABLE 11: R SQUARE MODEL SUMMARY

Model Summary

					Change Statistics				
Model	Ŕ	R Square	Adjusted R Square	Std. Error of the Estimate	R Square Change	F Change	ďf1	df2	Sig. F Change
1	.891ª	.794	.786	1.41434	.794	97.546	- 4	101	.000

a. Predictors: (Constant), servicegulaity, feedbacksystem, ecommunication, membership

From the above table, researcher found that R- Square is 0.794 which indicates they will be change of 79% in dependent variable with 100% change in independent variable.

TABLE 12: F-TEST

ANOVA^a

	Model		Sum of Squares	df	Mean Square	F	Sig.
	1	Regression	780.503	4	195.126	97.546	.000 ^b
١		Residual	202.035	101	2.000		
l		Total	982,538	105			

- a. Dependent Variable: customersatisfaction
- b. Predictors: (Constant), servicequiaity, feedbacksystem, ecommunication, membership

From the above table, researcher found that the F-Test indicates, the overall model is highly significant where the F value is less than 0.005

FINDINGS

On interpreting the results from the obtained data, the researcher found out that there is a need for development of CRM activities in the store.

^{*.} Correlation is significant at the 0.05 level (2-tailed).

- 2. Taking the regression analysis and chi square tests on variables of Membership card issuance (physical evidence) of the store and customer satisfaction loyalty, the researcher got the positive results with a good correlation between the factors affecting both the variables. Hence the researcher accepted the alternate hypothesis
- 3. The same analysis for the variables, e-communication and customer satisfaction loyalty, there is a perfect correlation between the communication practices and the customers attention towards them. Hence there accepted he alternate hypothesis.
- 4. Form the regression analysis of the variables between the feedback system and the customer satisfaction loyalty, the researcher found out that there is in proper correlation between those factors and it is almost 0 correlation among them. Hence that was not good to go and null hypothesis was accepted for that system.
- 5. Finally taking all the three factors into consideration there the researched observed that customers are becoming loyal towards the store because of the first two services and relationship activities but not by the third one, i.e., feedback system.
- 6. As a result, the researcher accepted for the majority vote and concluded the statement of hypothesis with alternate point by rejecting the null hypothesis.

CONCLUSION

The Retail sector of India is now running in dynamic challenges concerning both customer base and performance. Service quality, customer satisfaction, customer retention, customer loyalty and delight are now the measure challenges in griping the Retail sector. Service quality placed a measure role in getting customer satisfaction and creating a brand loyalty in Retail sector. The aim of present study was to measure the expectation and perception and perception level of retail sector in Vijayawada city. The present study reveals that the performance exceeding the expectations and it indicated that the customers are satisfied with the service provided by retail Martin Vijayawada. The Attributes such as Product range, Service for handicap procedure, infrastructure, and the knowledge of staff about product is, & bill payment system exhibits that customer are much more satisfied with these attributed and in the other side the attributes such as comparison the comparison to, & attitude of the employee are satisfactory. The study has revealed certain key areas needs to be improved by Retail Marts in Vijayawada. The retail Marts should ensure that their customer's services experiences are satisfactory. They should consider how to provide added value to the customer experience in order to secure a largest share in this vast emerging Retail sector.

REFERENCES

- 1. Ahmad R, Buttle F (2002). Customer retention management: A reflection of theory and practice.
- 2. Anderson E, Weitz B (1989). Determinants of continuity in conventional industrial channel dyads. Market. Sci. 8(3):10-23.
- 3. Anderson E, Weitz B (1992). The use of pledges to build and sustain commitment in distribution channels, J. Market. Res. 29: 18-34.
- 4. Anderson J, Gerbing D (1988). An updated paradigm for scale development incorporating unidimensionality and its assessment, J. Market. Res. 25(2):186-92
- 5. Anderson JC, Narus JA (1990). A model of distributor firm and manufacturer firm working relationships", J. Market. 54(1):42-58.
- 6. Bagozzi RP, Phillips LW (1982). Representing and testing organizational theories: A holistic construal. Admin. Sci. Quart. 27(3):459–489.
- 7. Baker TL, Simpson PM, Siguaw JA (1999), The impact of suppliers' perceptions of reseller market orientation on key relationship constructs'', J. Acad. Market. Sci. 27(1):50-7.
- 8. Ball D, Coelho PS, Machas A (2004). The role of communication and trust in explaining customer loyalty an extension to the European
- 9. Barber B (1983). The Logic and Limits of Trust, Rutgers University Press, New Brunswick, NJ. Barroso CC, Martin AE (1999). —Nivel de servicio y Retencin ⊙ de Clientes: El Caso de la Banca en Espana, Revista Espanola de Investigacin ⊙ de Marketing ESIC. 3(1):9–33. Barry JM (2004). —Factors driving relationship commitment in B2B services: the role of national culture, value, trust and bonds||, doctoral dissertation, Nova Southeastern University, Davie, FL.
- 10. Barsky J (1994). World Class Customer Satisfaction, Irwin Professional Publishing, Burr Ridge, IL.
- 11. Bennett R (1996). Relationship formation and governance in consumer markets: transactional versus the behaviourist approach", J. Market. Manage. 12(5):417-436.
- 12. Berry LL, Parasuraman A (1991): Improving service quality in America: lessons learned, Acad. Manage. Exec. 8(2):32-52.
- 13. Brashear GT, Boles SJ, Bellenger ND, Brooks MCh (2003). An empirical test of trust-building.
- 14. Customer Satisfaction Index (ECSI) model, Eur. J. Market. 38(9/10):1272-1293.
- 15. Market. Intell. Plan. 20(3):149-161.

REQUEST FOR FEEDBACK

Dear Readers

At the very outset, International Journal of Research in Commerce & Management (IJRCM) acknowledges & appreciates your efforts in showing interest in our present issue under your kind perusal.

I would like to request you to supply your critical comments and suggestions about the material published in this issue, as well as on the journal as a whole, on our e-mail infoijrcm@gmail.com for further improvements in the interest of research.

If you have any queries, please feel free to contact us on our e-mail infoijrcm@gmail.com.

I am sure that your feedback and deliberations would make future issues better – a result of our joint effort.

Looking forward to an appropriate consideration.

With sincere regards

Thanking you profoundly

Academically yours

Sd/-

Co-ordinator

DISCLAIMER

The information and opinions presented in the Journal reflect the views of the authors and not of the Journal or its Editorial Board or the Publishers/Editors. Publication does not constitute endorsement by the journal. Neither the Journal nor its publishers/Editors/Editorial Board nor anyone else involved in creating, producing or delivering the journal or the materials contained therein, assumes any liability or responsibility for the accuracy, completeness, or usefulness of any information provided in the journal, nor shall they be liable for any direct, incidental, special, consequential or punitive damages arising out of the use of information/material contained in the journal. The journal, neither its publishers/Editors/ Editorial Board, nor any other party involved in the preparation of material contained in the journal represents or warrants that the information contained herein is in every respect accurate or complete, and they are not responsible for any errors or omissions or for the results obtained from the use of such material. Readers are encouraged to confirm the information contained herein with other sources. The responsibility of the contents and the opinions expressed in this journal are exclusively of the author (s) concerned.

ABOUT THE JOURNAL

In this age of Commerce, Economics, Computer, I.T. & Management and cut throat competition, a group of intellectuals felt the need to have some platform, where young and budding managers and academicians could express their views and discuss the problems among their peers. This journal was conceived with this noble intention in view. This journal has been introduced to give an opportunity for expressing refined and innovative ideas in this field. It is our humble endeavour to provide a springboard to the upcoming specialists and give a chance to know about the latest in the sphere of research and knowledge. We have taken a small step and we hope that with the active cooperation of like-minded scholars, we shall be able to serve the society with our humble efforts.







