# INTERNATIONAL JOURNAL OF RESEARCH IN COMMERCE, ECONOMICS & MANAGEMENT



A Monthly Double-Blind Peer Reviewed (Refereed/Juried) Open Access International e-Journal - Included in the International Serial Directories

Indexed & Listed at:

Ulrich's Periodicals Directory @, ProQuest, U.S.A., EBSCO Publishing, U.S.A., Cabell's Directories of Publishing Opportunities, U.S.A.

The American Economic Association's electronic bibliography. EconLit. U.S.A.

Index Copernicus Publishers Panel, Poland with IC Value of 5.09 & number of libraries all around the world.

Circulated all over the world & Google has verified that scholars of more than 4064 Cities in 176 countries/territories are visiting our journal on regular basis.

Ground Floor, Building No. 1041-C-1, Devi Bhawan Bazar, JAGADHRI – 135 003, Yamunanagar, Haryana, INDIA

# **CONTENTS**

Sr. No.	TITLE & NAME OF THE AUTHOR (S)	Page No.
1.	PERCEPTIONS OF COMPANY SECRETARIES ON SUITABILITY AND IMPLEMENTATION OF CREDITOR SCHEMES OF ARRANGEMENTS AS A FINANCIAL RESTRUCTURING TOOL: A CASE STUDY OF ZIMBABWE'S LISTED MANUFACTURING COMPANIES DR. B. NGWENYA & S.MABHUNU	1
2.	THE BARBIE v/s BRATZ CASE OF IPR INFRINGEMENT: A MARKETING CASE STUDY SWATI MISHRA & DR. ABHISHEK MISHRA	5
3.	BUYING BEHAVIOR OF COLLEGE GIRLS TOWARDS QUILLING AND TERRACOTTA JEWELLERY WITH REFERENCE TO COIMBATORE CITY  DR. S.RAJU & S.SOUNDHARIYA	7
4.	VIRAL MARKETING IN INDIA: ASPECTS, CASES AND PROSPECTS DR. SUHAS BHASKAR JOSHI	11
5.	IMPACT OF LITERACY ON DEMOGRAPHIC PERFORMANCE AND POVERTY: A COMPARATIVE ANALYSIS OF KERALA AND INDIA IBRAHIM CHOLAKKAL & DR. N.RADHAKRISHNAN	15
6.	ROLE OF WOMEN IN AGRICULTURE SECTOR IN INDIA HARDEEP KAUR	20
7.	AN ANALYTICAL STUDY OF FARMER SUICIDES IN MAHARASHTRA NEHA MATHUR	24
8.	ANALYSIS OF PROFITABILITY IN CENTRAL CO-OPERATIVE BANK: A STUDY ON BDCC BANK LTD., BIJAPUR S S HALEMANI	34
9.	CORPORATE SOCIAL RESPONSIBILITY: ISSUES AND CHALLENGES IN INDIA RUBY	38
10.	A STUDY ON FINANCIAL PERFORMANCE OF MFIS IN BANGLADESH R.RUPA	42
11.	CHANGE IN THE BUYING BEHAVIOUR OF YOUTH: ADVERTISING TO SOCIAL NETWORKING SITES RICHA SETHI & PARUL BHARGAVA	50
12.	A-RE-EXAMINATION OF POLICY OPTIONS FOR SMALL AND MEDIUM ENTERPRISES (SMEs) DEVELOPMENT IN NIGERIA AMINU YUSUF USMAN	53
13.	HEALTH INSURANCE STRUCTURE IN BANGLADESH: A QUALITATIVE ANALYSIS SOEB MD. SHOAYEB NOMAN & MD. RAHAT KHAN	57
14.	IMPACT OF CASH CONVERSION CYCLE ON PROFITABILITY OF LISTED HOTELS AND TRAVELS COMPANIES IN SRI LANKA  JEYAN SUGANYA SEBASTIAN NIMAL & S. ANANDASAYANAN	61
15.	DETERMINANTS OF LOAN REPAYMENT PERFORMANCE: THE CASE STUDY OF HARARI MICROFINANCE INSTITUTIONS  FIRAFIS HAILE	65
16.	ROLE OF IRRIGATION FROM DIVERSION ON RURAL PRO-POOR IN CENTRAL TIGRA GEBREGZIABHER GEBREYOHANNES DESTA	71
17.	THE ROLE OF SWAD IN ELIMINATING THE CONSTRAINTS OF WOMEN ENTREPRENEURS IN PURI DISTRICT, ODISHA NEETA DWIVEDI	77
18.	SOCIO-ECONOMIC FACTORS CAUSED FOR FARMER SUICIDES IN MAHABUBNAGAR DISTRICT: A SURVEY ANALYSIS K. SWAMY NATH	84
19.	INDIA'S TEXTILES EXPORTS DURING POST REFORM PERIOD: AN ANALYSIS BETWEEN MFA AND POST-MFA REGIME WITH SPECIAL REFERENCE TO EURO-AMERICAN MARKET SHAZIA KHAN	90
20.	STATUS AND SCOPE OF BUSINESS ACTIVITIES OF RURAL WOMEN ENTREPRENEURS IN KOLHAPUR DISTRICT  APARNA G. PATIL	96
	REQUEST FOR FEEDBACK & DISCLAIMER	104

## CHIEF PATRON

## PROF. K. K. AGGARWAL

Chairman, Malaviya National Institute of Technology, Jaipur

(An institute of National Importance & fully funded by Ministry of Human Resource Development, Government of India)

Chancellor, K. R. Mangalam University, Gurgaon

Chancellor, Lingaya's University, Faridabad

Founder Vice-Chancellor (1998-2008), Guru Gobind Singh Indraprastha University, Delhi

Ex. Pro Vice-Chancellor, Guru Jambheshwar University, Hisar

## FOUNDER PATRON

## LATE SH. RAM BHAJAN AGGARWAL

Former State Minister for Home & Tourism, Government of Haryana Former Vice-President, Dadri Education Society, Charkhi Dadri Former President, Chinar Syntex Ltd. (Textile Mills), Bhiwani

## CO-ORDINATOR

DR. BHAVET

Faculty, Shree Ram Institute of Business & Management, Urjani

## ADVISORS

## DR. PRIYA RANJAN TRIVEDI

Chancellor, The Global Open University, Nagaland

PROF. M. S. SENAM RAJU

Director A. C. D., School of Management Studies, I.G.N.O.U., New Delhi

PROF. M. N. SHARMA

Chairman, M.B.A., HaryanaCollege of Technology & Management, Kaithal

PROF. S. L. MAHANDRU

Principal (Retd.), MaharajaAgrasenCollege, Jagadhri

## **EDITOR**

PROF. R. K. SHARMA

Professor, Bharti Vidyapeeth University Institute of Management & Research, New Delhi

## CO-EDITOR

DR. SAMBHAV GARG

Faculty, Shree Ram Institute of Business & Management, Urjani

## EDITORIAL ADVISORY BOARD

**DR. RAJESH MODI** 

Faculty, Yanbu Industrial College, Kingdom of Saudi Arabia

**PROF. SIKANDER KUMAR** 

Chairman, Department of Economics, Himachal Pradesh University, Shimla, Himachal Pradesh

**PROF. SANJIV MITTAL** 

UniversitySchool of Management Studies, GuruGobindSinghl. P. University, Delhi

**PROF. RAJENDER GUPTA** 

Convener, Board of Studies in Economics, University of Jammu, Jammu

## **PROF. NAWAB ALI KHAN**

Department of Commerce, Aligarh Muslim University, Aligarh, U.P.

## **PROF. S. P. TIWARI**

Head, Department of Economics & Rural Development, Dr. Ram Manohar Lohia Avadh University, Faizabad

## **DR. ANIL CHANDHOK**

Professor, Faculty of Management, Maharishi Markandeshwar University, Mullana, Ambala, Haryana

## DR. ASHOK KUMAR CHAUHAN

Reader, Department of Economics, KurukshetraUniversity, Kurukshetra

## **DR. SAMBHAVNA**

Faculty, I.I.T.M., Delhi

## DR. MOHENDER KUMAR GUPTA

Associate Professor, P.J.L.N.GovernmentCollege, Faridabad

## DR. VIVEK CHAWLA

Associate Professor, Kurukshetra University, Kurukshetra

## DR. SHIVAKUMAR DEENE

Asst. Professor, Dept. of Commerce, School of Business Studies, Central University of Karnataka, Gulbarga

## ASSOCIATE EDITORS

## **PROF. ABHAY BANSAL**

Head, Department of Information Technology, Amity School of Engineering & Technology, Amity University, Noida

## **PARVEEN KHURANA**

Associate Professor, MukandLalNationalCollege, Yamuna Nagar

## **SHASHI KHURANA**

Associate Professor, S.M.S.KhalsaLubanaGirlsCollege, Barara, Ambala

## **SUNIL KUMAR KARWASRA**

Principal, AakashCollege of Education, ChanderKalan, Tohana, Fatehabad

## DR. VIKAS CHOUDHARY

Asst. Professor, N.I.T. (University), Kurukshetra

## TECHNICAL ADVISOR

## AMITA

Faculty, Government M. S., Mohali

## FINANCIAL ADVISORS

## **DICKIN GOYAL**

Advocate & Tax Adviser, Panchkula

## NEENA

Investment Consultant, Chambaghat, Solan, Himachal Pradesh

## LEGAL ADVISORS

## **JITENDER S. CHAHAL**

Advocate, Punjab & Haryana High Court, Chandigarh U.T.

## **CHANDER BHUSHAN SHARMA**

Advocate & Consultant, District Courts, Yamunanagar at Jagadhri

## <u>SUPERINTENDENT</u>

**SURENDER KUMAR POONIA** 

## CALL FOR MANUSCRIPTS

We invite unpublished novel, original, empirical and high quality research work pertaining to recent developments & practices in the areas of Computer Science & Applications; Commerce; Business; Finance; Marketing; Human Resource Management; General Management; Banking; Economics; Tourism Administration & Management; Education; Law; Library & Information Science; Defence & Strategic Studies; Electronic Science; Corporate Governance; Industrial Relations; and emerging paradigms in allied subjects like Accounting; Accounting Information Systems; Accounting Theory & Practice; Auditing; Behavioral Accounting; Behavioral Economics; Corporate Finance; Cost Accounting; Econometrics; Economic Development; Economic History; Financial Institutions & Markets; Financial Services; Fiscal Policy; Government & Non Profit Accounting; Industrial Organization; International Economics & Trade; International Finance; Macro Economics; Micro Economics; Rural Economics; Co-operation; Demography: Development Planning; Development Studies; Applied Economics; Development Economics; Business Economics; Monetary Policy; Public Policy Economics; Real Estate; Regional Economics; Political Science; Continuing Education; Labour Welfare; Philosophy; Psychology; Sociology; Tax Accounting; Advertising & Promotion Management; Management Information Systems (MIS); Business Law; Public Responsibility & Ethics; Communication; Direct Marketing; E-Commerce; Global Business; Health Care Administration; Labour Relations & Human Resource Management; Marketing Research; Marketing Theory & Applications; Non-Profit Organizations; Office Administration/Management; Operations Research/Statistics; Organizational Behavior & Theory; Organizational Development; Production/Operations; International Relations; Human Rights & Duties; Public Administration; Population Studies; Purchasing/Materials Management; Retailing; Sales/Selling; Services; Small Business Entrepreneurship; Strategic Management Policy; Technology/Innovation; Tourism & Hospitality; Transportation Distribution; Algorithms; Artificial Intelligence; Compilers & Translation; Computer Aided Design (CAD); Computer Aided Manufacturing; Computer Graphics; Computer Organization & Architecture; Database Structures & Systems; Discrete Structures; Internet; Management Information Systems; Modeling & Simulation; Neural Systems/Neural Networks; Numerical Analysis/Scientific Computing; Object Oriented Programming; Operating Systems; Programming Languages; Robotics; Symbolic & Formal Logic; Web Design and emerging paradigms in allied subjects.

Anybody can submit the **soft copy** of unpublished novel; original; empirical and high quality **research work/manuscript anytime** in **M.S. Word format** after preparing the same as per our **GUIDELINES FOR SUBMISSION**; at our email address i.e. infoijrcm@gmail.com or online by clicking the link **online submission** as given on our website (**FOR ONLINE SUBMISSION, CLICK HERE**).

## GUIDELINES FOR SUBMISSION OF MANUSCRIPT

1.	COVERING LETTER FOR SUBMISSION:	DATED
	THE EDITOR	DATED:
	URCM	
	Subject: SUBMISSION OF MANUSCRIPT IN THE AREA OF.	
	(e.g. Finance/Marketing/HRM/General Management/Economics/Psychology/Law/Computer/IT/Engineering/Mathen	natics/other, please specify)
	DEAR SIR/MADAM	
	Please find my submission of manuscript entitled '' for possible pub	lication in your journals.
	I hereby affirm that the contents of this manuscript are original. Furthermore, it has neither been published elsewhere under review for publication elsewhere.	in any language fully or partly, nor is it
	I affirm that all the author (s) have seen and agreed to the submitted version of the manuscript and their inclusion of nar	me (s) as co-author (s).
	Also, if my/our manuscript is accepted, I/We agree to comply with the formalities as given on the website of the contribution in any of your journals.	journal & you are free to publish our

## NAME OF CORRESPONDING AUTHOR:

Designation:

Affiliation with full address, contact numbers  $\&\, Pin\, Code:$ 

Engineering/Mathematics/other, please specify)

Residential address with Pin Code:

Mobile Number (s):

Landline Number (s):

E-mail Address:

Alternate E-mail Address:

## NOTES:

- a) The whole manuscript is required to be in **ONE MS WORD FILE** only (pdf. version is liable to be rejected without any consideration), which will start from the covering letter, inside the manuscript.
- b) The sender is required to mentionthe following in the **SUBJECT COLUMN** of the mail:

  New Manuscript for Review in the area of (Finance/Marketing/HRM/General Management/Economics/Psychology/Law/Computer/IT/
- c) There is no need to give any text in the body of mail, except the cases where the author wishes to give any specific message w.r.t. to the manuscript.
- d) The total size of the file containing the manuscript is required to be below **500 KB**.
- e) Abstract alone will not be considered for review, and the author is required to submit the complete manuscript in the first instance.
- f) The journal gives acknowledgement w.r.t. the receipt of every email and in case of non-receipt of acknowledgment from the journal, w.r.t. the submission of manuscript, within two days of submission, the corresponding author is required to demand for the same by sending separate mail to the journal.
- 2. MANUSCRIPT TITLE: The title of the paper should be in a 12 point Calibri Font. It should be bold typed, centered and fully capitalised.
- 3. **AUTHOR NAME (S) & AFFILIATIONS:** The author (s) **full name, designation, affiliation** (s), **address, mobile/landline numbers,** and **email/alternate email address** should be in italic & 11-point Calibri Font. It must be centered underneath the title.
- 4. ABSTRACT: Abstract should be in fully italicized text, not exceeding 250 words. The abstract must be informative and explain the background, aims, methods, results & conclusion in a single para. Abbreviations must be mentioned in full.

- 5. **KEYWORDS**: Abstract must be followed by a list of keywords, subject to the maximum of five. These should be arranged in alphabetic order separated by commas and full stops at the end.
- 6. MANUSCRIPT: Manuscript must be in <u>BRITISH ENGLISH</u> prepared on a standard A4 size <u>PORTRAIT SETTING PAPER</u>. It must be prepared on a single space and single column with 1" margin set for top, bottom, left and right. It should be typed in 8 point Calibri Font with page numbers at the bottom and centre of every page. It should be free from grammatical, spelling and punctuation errors and must be thoroughly edited.
- 7. **HEADINGS**: All the headings should be in a 10 point Calibri Font. These must be bold-faced, aligned left and fully capitalised. Leave a blank line before each heading.
- 8. **SUB-HEADINGS**: All the sub-headings should be in a 8 point Calibri Font. These must be bold-faced, aligned left and fully capitalised.
- 9. MAIN TEXT: The main text should follow the following sequence:

INTRODUCTION

**REVIEW OF LITERATURE** 

**NEED/IMPORTANCE OF THE STUDY** 

STATEMENT OF THE PROBLEM

**OBJECTIVES** 

**HYPOTHESES** 

RESEARCH METHODOLOGY

**RESULTS & DISCUSSION** 

FINDINGS

RECOMMENDATIONS/SUGGESTIONS

CONCLUSIONS

SCOPE FOR FURTHER RESEARCH

**ACKNOWLEDGMENTS** 

REFERENCES

APPENDIX/ANNEXURE

It should be in a 8 point Calibri Font, single spaced and justified. The manuscript should preferably not exceed 5000 WORDS.

- 10. **FIGURES &TABLES**: These should be simple, crystal clear, centered, separately numbered & self explained, and **titles must be above the table/figure**. **Sources of data should be mentioned below the table/figure**. It should be ensured that the tables/figures are referred to from the main text.
- 11. **EQUATIONS**: These should be consecutively numbered in parentheses, horizontally centered with equation number placed at the right.
- 12. **REFERENCES**: The list of all references should be alphabetically arranged. The author (s) should mention only the actually utilised references in the preparation of manuscript and they are supposed to follow **Harvard Style of Referencing**. The author (s) are supposed to follow the references as per the following:
- All works cited in the text (including sources for tables and figures) should be listed alphabetically.
- Use (ed.) for one editor, and (ed.s) for multiple editors.
- When listing two or more works by one author, use --- (20xx), such as after Kohl (1997), use --- (2001), etc, in chronologically ascending order.
- Indicate (opening and closing) page numbers for articles in journals and for chapters in books.
- The title of books and journals should be in italics. Double quotation marks are used for titles of journal articles, book chapters, dissertations, reports, working
  papers, unpublished material, etc.
- For titles in a language other than English, provide an English translation in parentheses.
- The location of endnotes within the text should be indicated by superscript numbers.

## PLEASE USE THE FOLLOWING FOR STYLE AND PUNCTUATION IN REFERENCES:

## BOOKS

- Bowersox, Donald J., Closs, David J., (1996), "Logistical Management." Tata McGraw, Hill, New Delhi.
- Hunker, H.L. and A.J. Wright (1963), "Factors of Industrial Location in Ohio" Ohio State University, Nigeria.

## CONTRIBUTIONS TO BOOKS

Sharma T., Kwatra, G. (2008) Effectiveness of Social Advertising: A Study of Selected Campaigns, Corporate Social Responsibility, Edited by David Crowther & Nicholas Capaldi, Ashgate Research Companion to Corporate Social Responsibility, Chapter 15, pp 287-303.

## JOURNAL AND OTHER ARTICLES

• Schemenner, R.W., Huber, J.C. and Cook, R.L. (1987), "Geographic Differences and the Location of New Manufacturing Facilities," Journal of Urban Economics, Vol. 21, No. 1, pp. 83-104.

## CONFERENCE PAPERS

• Garg, Sambhav (2011): "Business Ethics" Paper presented at the Annual International Conference for the All India Management Association, New Delhi, India, 19–22 June.

## UNPUBLISHED DISSERTATIONS AND THESES

• Kumar S. (2011): "Customer Value: A Comparative Study of Rural and Urban Customers," Thesis, Kurukshetra University, Kurukshetra.

## **ONLINE RESOURCES**

Always indicate the date that the source was accessed, as online resources are frequently updated or removed.

## WEBSITES

• Garg, Bhavet (2011): Towards a New Natural Gas Policy, Political Weekly, Viewed on January 01, 2012 http://epw.in/user/viewabstract.jsp

# IMPACT OF LITERACY ON DEMOGRAPHIC PERFORMANCE AND POVERTY: A COMPARATIVE ANALYSIS OF KERALA AND INDIA

IBRAHIM CHOLAKKAL

ASST. PROFESSOR

P.G. DEPARTMENT OF ECONOMICS

E.M.E.A COLLEGE OF ARTS & SCIENCE

KONDOTTI

DR. N.RADHAKRISHNAN
ASSOCIATE PROFESSOR (RETD.)& RESEARCH GUIDE
P.G. DEPARTMENT OF ECONOMICS
S.H. COLLEGE
THEVARA

## **ABSTRACT**

Higher literacy, improved demographic indices and minimum poverty are some of the development indicators. The general objective of this paper is to examine the role of literacy on demographic performance and poverty and thereby examine the role of literacy on economic development. The specific objectives are (1). to examine the association of literacy with mortality, fertility, sex ratio and life expectancy in Kerala and India (2). to examine the relationship between Literacy and poverty in Kerala and India. In this paper the researchers associate literacy with demographic indices and poverty rates. For the analysis, the literacy and demographic data for the 60 years (1951-2011), and the poverty rates for 40 years (1971-2011) were used. Hypothesis testing method is used for analysing data. The Pearson's correlation results says that literacy has significant positive correlation with sex ratio (r = 0.701) in Kerala. In India it is less significant negatively correlated, ie., (r = -0.363). The association of literacy rate with Crude Birth Rate is (r = -0.959 & r = -0.979) respectively for Kerala and India. The correlation between literacy and Crude Death Rate (CDR) is(r = -0.963 & r = -0.957) respectively for Kerala and India and Infant Mortality Rate (IMR) have negative significant association with literacy rates (r = -0.987 & r = -0.943) both in Kerala and India. The relation between literacy and average life span of Kerala and India are high positively associated with (r = 0.992 & r = 0.937). The literacy with poverty indices are high negatively associated with (r = -0.985 & r = -0.991) for Kerala and India respectively. All the correlation results, except (the association between literacy and sex ratio of India) are in favourable nature for economic development of both Kerala and India.

#### **KEYWORDS**

Crude birth rate, Crude death rate, Literacy, Poverty, Sex ratio.

## INTRODUCTION

iteracy is one of the prime indicators of the development status of economy. Literacy is not the simple reading of words or set of associated symbols and sounds, but an act of critical understanding of the situation in the world. Literacy leads to education and results in empowerment with the acquisition of the essential knowledge and skills. And use of these skills towards his own and his community leads to individual and community's development.

Hike in literacy rate enhances the demographic profile of the country. Better demographic profile further leads to improve country's human capital. Literacy also provides better employment opportunities and provides higher socio-economic status. Thus the improved literacy rate with favourable demographic indices is the necessary condition for economic development. Low poverty level is also considered as a development indicator. Literacy has a significant role in reducing poverty. One of the preconditions of employment is literacy. Therefore, literate people may engage in productive employment and earn money income to livelihood which further flourishes production and consumption level of the country and it will lead to economic development.

This paper presents an overview of the impact of literacy on the changes of some demographic indices and poverty rates of both Kerala and India.

## **REVIEW OF LITERATURE**

Literacy rate plays a key role in economic growth of a country. Japan can be an example whereas economy has developed by excelling in human resources despite the deficiency of natural resources (Vaman.S Desai 2000). India is blessed with both human resource and natural resources. The effective utilization of the human resources becomes very crucial for the country's economic progress and thus literacy plays the key role in moulding suitable human resources for economic growth of India

Grossman (1972) assumes that individuals with more education are efficient producers of good health. Education increases the ability to understand the importance of avoiding unhealthy behaviour, the ability to communicate with health practitioners and understand instructions, and the ability to take advantage of the services available in the medical institutions.

Jaleel.P.M (1982), Identified that the incidence of child mortality is higher among illiterate class and lower among literate class.

Sharma and Retherford (1987), found that female literacy has an indirect effect on fertility through the age at marriage (literate women tend to marry later) Mother's schooling emerges to be the prime determinant in the household production of health (Rosenzwing and Schultz 1982, Behrman and Wolfe 1987). Bryant Robey (ed). (1990) used a multiple regression analysis to demonstrate the relation between female literacy and fertility and found that an increase of 10 percentage points in the female literacy rate would result in a fertility reduction of almost one-half child per woman.

Sharma and Retherford (1990) found that in the States where female literacy rates are high, fertility ratio typically are low. In those States where have low fertility rates, child mortality rates also are low.

Parent's education has dominant role in providing better health to their children. Among parents, mother's education has significant role on health of their children. Sandiford.P.et.al. (1995) observed in their study that, Child health has been widely found to be positively associated with mother's education level. The role of education particularly female education seems to have most powerful influence on demographic variables because educated women marry later which tends to have fewer children and are more likely to use effective methods of contraception and have greater means to for their economic livelihood, thereby slowing population growth (Zabeena Hameed -2007).

Monu Kumar (2013), in his study used the Speareman's correlation to test the association between female literacy and child sex ratio, found that child sex ratio and female literacy have moved opposite direction in Hariyana. The rank correlation value was -0.46.

## **OBJECTIVES OF THE STUDY**

The general objective of this paper is to examine the role of literacy on demographic performance and poverty and thereby examine the role of literacy on economic development. The specific objectives are:

- 1. To examine the association of literacy with mortality, fertility, sex ratio and life expectancy in Kerala and India
- 2. To examine the relationship between Literacy and poverty in Kerala and India

#### **HYPOTHESES**

- 1. No association between literacy and demographic indices
- 2. No association between literacy and poverty

## **METHODOLOGY**

This study relies on empirical data of literacy, demographic profile and poverty from 1951 to 2011. To analyze the trend in literacy and demographic changes, the researchers relied on scatter plots. The hypotheses testing method is adopted to interpret the empirical results. The research hypotheses are stated and tested the association between variables with correlation measures, scatter diagrams, multiple bar diagrams and frequency tables. Literacy, demographic and poverty indices are constructed with the formula  $\frac{Xi-Min(Xi)}{Max(Xi)-Min(Xi)}$ 

## LITERACY OF KERALA: AN OVERVIEW

Kerala had got the fame of 100% literacy in 1991. Now, Kerala State is on the way of declaration of 100 per cent primary education. An analysis of literacy data reveals the fact that after a gap of 60 years, the literacy rate of the State has nearly been doubled in 2011 from 47.18% in 1951 to 93.91% in 2011 Census. The literacy rate of males has increased from 58.35% in 1951 to 96.02% in 2011 while that of females rose from 36.43% to 91.98%. The national figures (Persons 74.04%, Males 82.14%, and Females 65.46%) are far behind Kerala. A district wise comparison of literacy rate tells that Pathanamthitta district ranks first in literacy in 2011 Census with 96.93% and the lowest position goes to Palakkad district with 88.49%. In all districts, the literacy rate is above 88%. In eleven districts, the literacy rate is above 90%. The three districts with literacy rate above 96% are pathanamthitta (96.93%), Kottayam (96.40%) and Alapuzha (96.26%). The three districts with lower rates of literacy are Kasaragod (89.85%), Wayanad (89.33%) and Palakkad (88.49%).

The district wise classification of male and female literacy rate as per 2011 Census tells that, Alapuzha district register the highest male literacy with 97.90% and Palakkad district have the lower male literacy with 92.27%. Alapuzha, Pathanamthitta and Kozhikkode districts are the three districts with higher male literacy rate and Kasaragod, Wayanad and Palakkad districts have lower male literacy rate in a descending order.

The highest rate of female literacy is very important as far as a State in concerned as it measures the social upliftment of the female section of the society. The female literacy is considered as a social status indicator and progress. Better female literacy is a precondition for better demographic indicators. There is a remarkable improvement in the female literacy rate during 1981-2011 in the state. In 1981, the female literacy rate was 73.36% which has jumped to 91.98% in 2011. A district wise comparison reveals that Pathanamthitta (96.26%), Kottayam (95.67%) and Alapuzha (94.80%) are top in the list of female literacy rate. In 10 districts, the female literacy rate is above 90%.

#### **DEMOGRAPHIC DEVELOPMENT OF KERALA: AN OVERVIEW**

During the first decade of the twentieth century, Kerala's population growth rate was 12% compared to 6% for India. A steady increase in growth rate has been observed from 1951 onwards and reaching the highest figure of 26.29% in 1971. The 1981 census showed a declining population growth rate and the population growth rate of Kerala for 2001 to 2011 is 4.86 which is less than the growth rate of 1991-2001. The growth of population during 2001-2011 has declined in all the districts of the State as compared to the growth rate in 1991-2001. Malappuram district has the highest growth rate during 2001-2011 with 13.39%.

As far as the age-sex structure of population of Kerala is considered, the sex ratio of Kerala is 1084 while the child sex ratio is 939 in 2011. The fertility status of Kerala shows that the Crude Birth Rate is 16.75, the general Fertility Rate is 59.94, while death rate is considered in 2011, Kerala has the lowest infant mortality rate of 7.53/1000 as compared to 44/1000 for all India. Kerala state has a very unique position in sex ratio. Despite it has a continuous increase from 1004 in 1901 Census, had shown a declining trend only in 1961 and 1971 censuses. As per 2001 Census, the State of Kerala has registered a sex ratio above the equality ratio with 1058 females per 1000 males. In 2011 Census also, the sex ratio of the state registered an increase of 26 points and thus achieved a sex of 1084 females per 1000 males.

## **POVERTY IN KERALA: AN OVERVIEW**

The absolute poor are those who are unable to achieve basic facilities like food, safe drinking water and shelter, access to information, education, health care, social status, political power or even the opportunity to develop meaningful connections with other people in the society. Kerala's absolute poverty (urban + rural) has steeply declined from 61.4 percent to 12 percent in a period of 40 years from 1971 to 2011. A large number of factors can be identified behind this achievement. The successfully implemented agrarian reforms, the minimum wages act for several categories of labourers, the housing programme for the weaker sections of the society, the old-age pension for agricultural labourers, Pension scheme for handicapped, Kudumbashree Mission Programmes, Linkage Banking Programmes, Micro enterprises and Ashraya project etc are some of the projects supplemented for the poverty eradication of Kerala State.

## **ANALYSES AND RESULTS**

The trend of literacy and demographic development of Kerala and India can be seen from the table.1.

TABLE 1: LITERACY AND DE	MOGRAPHIC PROFILE OF	KEBALA AND INDIA (	1051_2011\
IADLE I. LIILIACI AND DE	IVIOUNALIIC LIKOLIEE OLI	KLIKALA AIYD IIYDIA (	TOOT-FOIL

year	Literacy rate		Sex Ratio		CBR		CDR		IMR		Lifespan	
	KERALA	INDIA	KERALA	INDIA	KERALA	INDIA	KERALA	INDIA	KERALA	INDIA	KERALA	INDIA
1951	47.18	16.7	1028	946	39.8	39.9	18	27.4	153	192	39.9	32.1
1961	55.08	24	1022	941	38.9	41.7	16.1	22.8	120	146	49	41.25
1971	69.75	29.3	1016	930	37	41.2	11	19	66	129	59.3	45.55
1981	78.85	36	1032	939	26	37.1	6.9	14.8	27	96	67	54.4
1991	89.81	52.1	1036	927	19.8	30.5	5.8	10.2	17	91	71.4	58.35
2001	90.86	64.5	1058	933	18.13	25.4	5.7	8.4	5.43	66	73.4	62.7
2011	93.91	74.04	1084	940	16.75	21.8	7.32	7.1	7.53	44	74	63

Sources:

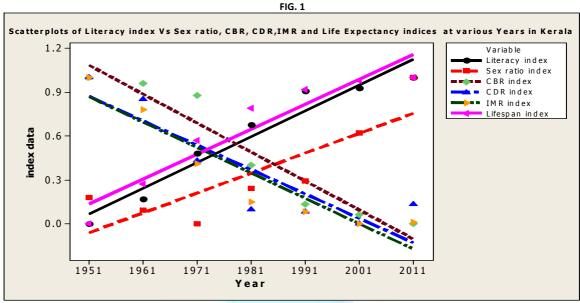
1. Census of India 2011: Provisional Population Totals –Kerala Series.

2. Annual Vital Statistics Report of Kerala 2011.

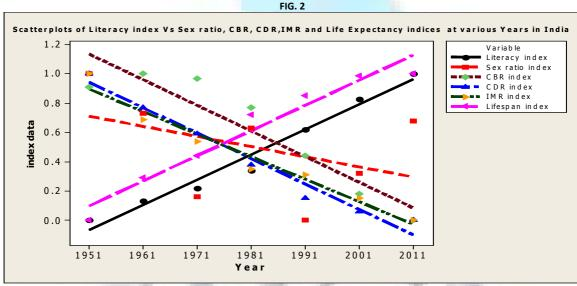
3. Kerala Economy Four Decades of Development of P.P.Pillai, published by Institute of planning and applied economic research, Jhon Mathai Foundation. The literacy rate of both Kerala and India is in an increasing trend from 1951. Kerala had achieved a near 50% literacy at the time of independence. This early achievements in literacy is due to the non-formal education in the form of 'kudipallikudams' existed in all the three regions- Travancore, Cochin and Malabar of Kerala. The Christian Missionaries, Princely States, community Leaders, Reforms movements and foreign remittances also have significant role in the better status of literacy of Kerala. In 1951, the literacy rate of Kerala was 47.18 while it was only 16.7 for all India. From 1951, the annual average growth of literacy of Kerala is 7.79 per cent, but it is 9.55 per cent for all India. The sex ratio of Kerala was more than 1000 in all the census year from 1951, but it was

concentrated around 940 during the same period in India. The Crude Birth Rate (CBR), Crude Death Rate (CDR), and Infant Mortality Rates (IMR) of both Kerala and India are in a declining trend. The Life Expectancy at Birth of both Kerala and India are in an upward trend.

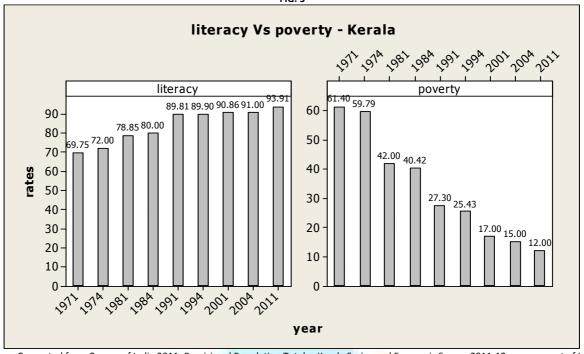
The Scatter Plots of literacy index with demographic indices will be helpful in analysing the role literacy in improved demographic indices.



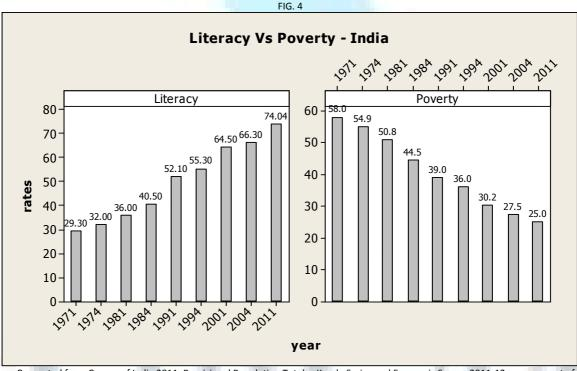
The scatter plots of literacy index versus demographic indices of Kerala reveals that literacy make positive impacts on lifespan and sex ratio. It is a favourable effect of literacy. The literacy index versus CBR, CDR and IMR shows a negative relation, but their effects are also make positive impact on the society. The scatter plots of literacy versus demographic indices of India show that literacy is positively related only with lifespan. The negative relation between literacy and sex ratio is not favourable. All other demographic indicators have negatively related with literacy is favourable effect of literacy.



The association between literacy and poverty rates of both \Kerala and India is examined by considering the poverty rates from 1971 to 2011.



Source: Computed from Census of India 2011: Provisional Population Totals – Kerala Series and Economic Survey 2011-12, government of India.



Source: Computed from Census of India 2011: Provisional Population Totals – Kerala Series and Economic Survey 2011-12, government of India The total poverty ratio (both urban and rural) with literacy rate of Kerala, (Fig.3) is exhibiting an upward ward trend of literacy and a down ward trend of poverty. In 1951, the literacy rate of Kerala was 47.18% which has improved to 93.91% in 2011. The poverty ratio in 1971 was 61.4% and it had come down to 12% in 2011.

The literacy rate of India, (Fig.4) also is exhibiting an upward trend. In 1951, the literacy rate was 16.7% which has improved to 74.04% in 2011. The poverty ratio has a downward trend. In 1971, the poverty of India was 58% and it had come down to 25% in 2011.

The magnitude of the relation among literacy, demographic indicators and poverty of Kerala and India can be seen from the following correlation table CORRELATION VALUES OF LITERACY WITH DEMOGRAPHIC INDICATORS AND POVERTY

KERALA								
	Sex ratio	CBR	CDR	IMR	Lifespan	Poverty		
Literacy	0.701	-0.959	-0.963	-0.987	0.992	-0.985		
INDIA								
	Sex ratio	CBR	CDR	IMR	Lifespan	Poverty		
Literacy	-0.363	-0.979	-0.957	-0.943	0.937	-0.991		

The correlation results show that there is association between literacy with demographic and poverty indices both in Kerala and India. Therefore reject the research hypotheses and accept the alternative hypotheses.

#### CONCLUSION

Literacy, demographic indicators and poverty are the three development indicators among other indices. This study examines the association of literacy with demographic indices and poverty ratios. Literacy has a significant positive relation with sex ratio in Kerala, but poor negative correlation in India. Literacy has a significant negative correlation with Crude Birth Rate (CBR), Crude death Rate (CDR) and Infant Mortality Rate (IMR) both in Kerala and India. Literacy has a significant positive association with Life Expectancy both in Kerala and India. And finally, the correlation results show a significant negative association between literacy and poverty. All the test results, except (the association between literacy and sex ratio of India) are favourable nature of economic development of both Kerala and India.

#### **RECOMENDATION**

The study results show that both vital rates and poverty rates are improved with level of literacy. Therefore it is highly recommend that the central and state governments has to give maximum thrust for an extensive educational development for better social and economic development of the nation.

#### REFERENCES

- 1. Behrman, Jere R. and B.L. Wolfe (1987), "How does Mother's Schooling Affectthe Family's Health, Nutrition, Medical Care Usage and Household?, Journal of Econometrics, 36.
- 2. Brtant Robey (ed) 1990, Asia-Pacific Population and Policy Reports: "How female literacy affects fertility: The case of India" December 1990 No.15 Population Institute, East-West Centre Honolulu Hawan.
- 3. Census of India 2011: Provisional Population Totals Kerala Series.
- 4. Economic Review 2012, State Planning Board, Thiruvananthapuram, Kerala, India, March 2013.
- 5. Economic Survey 2011-12, government of India, Oxford University Press, March 2012, New Delhi
- 6. Jaleel.P.M.(1982), "Education and Economic Growth in Malappuram" PhD Thesis submitted to University of Calicut-1982.
- 7. Kerala Economy Four Decades of Development of P.P.Pillai, published by Institute of planning and applied economic research, Jhon Mathai Foundation.
- 8. Michael Grossman, "On the Concept of Health Capital and the Demand for Health" Journal of Political Economy 80 (2), March/April 1972, 223-255.
- 9. Monu Kumar (2013) "Correlation between female literacy and child sex ratio in Hariyan (2011): A Geographical Analysis, IJARMSS Vol.2//No.10.October 2013
- 10. Rosenzweig, M.R. and T.P. Schultz (1982), "The Behavior of Mothers as Inputs to Child Health: The Determinants of Birth Weight, Gestation, and Rate of Fetal Growth", in V.R. Fuchs (ed.), Economic Aspects of Health, University of Chicago Press for the National Bureau of Economic Research, pp. 53-92.
- 11. Sandiford.P.et.al. "The impact of women's literacy on child health and its implication with access to health services", Population Studies 49:1 (March 1995): 5-17
- 12. Sharma, O.P and Robert. D. Retherford (1987), Recent Literacy Trends in India, Occasional paper No.1 of 1987, Office of the Registrar General and Census Commissioner, India.
- 13. Sharma. O.P, and Robert.D.Retherford (1990) "Effects of Female Literacy on Fertility in India", Occasional paper No.1 of 1990; Office of the Registrar General and Census Commissioner, India.
- 14. Vaman's Desai (2012), Importance of Literacy in India's Economic Growth, Int. J. Eco. Res., 2012, v3i2, 112-124
- 15. Zabeena Hameed.P (2007), "Female education and Demographic Transition in Kerala with special reference to Malappuram District", PhD Thesis submitted to University of Calicut 2007.



## REQUEST FOR FEEDBACK

## **Dear Readers**

At the very outset, International Journal of Research in Commerce, Economics & Management (IJRCM) acknowledges & appreciates your efforts in showing interest in our present issue under your kind perusal.

I would like to request you to supply your critical comments and suggestions about the material published in this issue as well as on the journal as a whole, on our E-mailinfoijrcm@gmail.com for further improvements in the interest of research.

If youhave any queries please feel free to contact us on our E-mail infoijrcm@gmail.com.

I am sure that your feedback and deliberations would make future issues better – a result of our joint effort.

Looking forward an appropriate consideration.

With sincere regards

Thanking you profoundly

Academically yours

Sd/-

Co-ordinator

# **DISCLAIMER**

The information and opinions presented in the Journal reflect the views of the authors and not of the Journal or its Editorial Board or the Publishers/Editors. Publication does not constitute endorsement by the journal. Neither the Journal nor its publishers/Editors/Editorial Board nor anyone else involved in creating, producing or delivering the journal or the materials contained therein, assumes any liability or responsibility for the accuracy, completeness, or usefulness of any information provided in the journal, nor shall they be liable for any direct, indirect, incidental, special, consequential or punitive damages arising out of the use of information/material contained in the journal. The journal, nor its publishers/Editors/Editorial Board, nor any other party involved in the preparation of material contained in the journal represents or warrants that the information contained herein is in every respect accurate or complete, and they are not responsible for any errors or omissions or for the results obtained from the use of such material. Readers are encouraged to confirm the information contained herein with other sources. The responsibility of the contents and the opinions expressed in this journal is exclusively of the author (s) concerned.

## **ABOUT THE JOURNAL**

In this age of Commerce, Economics, Computer, I.T. & Management and cut throat competition, a group of intellectuals felt the need to have some platform, where young and budding managers and academicians could express their views and discuss the problems among their peers. This journal was conceived with this noble intention in view. This journal has been introduced to give an opportunity for expressing refined and innovative ideas in this field. It is our humble endeavour to provide a springboard to the upcoming specialists and give a chance to know about the latest in the sphere of research and knowledge. We have taken a small step and we hope that with the active cooperation of like-minded scholars, we shall be able to serve the society with our humble efforts.







